# Eastern Kentucky University Encompass

### The Athlete

Kentucky High School Athletic Association

8-1-1974

# The Kentucky High School Athlete, August 1974

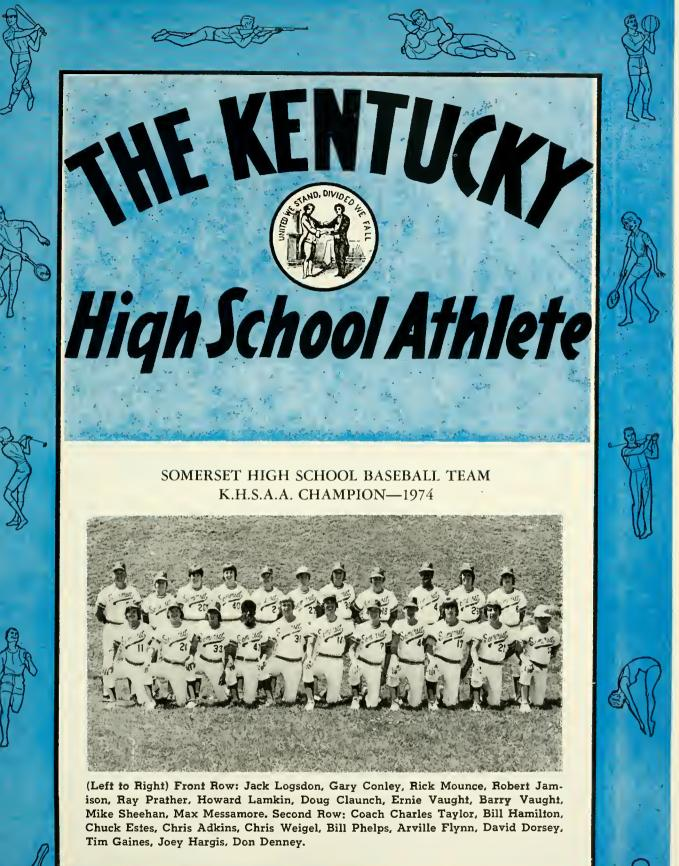
Kentucky High School Athletic Association

Follow this and additional works at: http://encompass.eku.edu/athlete

### **Recommended** Citation

Kentucky High School Athletic Association, "The Kentucky High School Athlete, August 1974" (1974). *The Athlete*. Book 194. http://encompass.eku.edu/athlete/194

This Article is brought to you for free and open access by the Kentucky High School Athletic Association at Encompass. It has been accepted for inclusion in The Athlete by an authorized administrator of Encompass. For more information, please contact Linda.Sizemore@eku.edu.




Official Organ of the KENTUCKY HIGH SCHOOL ATHLETIC ASSOCIATION

AUGUST 1974

#### KENTUCKY HIGH SCHOOL TRACK MEET—CLASS AAA GIRLS

Louisville, Kentucky, May 24-25, 1974 Ballard High School Track Team-K.H.S.A.A. Champion 1974



(Left to Right) Front Row: C. Handley, C. Schafer, S. Sligar, J. Buhrow, K. Schofer, D. Niles. Second Row: B. J. Handley, G. Gibson, G. Goddin, C. Tyler, D. Sirrine, J. Belknap, T. Au, M. Dunbar, Third Row: T. Howard, M. J. Ross, D. Zimmerman, B. Stewart, J. Watkins, P. Sublett, C. Wheeler. Fourth Row: M. L. Wolf, R. Riggs, M. Dorval, M. De-Reamer, B. Leachman, D. Miller, T. Gohman. Fifth Row: J. Sandefur, M. Huber, N. Ryan, M. Seldon.

#### 50 Yard Hurdles-

- 1. Newton, Moore

- Newton, More
   Au, Ballard
   Buhrow, Ballard
   Kreutzer, Fairdale
   Mulkins, Butler
- Time-7.2

#### 80 Yard Hurdles-

- 1. Fox, Pleasure Ridge Park
- Doll, Jeffersontown Swan, Thomas Jefferson
- 3.
- Schafer, Ballard Wolfe, Western
- 5
  - Time-11.2

#### 100 Yard Dash-

- 1 Stewart, Manual
- Williams, Central
   Bradley, Eastern
- Fox, Pleasure Ridge Park 4. 4. Trotter, Thomas Jefferson
- Time-11.6

#### 220 Yard Dash-

- Stewart, Manual
- 2
- 3.
- Newton, Moore Pierce, Stuart Martin, Thomas Jefferson 5. Herndon, Pleasure Ridge Park
- Time-25.7

#### 440 Yard Dash-

- Wright, Assumption
   Ware, Waggener
   Sublett, Ballard
   Rushing, Valley
   Smith, Butler

#### Time-60.9

#### 880 Yard Run-

- Sligar, Ballard
   Schafer, Ballard
   Jaggers, Butler
   Jones, Pleasure Ridge Park
   Dunaway, Pleasure Ridge Park Time-2:18.3 Sligar set a new state record with her time of 2:18.3.

#### Mile Run-

- 1. Sligar, Ballard
  - $\overline{2}$
  - 3.
  - Jaggers, Butler Sanders, Moore Jones, Pleasure Ridge Park
  - 4. Jones, Pleasure 5. Dethereg, Flaget Time-5:18.3

Sligar set a new state record in this new event with her time of 5:18.3,

#### 440 Yard Relay-

- 1. Central
- 2. Ballard
- Thomas Jefferson
   Pleasure Ridge Park
- 5. Assumption
  - Time-50.3

Time-1:47.2

Time-1:52.2

#### 880 Yard Relay-

- 1. Central 1. Thomas Jefferson
- 3. Flaget 3. Ballard Ballard
- 5. Jeffersontown

#### 880 Yard Medley Relay-

- 1. Ballard
- 2. Central
- Moore 3.
- Durrett
   Eastern

#### Mile Relay-

1. Ballard Pleasure Ridge Park

- Valley
   Southern
- 5. Jeffersontown Time-4:10.3

#### Shot Put-

- Starkey, Southern
   Kopey, Seneca
   Saettel, Moore
   Fox, Pleasure Ridge Park
   Thompson, Central Distance-3

 3. Saettel, Moore
 Lasiern

 4. Fox, Pleasure Ridge Park
 Waggener

 5. Thompson, Central
 Iroquois

 Distance-39'3"
 Stuart

 Starkey set a new state record in
 Fairdale

 this event with her distance of 39'3".
 Western

#### Discus—

- Coleman, Thomas Jefferson
   Niles, Ballard
   Degott, Doss

- Bartlett, Thomas Jefferson
   Maggard, Butler Distance-109'

#### High Jump-

- Swan, Thomas Jefferson
   Smith, Southern
   Pope, Iroquois

- 4. Mulkins, Butler 4. Switzer, Doss

#### Height-5'2"

Long Jump-

Ballard

Moore Butler

Male Valley

Flaget

Seneca Eastern

Manual

Southern

Assumption

Thomas Jefferson

Jeffersontown

- ng Jump 1. Samuels, Male 2. Zoeller, Angela Merici 3. Sheehan, Assumption 4. Anderson, Thomas Jefferson 5. Wolf, Western Distance-18'6"

-----

\_\_\_\_\_

29 22

21

12

12 10

6

5

4444433222

2

Samuels set a new state record in this event with her distance of 18'6".

#### TOTAL POINTS

Central \_\_\_\_\_

Thomas Jefferson Pleasure Ridge Park

\_\_\_\_\_

Angela Merici

# The Kentucky High School Athlete

Official Organ of the

Kentucky High School Athletic Association

VOL. XXXVII-No. 1

AUGUST, 1974

\$1.00 Den Vee

#### Report of Audit

1350 South 1st St. Louisville, Ky. August 2, 1974

August 2, 1974 To the Treasurer of Kentucky High School Athletic Association Lexington, Kentucky Dear Sir:

Pursuant to instructions received, we have made an audit of the hooks and records of the KENTUCKY HIGH SCHOOL ATHLETIC ASSOCIATION for the period of one year beginning July 1, 1973 and ending June 30, 1974. In addition, we have prepared and attached hereto statements of the Receipts and Disbursments and Assets which, in our opinion, reflect the true financial condi-tion of the Association as of June 30, 1974.

The cash fund and savings certificates on hand were found to be correct and verified by generally accepted auditing procedures.

We find the records presented to us for the purpose of audit to be in agreement and in good condition.

Respectfully submitted, HUET L. JOHNSON Certified Public Accountant

#### KENTUCKY HIGH SCHOOL ATHLETIC ASS'N PERIOD FROM JULY 1, 1973, TO JUNE 30, 1974 STATEMENT OF

RECEIPTS AND DISBURSEMENTS **RECEIPTS:** 

RECEIPIA:	
Balance in checking account July 1, 19	73\$ 69,682.30
Annual Dues: 329 @ \$3.00\$	987.00
Officials Dues:	
Football: 746 @ 56.00	4 476.00
Baskethall: 1444 @ 56.00 Baseball: 596 @ \$6.00 Wrestling: 56 @ \$6.00	8,664.00
Basebally EGG @ SC 00	8,004.00
Baseball: 330 @ 30.00	3,576.00
wrestling: 56 @ \$6.00	3,576.00 336.00 366.00
Girls' Basketball: 61 @ \$6.00	366.00
Reciprocity Officials:	
Football: 53 @ \$1.00	53.00
Basketball: 30 @ 51.00	30.00
Officials' Fines	290.00
Officials' Fines Grants - Kentucky High School Coaches	130.00
and a sentecky migh school coaches	1 000 00
Ass'n	1,000.00
Redeposits (Bad Checks made good)	30.00
Advertising in Magazine	1,710.00
Sale of Publications Interest - Certificate of Deposit	1,072.15
Interest - Certificate of Deposit	3,246.54
Transferred - State Basketball Tournam	ent
Account	220 000 02
Defunda	220,203.03
Refunds	793.88
Receipts - State Baseball Tournament	2,413.50
Football Playoffs:	
A & AA Ticket Sales\$10,176.50	
AAA Ticket Sales 19,697.50	
A AA & AAA Program	
Profit 207.80	30,081.80
Prom Lov.oo	00,001.00
Receipts - State Wrestling Tournament	5,131.00
Receipts - State wresting Tournament	1,602.84
Receipts - State Soccer Tournament	1,602.84
Track Meets:	
A & AA State Meets Receipts 1,699.50	
Receipts 1,699.50	
AAA State Meet Receipts 1,828.00	3,527.50
Receipts - State Swimming Meets Receipts - State Gymnastics Meets	1 137.50
Receipts - State Compactice Month	466 50 291 260 84
Receipts - State Gymnastics Meets	400.50 251,200.84
Total Receipts	000 040 14
Ioial Receipis	360,543.14
DISBURSEMENTS:	
Board of Control Exponse	C 7 400 FD
Board of Control Expense Commissioner's Salary (Base Sal. 521,20)	
Commissioner's Salary (Base Sal. 521,20	0) 15,148.22
Ass't Commissioners' Salaries (Base Sal.	. \$45,920) 35,417.60
Expense-Commissioner's Office	2,954.07
Travel Expense-Assistant Commissioner Secretarial Salaries	s 4,521.04
Secretarial Salaries	15 493 98
Temilar al Countra	
Janiforal Service	2.076.72

ST, 1974	\$1.00 F	er Year
Postage Office Supplies		1,575.29
Janiforial Supplies		30.14
New Equipment		1.088.70
Insurance Equipment Repairs & Service Contract Blue Cross & Blue Shield		2,989.40
Equipment Repairs & Service Contract	5	1,823.23
Blue Cross & Blue Shield		2,679.60
Building Repairs & Grounds Maintenan	CO	1,209.00
Utilities Fidelity Bonds		3,825.17
Fidelity Bonds		55.00
Appropriation to KAPOS		7,032.48
Appropriation to KAPOS		300.00
Purchase of Publications		9,210.07
National Federation Dues		288.29
Legal Services National Federation Dues Appropriation - Ky. D.G.W.S		338.00
Film Rental		285,00
Film RentalBad Checks		95,00
Audit		250.00
Miscellaneous Disbursements		87.06
Appropriations - KHSCA, KASSP, KAS Catastrophic Insurance		3,158.45
Appropriations - KHSCA, KASSP, KAS	SA	1,200.00
occontrophilo inperento		
Savings Certificate - Transfer of Funds		40,000.00
Taxes and Withholdings Federal Income Tax Withheld	10 155 65	
Social Security	13,155.60	
Social Security City License Fee Withheld State Income Tax Withheld State Sales and Use Taxes Federal Unemployment Tax State Unemployment Tax	1 770 00	
State Income Tax Withheld	2 695 44	•
State Sales and Use Taxes	3.116.39	
Federal Unemployment Tax	184.40	
State Unemployment Tax	861.04	29,598.67
Magazine:		
Printing and Engravings	9,210.08	
Mailing	400.00	9,610.06
Officiale' Divisions		
State Clinic Expenses	. 2,211.12	
State Clinic Expenses Schools for Officials Begional Expenses	1,507.46	
Regional Expenses Officials Emblems	124.49	
Officials Emblems	5,182.61	9,025.68
Swimming:		
State Committee Expense	455.50	
Trophies and Awards	1,677.95	
Officials (State Meets)	744.59	
Mileage & Local Entertainments		
(State Meets)	2,498.45	
Trophies and Awards Officials (State Meets) Mileage & Local Entertainments (State Meets) Pool Rental & Additional Services	1,060.00	6,434.49
-		
Galf:		
Mileage & Local Entertainment (State Tour.)		
(Side tour.)	2,441.85	
Trophies and Awards Regional Tournament Expense	231 60	
State Tournament Expense	251.50	
bidic tournament mapense		
Tennis:		
Mileage & Local Entertainment		
Mileage & Local Entertainment (State Tour.) Trophies and Balls Expenses-Tournament Managers	1,111.75	
Trophies and Balls	2,200.75	
Expenses-Tournament Managers	537,20	3,849.70
-		
Track:		,
Regional Expenses Trophies and Awards	1,197.77	
Officials (State Meets)	348.92	
Officials (State Meets) Mileage & Local Enterlainment (State Meets) New Equipment Labor (State Meets)	2,303.35	
(State Meets)	11.395.45	
New Equipment	258.79	
Labor (State Meets)	426.16	
Printing		
Ticket Sellers and Takers		
(State Meets)	220.00	
Miscellaneous Expenses (State Meets)		
(State Meets)	303.95	24,213.45
-		
Baseball: Befunds on District Town Definite	1 100 75	4
Refunds on District Tour. Deficits _	1,190.57	.i
Trophies and Awards Refunds on Regional Tour. Deficits	1,095,00 671.98	
(Continued on Page Fo	our)	

Page Two		THE KENTUCKY	HIGH SCHOOL	ATHLETE	FOR AUGUS	T, 1974
AUGUST, 1974	VOL.	XXXVII-No. 1	The Commi	ttee on Girl	s' Basketball s	uggest-

Published monthly, except June and July, by the Kentucky High School Athletic Association

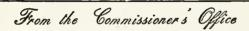
Offica of Publication, 560 E. Cooper Dr., P. O. Box 7502, Lexington, Ky. 40502

Second class postage paid at Lexington, Kentucky

Editor		JOE B. MANSFIELD
Assistant	Editor	JEAN BATSEL
Assistant	Editor	TOM MILLS
Assistant	Editor	LOUIS STOUT
Assistant	Editor	BILLY V. WISE
		The second se

#### Lexington, Kentucky BOARD OF CONTROL

BOARD OF CONTROL President ..... W. P. WHEELER (1971-1975) Owensboro Vice-President ..... LOUIE MARTIN (1972-1976) Corbin Directors-.... Andrew J. Fultz (1972-1976), Olive Hill; Arthur R. Hawkins (1972-1976), Mt. Sterling; George E. Sauer, Jr., (1974-1978), Louisville; Frank E. Simpson (1972-1976), Louisville; Ray Story (1974-1978), Radcliff; James R. Williams (1973-1977), Somerset. Conley Manning, State Dept of Education representative. Subscription Rate \$1.00 per year



## Girls and Boys Basketball Season and

#### Tournament Regulations

The Board of Control has adopted basketball tournament regulations that will include both girls and boys. The K.H.S.A.A. booklet will contain these in detail. However, these items may be helpful to you before the booklet is available. Please relay this on to your athletic director and coach.

The district tournament assignments will be the same for girls as for boys, provided there are enough teams available in the district. The districts will be held during the first week in the month, March 3-8. The regionals will be held during the second week, March 10-15. The people involved in each tournament will decide if the girls and boys tournaments are to be held at the same site and at the same time. It is not required that any tournament end on Saturday night.

There will be two separate state tourna-ments, one for girls and one for boys. One will be played the third week in March and the other the fourth week. It has not been decided which will be played first at this time.

All the general tournament regulations in the booklet that have applied to boys will hold true for the girls' tournaments. The district tournament sites will be determined by a vote of the schools that have played twelve or more games with at least six different member schools. Also, this is the requirement for entering a tourna-ment. The expense allowance for teams in the state tournaments will be dependent upon the receipts and will be determined by the Board of Control.

The K.H.S.A.A. Constitution and By-Laws will apply to girls contests between member schools the same as for boys. The limit on the number of games, eligibility requirements, requirements for coaches, number of practice games, etc., will be the same.

The game rules will be those of the National Federation. These rules are made by representa-tives of the state high schools sponsoring basketball for girls. The girls' code is almost identical to the boys' game. Any person registering as a basketball official will be eligible to referee for both boys' and girls' games.

ed that schools employ women coaches and officials whenever possible, and that coaches assist in recruiting women to officiate. If a woman is not available to coach it is strongly recommended that one be assigned to be present during all practices and games.

You are reminded that the General Assembly amended KRS 157.350 to read in part as follows:

Subsection 6: Any secondary school which maintains a basketball team for boys for other than intramural purposes, shall maintain the same for girls.

Subsection 7: Any school district which fails to comply with subsection (6) six shall be pro-hibited from participating in varisity competi-tion in any sport for 1 (one) year. Determina-tion of failure to comply shall be made by the Dependence Education of the paring request. Department of Education after a hearing requested by any person within the school district. A district under this subsection shall, at such hearing, have an opportunity to show inability to comply.

#### National Federation Annual Convention

The 55th Annual Meeting was held at the Galt House in Louisville, Kentucky, July 2-6, 1974. Approximately 850 Board of Control members and executive officers representing all the states were in attendance. Lt. Governor Julian Carroll wel-comed the Convention guests. Other Kentucky speakers were Dr. Lyman Ginger, Thomas P. Bell, Rev. William Slider and Dr. Tim Stivers. The first resolution adopted be the group read as follows:

(1) WHEREAS, the Kentucky High School Athletic Association, as host for the 55th Annual Convention of the National Federation of State High School Associations extended a warm and sincere greeting; and

WHEREAS, the Kentucky High School Athletic Association did assist in many ways to make the delegates feel welcome by providing various services; and

WHEREAS, the Kentucky High School Athletic Association did cooperate in the administration of all details necessary for a successful meeting;

NOW, THEREFORE, BE IT RESOLVED, that the National Federation hereby expresses its ap-preciation to the Kentucky High School Athletic Association for a job well done.

#### Football Clinics

The 1974 clinics for football officials are being conducted by Assistant Commissioner Billy V

Wise. Dates and sites of the clinics are as follows: August 6, Bell County High School, Pineville, 7:30 p.m.; August 7, Hazard High School, Hazard, 7:30 p.m.; August 7, Hazard High School, Hazard, 7:30 p.m.; August 8, Prestonsburg High School, Prestonsburg, 7:30 p.m.; August 9, U.K. Commun-ity College, Ashland, 7:30 p.m.; August 12, Hen-derson County High School, Henderson, 7:30 p.m.; August 13, Tilghman Area Vocational School, Pa-ducah, 7:30 p.m.; August 14, Mayfield High School, Mayfield, 7:30 p.m.; August 15, Hopkinsville High School, Hopkinsville, 7:30 p.m.; August 19, W.K.U., Football Stadium Bowling Green, 7:30 p.m.; August 19, W.K.U. Football Stadium, Bowling Green, 7:30 p.m.; Au-gust 20, Stouffer's Inn, Ballroom, Louisville, 7:30 p.m.; August 21, Ludlow High School, Ludlow, 7:30 p.m.; August 22, Henry Clay High School, Lexington, 7:30 p.m.

#### Football Examination

Part II of the National Federation Football Examination for officials will be given in Kentucky on Monday, September 16. An official who has been registered for at least one year prior to the current season is eligible to take the examination and work for a higher rating. Officials who hold the Approved rating in football are required to make a minimum percentage grade of 80 in order to maintain this rating from year to year. After an official has received the Certified rating, he continues to receive this rating each year provided he registers, attends the clinic for that year and officiates all games assigned to him.

#### Attention, Principals and Superintendents!

Each principal and superintendent will be supplied during the forthcoming school year with a card which will say: "Kentucky High School Athletic Association. This will introduce (name of principal or superintendent), (name of school)." The card will be signed by the Commissioner. Most administrators of Association member schools admit to their home contests fellow administrators as a matter of school policy. However, many times these visitors hesitate to identify themselves to the ticket takers. The card mentioned will assist in this identification.

The identification cards are not to be considered as regular season passes to home games of member schools of the K.H.S.A.A. The determining factor in the cards being accepted as passes is the policy of the individual school.

The identification card may be used for admission to all events at the state level except the State Basketball Tournament. A different plan for issuing these passes, along with passes to the district and regional basketball tournaments, is provided in basketball tournament regulations.

#### Minutes of Board Meeting

The Board of Control of the Kentucky High School Athletic Association met at the Holiday Inn, Morehead, Kentucky, on Wednesday morning, June 5, 1974. The meeting was called to order at 10:00 by President Frank Simpson, with all Board members, Commissioner J. B. Mansfield and Assistant Commissioners Tom Mills and Bill Wise present. Mr. Conley Manning was in attendance representing the State Department of Education. The invocation was given by President Frank Simpson.

Dr. Adron Doran, President of Morehead State University welcomed the K.H.S.A.A. Board Members to Morehead and expressed his appreciation for the opportunity to host the 1974 State Baseball Tournament. He extended an invitation to the Board to use the facilities of Morehead State University for the 1975 State Baseball Tournament. On behalf of the member schools of the K.H.S.A.A., President Simpson thanked Dr. Doran for making the Morehead facilities available for this event.

Jim Williams moved, seconded by Arthur Hawkins that the reading of the minutes of the April 18th meeting be waived since members of the Board had received copies in the mail. The motion was carried unanimously.

Roy Winchester, Chairman of the Policy Committee was called upon to present his report. He urged all members of the Board to attend the National Federation of High School Associations Annual Convention to be held in Louisville on July 2-6, 1974.

Mr. Winchester stated that the Committee recommended that the salaries of the Commissioner and Assistant Commissioners be increased by approximately 9% and that the salaries of the secretaries be increased by 5% for 1974-75. Mr. Winchester made the motion that these recommendations be adopted. Howard Crittenden seconded the motion and all members voted aye.

Tom Mills reported that under legislation passed by the 1974 General Assembly, the executive members of the K.H.S.A.A. were eligible for membership in the Teacher Retirement System. The Executive Director of the Teacher Retirement System, Mr. Ted Crosthwait, has requested that the legality of this bill be determined by a court of law before a final decision is made. No action has been taken on this request.

Mr. Mansfield reported that he had a request from Coach Dick Bealmer, Secretary, Jefferson County Coaches Association, that the K.H.S.A.A. sponsor a state meet for girls in Cross Country. Following a lengthy discussion Mr. Mansfield was instructed to inform Coach Bealmer that the Board did not feel that there was enough interest in the sport at the present time to warrant a state meet, but would watch progress of this sport each year.

Following a discussion on the necessary changes in tournament and meet regulations, Roy Winchester moved, seconded by Jim Williams, that the Commissioner be authorized to make all necessary additions or deletions in order to comply with the changes ordered by the Delegate Assembly in the April meeting. The motion carried unanimously.

Following a discussion on the need for liability and personal injury insurance on athletic officials, Mr. Paul Ogden, representative of the Liberty Insurance Agency of Louisville, Kentucky, presented the Board with a plan which provides for \$300,000 bodily injury liability and \$50,000 property damage liability. It also provides for personal injury liability of \$100,000 per person with a limit of \$300,000 per occurence. Legal services would be provided by the Company. This coverage would be provided at a premium rate of \$3.00 per individual per year. One premium would cover an official in all sports in which he or she registers.

Following the presentation, J. C. Cantrell moved, seconded by Roy Winchester, that the K.H.S.A.A. provide the policy as presented for all registered officials in the K.H.S.A.A. All members voted aye.

Roy Winchester moved, seconded by J. C. Cantrell that all registration fees for all registered officials be \$9.00 for the first sport in which he or she registers and \$6.00 for each additional registration in other sports. The motion passed unanimously.

Upon the motion of Arthur Hawkins and a second by Howard Crittenden, the Board voted unanimously to require an individual or a relay team to participate in four meets during the regular season to be eligible to participate in the regional track meet.

Mr. Mansfield presented the case of Pat Dorroh, a student at Muhlenberg Central who is ineligible under By-Law 5, Section 4, Preceding Semester Rule. Following the presentation of the facts in the case W. P. Wheeler moved, seconded by Louie Martin, that the eligibility of this student be re-

(Continued on Page Five)

Page Four

#### AUDIT

(Continued from Page C	no)		No.
			No.
Transportation (State Tour.) Meals (State Tour.)	1.863.00		No. No.
Lodging (State Tour.) Umpires (State Tour.)	684.00		No.
Umpires (State Tour.)	1,045.50		No. No.
(State Tour.)	441.00		No.
Expenses-Assistant Manager (State Tour.) Grounds Men (State Tour.)	35.00	7,804.05	No.
K.H.S.A.A. Retirement Fund		5,000.00	No. No.
Cross Country:			No.
Mileage & Local Entertainment (State Tours.) Trophies and Awards	1 720 60		No.
(State Tours.) Trophies and Awards	1.082.75		No. No.
Expenses - State Meets	283.50	3,086.85	No.
			No.
Football Playoffs: Printing	341.54		No. No.
Printing Trophies and Awards	763.20		No.
Transportation Lodging	945.00 925.00		No. 2 No.
Meals	2,794.00		No.
Meals Field Rentals & Additional Labor	850.00		No.
Officials Ticket Sellers and Takers	641.00 580.00		No. No.
P. A. & Scoreboard	115.00		No.
Commission on Program Sale	83.20		No.
Receipts Insurance	28.00		No. No.
Footballs	150.00		No.
Statisticians	50.00 3,000.00		No. No.
Incidental Expenses - Board Grant Towel Service	40.00		No.
Press Box Expenses	25.D0 194.94		No.
Press Box Expenses Special Police Honorarium & Expenses -	134.34		No. No.
Game Managers	470.00		No.
Miscellaneous Expenses	943.77 188.00	13,127.65	No. No.
Usher Service			No.
Rifle Marksmanship:			No.
Mileage & Local Entertainment (State Tour.)	400.80		No. No.
Trophies and Awards	395.52		No. 2
Officials Miscellaneous Expenses	30.00 60.00	530.32	No.
Miscellaneous Expenses		550.02	No.
Wrestling:			True Ba
Expenses-State Committee Trophies and Awards	741.42 287.82		1974
Officiale (State Tour)	1,240.00		F
Officials (State Tour.) Mileage & Local Entertainment	3 121 85		RECEII
(SIAIE TOUL)	3,121.85 190.55		Ticket S
(SIAIE TOUL)	190.55 742.20		Ticket S Profit o
(SIAIE TOUL)	190.55 742.20 214.00		Ticket S
Rentals (State Tour.) Police (State Tour.) Refunds on Regional Tour. Deficits Miscellaneous Expenses (State Tour.)	190.55 742.20		Ticket S Profit of Radio Fe Televisio
(State Tour.) Printing Rentals (State Tour.) Police (State Tour.) Refunds on Regional Tour. Deficits Miscellaneous Expenses (State Tour.)	190.55 742.20 214.00 42.80 165.88	6 000 02	Ticket S Profit of Radio Fe Televisio DISBU
Rentals (State Tour.) Police (State Tour.) Refunds on Regional Tour. Deficits Miscellaneous Expenses (State Tour.)	190.55 742.20 214.00 42.80	6,889.02	Ticket S Profit or Radio Fe Televisio DISBU Printing Trophies
(State Tour.) Printing Rentals (State Tour.) Refunds on Regional Tour. Deficits Miscellaneous Expenses (State Tour.) Ticket Sellers anl Takers (State Tour.) Soccer:	190.55 742.20 214.00 42.80 165.88 142.50	6,889.02	Ticket S Profit or Radio Fe Televisio DISBUJ Printing Trophies Postage
(State Tour.) Printing Rentals (State Tour.) Refunds on Regional Tour. Deficits Miscellaneous Expenses (State Tour.) Ticket Sellers anl Takers (State Tour.) Soccer:	190.55 742.20 214.00 42.80 165.88 142.50		Ticket S Profit or Radio Fe Televisio DISBU Printing Trophies
(State Tour.) Printing Police (State Tour.) Refunds on Regional Tour. Deficits Miscellaneous Expenses (State Tour.) Ticket Sellers and Takers (State Tour.)	190.55 742.20 214.00 42.80 165.88 142.50	6,889.02 1,241.00	Ticket S Profit of Radio Fe Televisio DISBUJ Printing Trophies Postage Insuranc Incidenta Transpor
(State Tour.)         Printing         Rentals (State Tour.)         Police (State Tour.)         Refunds on Regional Tour. Deficits         Miscellaneous Expenses (State Tour.)         Ticket Sellers and Takers         (State Tour.)         Soccer:         Trophies and Awards         Expenses - Slate Meet         Gymnastics:	190.55 742.20 214.00 42.80 165.88 142.50 24.00 1,217.00		Ticket S Profit or Radio Fe Televisio DISBUI Printing Trophies Postage Insuranc Incidenti Transpor Lodging
(State Tour.)         Printing         Rentals (State Tour.)         Police (State Tour.)         Refunds on Regional Tour. Deficits         Miscellaneous Expenses (State Tour.)         Ticket Sellers and Takers         (State Tour.)         Soccer:         Trophies and Awards         Expenses - State Meet         Gymnastics:         Expenses - State Committee	190.55 742.20 214.00 42.80 165.88 142.50 24.00 1,217.00 382.50		Ticket S Profit of Radio Fo Televisio DISBUI Printing Trophies Postage Insuranc Incidenti Transpor Lodging Meals Coliseum
(State Tour.)         Printing         Rentals (State Tour.)         Police (State Tour.)         Refunds on Regional Tour. Deficits         Miscellaneous Expenses (State Tour.)         Ticket Sellers and Takers         (State Tour.)         Soccer:         Trophies and Awards         Expenses - State Meet         Gymnastics:         Expenses - State Committee	190.55 742.20 214.00 42.80 165.88 142.50 24.00 1,217.00 382.50		Ticket S Profit of Radio For Televisio DISBUJ Printing Trophies Postage Insuranc Incidenti Transpor Lodging Meals Coliseum Officials
(State Tour.)         Printing         Rentals (State Tour.)         Police (State Tour.)         Refunds on Regional Tour. Deficits         Miscellaneous Expenses (State Tour.)         Ticket Sellers anl Takers         (State Tour.)         Soccer:         Trophies and Awards         Expenses - State Meet         Trophies and Awards         Officialis (State Meets)         Officialis (State Meets)	190.55 742.20 214.00 42.80 165.88 142.50 24.00 1,217.00 382.50 171.44 415.00		Ticket S Profit of Radio Fe Televisio DISBUI Printing Trophies Postage Insuranc Incidenti Transpor Lodging Meals Coliseum Officials Scorers
(State Tour.)         Printing         Rentals (State Tour.)         Police (State Tour.)         Refunds on Regional Tour. Deficits         Miscellaneous Expenses (State Tour.)         Ticket Sellers and Takers         (State Tour.)         Soccer:         Trophies and Awards         Expenses - State Meet         Gymnastics:         Expenses - State Committee         Officialis (State Meets)         Mileage & Local Entertainment         (State Meets)         Miscellaneous Expenses	190.55 742.20 214.00 42.80 165.88 142.50 24.00 1,217.00 382.50 171.44 415.00 365.56 8.00	1,241.00	Ticket S Profit of Radio Fe Televisio DISBUI Printing Trophies Postage Insuranc Incidenti Transpor Lodging Meals Coliseum Officials Scorers
(State Tour.)         Printing         Rentals (State Tour.)         Police (State Tour.)         Refunds on Regional Tour. Deficits         Miscellaneous Expenses (State Tour.)         Ticket Sellers anl Takers         (State Tour.)         Soccer:         Trophies and Awards         Expenses - State Meet         Trophies and Awards         Officialls (State Meets)         Officialls (State Meets)         Mileage & Local Entertainment         (State Meets)	190.55 742.20 214.00 42.80 165.88 142.50 24.00 1,217.00 382.50 371.44 415.00 365.56 8.00		Ticket S Profit of Radio Fe Televisio DISBUI Printing Trophies Postage Insuranc Incidenti Transpor Lodging Meals Coliseum Officials Scorers
(State Tour.)         Printing         Rentals (State Tour.)         Police (State Tour.)         Refunds on Regional Tour. Deficits         Miscellaneous Expenses (State Tour.)         Ticket Sellers anl Takers         (State Tour.)         Soccer:         Trophies and Awards         Expenses - State Meet         Trophies and Awards         Officialis (State Meets)         Miscellaneous Expenses         Miscellaneous Expenses         Regional Meet Expenses	190.55 742.20 214.00 42.80 165.88 142.50 24.00 1.217.00 382.50 171.44 415.00 365.56 8.00 307.73	1,241.00	Ticket S Profit of Radio Fo Televisio DISBUI Printing Trophies Postage Insuranc Incidenti Transpor Lodging Meals Coliseum Officials Scores : Shot Ch Ushers _ Ticket S Public A Telephor
(State Tour.)         Printing         Rentals (State Tour.)         Police (State Tour.)         Refunds on Regional Tour. Deficits         Miscellaneous Expenses (State Tour.)         Ticket Sellers and Takers         (State Tour.)         Soccer:         Trophies and Awards         Expenses - State Meet         Officialls (State Meets)         Mileage & Local Entertainment         (State Meets)         Miscellaneous Expenses         Reference         Fencing:	190.55 742.20 214.00 42.80 165.88 142.50 24.00 1,217.00 382.50 171.44 415.00 365.56 8.00 307.73	1,241.00 1,650.23	Ticket S Profit of Radio Fo Televisio DISBUI Printing Trophies Postage Insurance Incidenti Transpor Lodging Meals Coliseum Officials Scorers Shot Ch Ushers Ticket S Public A Telephor Towel S
(State Tour.)         Printing         Rentals (State Tour.)         Police (State Tour.)         Refunds on Regional Tour. Deficits         Miscellaneous Expenses (State Tour.)         Ticket Sellers anl Takers         (State Tour.)         Soccer:         Trophies and Awards         Expenses - State Meet         Tophies and Awards         Officialis (State Meets)         Mileage & Local Entertainment         (State Meets)         Miscellaneous Expenses         Regional Meet Expenses         Fencing:         Trophies and Awards	190.55 742.20 214.00 42.80 165.88 142.50 24.00 1,217.00 382.50 171.44 415.00 365.56 8.00 307.73 20.40 47.94	1,241.00 1,650.23 68.34	Ticket S Profit of Radio Fo Televisio DISBUI Printing Trophies Postage Insuranc Incident: Transpor Lodging Meals Coliseum Officials Scorers : Shot Ch Ushers _ Ticket S Public A Telephor Towel S Addition Milk Ba
(State Tour.)         Printing         Rentals (State Tour.)         Police (State Tour.)         Refunds on Regional Tour. Deficits         Miscellaneous Expenses (State Tour.)         Ticket Sellers anl Takers         (State Tour.)         Soccer:         Trophies and Awards         Expenses - State Meet         Gymnastics:         Expenses - State Committee         Trophies and Awards         Officialls (State Meets)         Mileage & Local Entertainment         (State Meets)         Miscellaneous Expenses         Regional Meet Expenses         Fencing:         Trophies and Awards         Trophies and Awards         Tophies and Awards         Miscellaneous Expenses         Tophies and Awards         Miscellaneous Expenses         Fencing:         Trophies and Awards         Expenses - Slate Tour.         Expenses - Slate Tour.	190.55 742.20 214.00 42.80 165.88 142.50 24.00 1,217.00 382.50 171.44 415.00 365.56 8.00 307.73 20.40 47.94	1,241.00 1,650.23 68.34 3307,361.78	Ticket S Profit of Radio Fo Televisio DISBUI Printing Trophies Postage Insurance Incidenti Transpor Lodging Meals Coliseum Officials Scorers = Shot Ch Ushers Ticket S Public A Telephor Towel S Addition Milk Ba
(State Tour.)         Printing         Refunds on Regional Tour. Deficits         Miscellaneous Expenses (State Tour.)         Ticket Sellers and Takers         (State Tour.)         Soccer:         Trophies and Awards         Expenses - State Meet         Gymnastics:         Expenses - State Committee         Trophies and Awards         Officialis (State Meets)         Miscellaneous Expenses         Miscellaneous Expenses         Regional Meet Expenses         Fencing:         Trophies and Awards	190.55 742.20 214.00 42.80 165.88 142.50 24.00 1.217.00 382.50 171.44 415.00 365.56 8.00 307.73 20.40 47.94	1,241.00 1,650.23 68.34 307,361.78 360,943.14	Ticket S Profit of Radio Fo Televisio DISBUI Printing Trophies Postage Insuranc Incident: Transpor Lodging Meals Coliseum Officials Scorers : Shot Ch Ushers _ Ticket S Public A Telephor Towel S Addition Milk Ba
(State Tour.)         Printing         Rentals (State Tour.)         Police (State Tour.)         Refunds on Regional Tour. Deficits         Miscellaneous Expenses (State Tour.)         Ticket Sellers anl Takers         (State Tour.)         Soccer:         Trophies and Awards         Expenses - State Meet         Trophies and Awards         Officialis (State Meets)         Miscellaneous Expenses         Miscellaneous Expenses         Regional Meet Expenses         Fencing:         Trophies and Awards         Cistate Meets)         Miscellaneous Expenses         Fencing:         Total Disbursements         Disbursements	190.55 742.20 214.00 42.80 165.88 142.50 24.00 1.217.00 382.50 171.44 415.00 365.56 8.00 307.73 20.40 47.94	1,241.00 1,650.23 68.34 307,361.78 360,943.14 307,361.78	Ticket S Profit of Radio Fo Televisio DISBUI Printing Trophies Postage Insurance Incidents Transpor Lodging Meals Coliseum Officials Scorers Shot Ch Ushers Ticket S Public A Telephor Towel S Addition Milk Ba Miscellan Man Soloist
(State Tour.)         Printing         Rentals (State Tour.)         Police (State Tour.)         Refunds on Regional Tour. Deficits         Miscellaneous Expenses (State Tour.)         Ticket Sellers and Takers         (State Tour.)         Soccer:         Trophies and Awards         Expenses - State Meet         Gymnastics:         Expenses - State Committee         Trophies and Awards         Officialls (State Meets)         Miscellaneous Expenses         Miscellaneous Expenses         Regional Meet Expenses         Fencing:         Trophies and Awards         Expenses - Slate Tour.	190.55 742.20 214.00 42.80 165.88 142.50 24.00 1.217.00 382.50 171.44 415.00 365.56 8.00 307.73 20.40 47.94	1,241.00 1,650.23 68.34 307,361.78 360,943.14 307,361.78	Ticket S Profit of Radio Fo Televisio DISBUI Printing Trophies Postage Insuranc Incidenti Transpot Lodging Meals Coliseum Officials Scores : Shot Ch Ushers _ Ticket S Public A Telephot Towel S Addition Milk Ba Miscellan Man Soloist
(State Tour.)         Printing         Rentals (State Tour.)         Police (State Tour.)         Refunds on Regional Tour. Deficits         Miscellaneous Expenses (State Tour.)         Ticket Sellers and Takers         (State Tour.)         Soccer:         Trophies and Awards         Expenses - State Meet         Officialls (State Meets)         Miscellaneous Expenses         Officialls (State Meets)         Miscellaneous Expenses         Regional Meet Expenses         Fencing:         Trophies and Awards         Expenses - Slate Tour.         Fencing:         Tophies and Awards         Expenses - Slate Tour.         Tophies and Awards         Expenses - Slate Tour.         Fencing:         Tophies and Awards         Expenses - Slate Tour.         Total Disbursements         Disbursements         Cash Balance         BANK RECONCILEMENT	190.55 742.20 214.00 42.80 165.88 142.50 24.00 1.217.00 382.50 171.44 415.00 307.73 20.40 47.94	1,241.00 1,650.23 68.34 307,361.78 360,943.14 307,361.78 5 53,581.36	Ticket S Profit of Radio Fo Televisio DISBUI Printing Trophies Postage Insurance Incidents Transpor Lodging Meals Coliseum Officials Scorers Shot Ch Ushers Ticket S Public A Telephor Towel S Addition Milk Ba Miscellan Man Soloist
(State Tour.)         Printing         Rentals (State Tour.)         Police (State Tour.)         Refunds on Regional Tour. Deficits         Miscellaneous Expenses (State Tour.)         Ticket Sellers anl Takers         (State Tour.)         Soccer:         Trophies and Awards         Expenses - State Meet         Trophies and Awards         Officialis (State Meets)         Miscellaneous Expenses         Miscellaneous Expenses         Miscellaneous Expenses         Miscellaneous Expenses         Regional Meet Expenses         Fencing:         Trophies and Awards         Corphies and Awards         Officialis (State Meets)         Miscellaneous Expenses         Regional Meet Expenses         Recoing:         Trophies and Awards         Expenses - Slate Tour.         Total Disbursements         Receipts         Disbursements         Cash Balance         BANK RECONCILEMENT         Balance per bank statement, June 30, 1	190.55 742.20 214.00 42.80 165.88 142.50 24.00 1.217.00 382.50 171.44 415.00 307.73 20.40 47.94	1,241.00 1,650.23 68.34 307,361.78 360,943.14 307,361.78 5 53,581.36	Ticket S Profit of Radio Fo Televisio DISBUI Printing Trophies Postage Insuranc Incident: Transpot Lodging Meals Coliseum Officials Scorers : Shot Ch Ushers _ Ticket S Public A Telephon Towel S Addition Milk Ba Miscellai Soloist Honoriuu Tour State Sa Police R
(State Tour.)         Printing         Rentals (State Tour.)         Police (State Tour.)         Refunds on Regional Tour. Deficits         Miscellaneous Expenses (State Tour.)         Ticket Sellers anl Takers         (State Tour.)         Soccer:         Trophies and Awards         Expenses - State Meet         Gymnastics:         Expenses - State Committee         Trophies and Awards         Officialls (State Meets)         Mileage & Local Entertainment         (State Meets)         Miscellaneous Expenses         Regional Meet Expenses         Fencing:         Trophies and Awards         Expenses - Slate Tour.         Receipts         Disbursements         Receipts         Disbursements         Cash Balance         BANK RECONCILEMENT         Balance per bank statement, June 30, 1         Less Outsanding Checks:	190.55 742.20 214.00 42.80 165.88 142.50 24.00 1.217.00 382.50 171.44 415.00 307.73 20.40 47.94	1,241.00 1,650.23 68.34 307,361.78 360,943.14 307,361.78 5 53,581.36	Ticket S Profit of Radio Fo Televisio DISBUI Printing Trophies Postage Insurance Incidents Transpor Lodging Meals Coliseum Officials Scorers Shot Ch Ushers Ticket S Public A Telephor Towel S Addition Mik Ba Miscellan Mans Soloist Honorium Tour State Sa Police R
(State Tour.)         Printing         Rentals (State Tour.)         Police (State Tour.)         Refunds on Regional Tour. Deficits         Miscellaneous Expenses (State Tour.)         Ticket Sellers anl Takers         (State Tour.)         Soccer:         Trophies and Awards         Expenses - State Meet         Trophies and Awards         Officialis (State Meets)         Miscellaneous Expenses         Miscellaneous Expenses         Regional Meet Expenses         Fencing:         Trophies and Awards         Cistate Meets)         Miscellaneous Expenses         Regional Meet Expenses         Fencing:         Trophies and Awards         Expenses - Slate Tour.         Total Disbursements         Receipts         Disbursements         Cash Balance         BANK RECONCILEMENT         Balance per bank statement, June 30, 1         Less Outsanding Checks:         No. 1713	190.55 742.20 214.00 42.80 165.88 142.50 24.00 1.217.00 382.50 171.44 415.00 307.73 20.40 47.94	1,241.00 1,650.23 68.34 307,361.78 360,943.14 307,361.78 5 53,581.36	Ticket S Profit of Radio Fo Televisio DISBUI Printing Trophies Postage Insuranc Lodging Meals Coliseum Officials Scores : Shot Ch Ushers _ Ticket S Public A Telephon Towel S Addition Milk Ba Miscellan Manis Soloist Honoriuu Tour State S Police R Transfer K.H. Balance
(State Tour.)         Printing         Rentals (State Tour.)         Police (State Tour.)         Refunds on Regional Tour. Deficits         Miscellaneous Expenses (State Tour.)         Ticket Sellers and Takers         (State Tour.)         Soccer:         Trophies and Awards         Expenses - State Meet         Sorger:         Trophies and Awards         Expenses - State Committee         Trophies and Awards         Officialls (State Meets)         Mileage & Local Entertainment         (State Meets)         Miscellaneous Expenses         Regional Meet Expenses         Fencing:         Trophies and Awards         Expenses - Slate Tour.         Fencing:         Trophies and Awards         Expenses - Slate Tour.         Total Disbursements         Receipts         Disbursements         Cash Balance         BANK RECONCILEMENT         Balance per bank statement, June 30, 1         Less Outsanding Checks:         No. 1713       31.00         No. 1221       31.00	190.55 742.20 214.00 42.80 165.88 142.50 24.00 1.217.00 382.50 171.44 415.00 307.73 20.40 47.94	1,241.00 1,650.23 68.34 307,361.78 360,943.14 307,361.78 5 53,581.36	Ticket S Profit of Radio Fo Televisio DISBUI Printing Trophies Postage Insurance Incidents Transpor Lodging Meals Coliseum Officials Scorers Shot Ch Ushers Ticket S Public A Telephor Towel S Addition Milk Ba Miscellan Mans Soloist Honorium Tour State Sz Police R Transfer K.H. Balance
(State Tour.)         Printing         Rentals (State Tour.)         Police (State Tour.)         Refunds on Regional Tour. Deficits         Miscellaneous Expenses (State Tour.)         Ticket Sellers anl Takers         (State Tour.)         Soccer:         Trophies and Awards         Expenses - State Meet         Trophies and Awards         Officialis (State Meets)         Miscellaneous Expenses         Miscellaneous Expenses         Miscellaneous Expenses         Miscellaneous Expenses         Regional Meet Expenses         Fencing:         Trophies and Awards         Corphies and Awards         Officialis (State Meets)         Miscellaneous Expenses         Regional Meet Expenses         Expenses - Slate Tour.         Fencing:         Toophies and Awards         Expenses - Slate Tour.         Total Disbursements         Receipts         Disbursements         Cash Balance         No. 1713       \$ 30.00         No. 1714       \$ 30.00         No. 1713       \$ 30.00         No. 1714       \$ 30.00         No. 1888	190.55 742.20 214.00 42.80 165.88 142.50 24.00 1.217.00 382.50 171.44 415.00 307.73 20.40 47.94	1,241.00 1,650.23 68.34 307,361.78 360,943.14 307,361.78 5 53,581.36	Ticket S Profit of Radio Fo Televisio DISBUI Printing Trophies Postage Insuranc Lodging Meals Coliseum Officials Scores : Shot Ch Ushers _ Ticket S Public A Telephon Towel S Addition Milk Ba Miscellan Manis Soloist Honoriuu Tour State S Police R Transfer K.H. Balance
(State Tour.)         Printing         Rentals (State Tour.)         Police (State Tour.)         Refunds on Regional Tour. Deficits         Miscellaneous Expenses (State Tour.)         Ticket Sellers anl Takers         (State Tour.)         Soccer:         Trophies and Awards         Expenses - State Meet         Trophies and Awards         Officialis (State Meets)         Miscellaneous Expenses         Miscellaneous Expenses         Miscellaneous Expenses         Miscellaneous Expenses         Regional Meet Expenses         Fencing:         Trophies and Awards         Corphies and Awards         Officialis (State Meets)         Miscellaneous Expenses         Regional Meet Expenses         Expenses - Slate Tour.         Fencing:         Toophies and Awards         Expenses - Slate Tour.         Total Disbursements         Receipts         Disbursements         Cash Balance         No. 1713       \$ 30.00         No. 1714       \$ 30.00         No. 1713       \$ 30.00         No. 1714       \$ 30.00         No. 1888	190.55 742.20 214.00 42.80 165.88 142.50 24.00 1.217.00 382.50 171.44 415.00 307.73 20.40 47.94	1,241.00 1,650.23 68.34 307,361.78 360,943.14 307,361.78 5 53,581.36	Ticket S Profit of Radio Fo Televisio DISBUI Printing Trophies Postage Insuranc Incidenti Transpor Lodging Meals Coliseum Officials Scores Shot Ch Ushers Ticket S Public A Telephor Towel S Addition Milk Ba Miscellan Miscellan State State Police R Transfer K.H. Balance Less No. No.
(State Tour.)         Printing         Rentals (State Tour.)         Police (State Tour.)         Refunds on Regional Tour. Deficits         Miscellaneous Expenses (State Tour.)         Ticket Sellers anl Takers         (State Tour.)         Soccer:         Trophies and Awards         Expenses - State Meet         Gymnastics:         Expenses - State Committee         Trophies and Awards         Officialis (State Meets)         Mileage & Local Entertainment         (State Meets)         Miscellaneous Expenses         Regional Meet Expenses         Fencing:         Trophies and Awards         Expenses - Slate Tour.         Fencing:         Total Disbursements         Receipts         Disbursements         Cash Balance         BANK RECONCILEMENT         Balance per bank statement, June 30, 1         Less Outsanding Checks:         No. 1713         No. 1913         Ono         No, 1888         29.99         No, 1911         98.50	190.55 742.20 214.00 42.80 165.88 142.50 24.00 1.217.00 382.50 171.44 415.00 307.73 20.40 47.94	1,241.00 1,650.23 68.34 307,361.78 360,943.14 307,361.78 5 53,581.36	Ticket S Profit of Radio Fo Televisio DISBUI Printing Trophies Postage Insuranc Incidenti Transpot Lodging Meals Coliseum Officials Scorers Shot Ch Ushers _ Ticket S Public A Telephor Towel S Addition Milk Ba Miscellan Man Soloist Honorium Tour State S Police R Transfer K.H. Balance Less No.

пібп	SCH		********	1 FOIt	AUGUS.	1, 1974
No.	1970			115.00		
No.	2043			7.50		
No.	2044			30.80		
No.	2049					
No.	2053			48.10		
No.	2056			11.25		
No.	2058			78.90		
No.	2063			46.00		
No.	2066			27.80		
No.	2068			54,40		
No,	2070			53.20		
No.	2073			28.70		
No.	2074			40.95		
No.	2077 2080			119.60 171.50		
No.	2080			27.80		
No. No.	2094			11.10		
No.	2100			92.05		
	2113					
No.	2114					
No.	2116			89.70		
No.	2127			48.10		
No.	2135			72.15		
No.	2136			216.45		
No.	2138			48.10		
No.	2139			13.50		
No.	2141			48.10		
No.	2144			46.30		
	2174			115.75		
No.	2183					
No.	2195			48.10		
No.	2199			28.40 164.60		
	2214			677.70		
No. No.	2221 2223			218.70		
	2226			415.30		
No.	2234			30.00		
No.	2234 2242			25.10		
No.	2248					
	2254					
No.	2262			21.00		
No.	2269			15.00		
No.	2271			400.00		
No.	2286			400.00 217.40		
No. No.	2286 2287			400.00 217.40 3,745.89		
No. No. No.	2286 2287 2289			400.00 217.40 3,745.89 6.49		
No. No. No. No.	2286 2287 2289 2290			400.00 217.40 3,745.89 6.49 148.24		
No. No. No. No. No.	2286 2287 2289 2290 2291			400.00 217.40 3,745.89 6.49 148.24 224.62		48.659.24
No. No. No. No.	2286 2287 2289 2290			400.00 217.40 3,745.89 6.49 148.24 224.62		48,659.24
No. No. No. No. No,	2286 2287 2289 2290 2291 2292			400.00 217.40 3,745.89 6.49 148.24 224.62 40,000.00	\$	
No. No. No. No. No. No.	2286 2287 2289 2290 2291 2292 ank J		e June 30, 1	400.00 217.40 3,745.89 6.49 148.24 224.62 40,000.00 974		53,581.36
No. No. No. No. No. True B 1974	2286 2287 2289 2290 2291 2292 ank J STA	Balance	e June 30, 1 BASKETBA	400.00 217.40 3,745.89 6.49 148.24 224.62 40,000.00 974	OURNAN	53,581.36 1ENT
No. No. No. No. No. True B 1974	2286 2287 2289 2290 2291 2292 ank J STF REC	Balance ATE 1 EIPT	e June 30, 1	400.00 217.40 3,745.89 6.49 148.24 224.62 40,000.00 974	OURNAN	53,581.36 1ENT
No. No. No. No. True B 1974 RECEI	2286 2287 2289 2290 2291 2292 ank 1 STA REC [PTS	Balance TE I EIPT	e June 30, 1 BASKETBA S AND DI	400.00 217.40 3.745.89 6.49 148.24 224.62 40,000.00 974 ALL TO SBURS	OURNAN SEMENT	53,581.36 1ENT
No. No. No. No. No. True B 1974 RECEI Ticket	2286 2287 2289 2290 2291 2292 ank J ST <i>I</i> REC [PTS Sales	Balance ATE I EIPT	e June 30, 1 BASKETBA S AND DI	400.00 217.40 3.745.89 6.49 148.24 224.62 40,000.00 974 	OURNAN SEMENT: 286,142.00	53,581.36 1ENT
No. No. No. No. True B 1974 RECEI Ticket Profit	2286 2287 2289 2290 2291 2292 ank 1 ST/ REC [PTS Sales on Pr	Balanco ATE J EIPT:	e June 30, 1 BASKETBA S AND DI	400.00 217.40 3.745.89 6.49 148.24 224.62 40,000.00 974 ALL T SBURS	OURNAN SEMENT 286,142.00 3,364.71	53,581.36 1ENT
No. No. No. No. No. True B 1974 RECEI Ticket Profit G Radio I	2286 2287 2289 2290 2291 2292 ank 1 STA REC [PTS Sales on Pr	Balance ATE I EIPT: cogram	e June 30, 1 BASKETBA S AND DI	400.00 217.40 3.745.89 6.49 148.24 224.62 40,000.00 974 	OURNAN SEMENT 286,142.00 3,364.71 5,942.25	53,581.36 4ENT S
No. No. No. No. No. True B 1974 RECEI Ticket Profit G Radio I	2286 2287 2289 2290 2291 2292 ank 1 STA REC [PTS Sales on Pr	Balance ATE I EIPT: cogram	e June 30, 1 BASKETBA S AND DI	400.00 217.40 3.745.89 6.49 148.24 224.62 40,000.00 974 	OURNAN SEMENT 286,142.00 3,364.71 5,942.25	53,581.36 4ENT S
No. No. No. No. True B 1974 RECEI Ticket Profit Radio I Televisi	2286 2287 2289 2290 2291 2292 ank J STA REC IPTS Sales on Pr Sees	Balanco ATE J EIPT: cogram	e June 30, 1 BASKETBA S AND DI	400.00 217.40 3.745.89 6.49 148.24 224.62 40,000.00 974 	OURNAN SEMENT 286,142.00 3,364.71 5,942.25	53,581.36 4ENT S
No. No. No. No. True B 1974 RECEI Ticket Profit Radio I Televisi DISBU	2286 2287 2289 2290 2291 2292 ank I STA REC IPTS Sales on Pr Fees ion Fo	Balanco ATE J EIPT: cogram	e June 30, 1 BASKETBJ S AND DI	400.00 217.40 3,745.89 6.49 148.24 224.62 40,000.00 974 \$	OURNAN SEMENT: 286,142.00 3,364.71 5,942.25 10,700.00 \$	53,581.36 4ENT S
No. No. No. No. True B 1974 RECEI Ticket Profit Radio I Televisi DISBU Printing	2286 2287 2289 2290 2291 2292 ank 1 STA REC IPTS Sales on Pr Fees ion Fe	Balance ATE 1 EIPT: : : : : : : : : : : : : : : : : : :	e June 30, 1 BASKETBA S AND DI IS TS:	400.00 217.40 3.745.89 6.49 148.24 224.62 40.000.00 974 974 \$ SBURS	OURNAN SEMENT: 286,142.00 3,364.71 5,942.25 10,700.00 \$ 2,227.35	53,581.36 4ENT S
No. No. No. No. True B 1974 RECEI Ticket Profit Radio I Televisi DISBU Printing Trophie	2286 2287 2289 2290 2291 2292 ank 1 STA REC [PTS Sales on Po Fees ion Fo URSE	Balance ATE J EIPT: cogram	e June 30, 1 BASKETBA S AND DI IS TS:	400.00 217.40 3.745.89 148.24 224.62 40,000.00 974 ALL T' SBURS	OURNAN SEMENT: 286,142.00 3,364.71 5,942.25 10,700.00 \$ 2,227.35 739.89	53,581.36 4ENT S
No. No. No. No. No. True B 1974 RECEI Ticket Profit Radio I Televisi DISBU Printing Trophie Postage	2286 2287 2289 2290 2291 2292 ank I STA REC IPTS Sales on Pr Sees ION FO JRSE	Balance ATE J EIPT: cogram	e June 30, 1 BASKETBA S AND DI IS TS:	400.00 217.40 3.745.89 148.24 224.62 40,000.00 974 	OURNAN SEMENT: 286,142.00 3,364.71 5,942.25 10,700.00 2,227.35 739.89 527.00	53,581.36 4ENT S
No. No. No. No. No. True B 1974 RECEI Ticket Profit Radio I Televisi DISBU Printing Trophie Postage	2286 2287 2289 2290 2291 2292 ank I STA REC IPTS Sales on Pr Sees ION FO JRSE	Balance ATE J EIPT: cogram	e June 30, 1 BASKETBA S AND DI IS TS:	400.00 217.40 3.745.89 148.24 224.62 40,000.00 974 	2,227.35 739.89 5,5700 2,5700 2,227.00 5,5700 1,583.00	53,581.36 4ENT S
No. No. No. No. No. True B 1974 RECEI Ticket Profit Radio I Televisi DISBU Printing Trophie Postage Insuran Inciden	22866 2287 22899 2299 2291 2292 ank I STA REC IPTS Sales on Pr Fees IRSE JRSE	Balanco ATE D EIPT: : : : : : : : : : : : : : : : : : :	e June 30, 1 BASKETBA S AND DI IS TS: TS: TS: Sds	400.00 217.40 3.745.89 148.24 224.62 40,000.00 974 	OURNAN SEMENT: 286,142.00 3,364.71 5,942.25 10,700.00 2,227.35 739.89 527.00	53,581.36 4ENT S
No. No. No. No. No. True B 1974 RECEI Ticket Profit Profit Profit Profit Profit Profit DISBU Printing Trophie Insuran Insuran Insuran Insuran	2286 2287 2289 2290 2291 2292 ank I STA REC IPTS Sales on Pro- Fees ion Fo JRSE JRSE JRSE	Balance ATE 1 EIPT: : : : : : : : : : : : : : : : : : :	e June 30, 1 BASKETBA S AND DI S TS: rds s (16) Teams	400.00 217.40 3.745.89 6.49 148.24.62 40,000.00 974 974 SBURS  SBURS	OURNAN SEMENTS 286,142.00 3.364.71 5.942.25 10.700.00 \$ 2.227.35 739.89 527.00 1.583.00 8.000.00	53,581.36 4ENT S
No. No. No. No. No. True B 1974 RECEI Ticket Profit Radio I Televisi DISBU Printing Trophie Postage Insuran Inciden Transpo Lodging Maale	2286 2287 22299 2290 2291 2292 ank I STA REC IPTS Sales Sale	Balance ATE J EIPT: cogram ee MEN (Awaa kpense	e June 30, 1 BASKETBA S AND DI IS TS: rds s (16) Teams	400.00 217.40 3,745.89 6.49 148.24 224.62 40,000.00 974 \$ 	OURNAN SEMENTS 286,142.00 3.364.71 5.942.25 10,700.00 2.227.35 739.89 527.00 1.583.00 8.000.00 1.719.60 12,004.71 14,834.51	53,581.36 4ENT S
No. No. No. No. No. True B 1974 RECEI Ticket Profit Radio I Televisi DISBU Printing Trophie Postage Insuran Inciden Transpo Lodging Maale	2286 2287 22299 2290 2291 2292 ank I STA REC IPTS Sales Sale	Balance ATE J EIPT cogram ee MEN (Awaa kpense	e June 30, 1 BASKETBA S AND DI IS TS: rds s (16) Teams	400.00 217.40 3,745.89 6.49 148.24 224.62 40,000.00 974 \$ 	OURNAN SEMENTS 286.142.00 3.364.71 5.942.25 10,700.00 \$ 2.227.35 739.89 527.00 1.583.00 8.000.00 1.719.60 12,004.71 14.631.90	53,581.36 4ENT S
No. No. No. No. No. No. No. True B 1974 RECEI Ticket Profit Radio I Televisi DISBU Profit Postage Insuran Inciden Trophie Lodging Meals - Coliseu	2286 2287 2289 2290 2291 2292 2292 2292 2292 2292 229	Balance ATE J EIPT: Cogram MEN Away Away Away Away Away Away Away Away	e June 30, 1 BASKETBA S AND DI IS TS: TS: TS: s (16) Teams	400.00 217.40 3.745.89 148.24 224.62 40,000.00 974 	OURNAN SEMENTS 286,142.00 3.364.71 5.942.25 10,700.00 \$ 2.227.35 739.89 527.00 1.583.00 8.000.00 1.719.60 12,004.71 14,834.51 14,051.90 2.495.10	53,581.36 4ENT S
No. No. No. No. No. No. No. True B 1974 RECEI Ticket Profit Radio I Televisi DISBU Profit Postage Insuran Inciden Trophie Lodging Meals - Coliseu	2286 2287 2289 2290 2291 2292 2292 2292 2292 2292 229	Balance ATE J EIPT: Cogram MEN Away Away Away Away Away Away Away Away	e June 30, 1 BASKETBA S AND DI IS TS: TS: TS: s (16) Teams	400.00 217.40 3.745.89 148.24 224.62 40,000.00 974 	OURNAN SEMENTS 286,142.00 3.364.71 5.942.25 10,700.00 \$ 2,227.35 739.89 527.00 1,583.00 8.000.00 1,719.60 8.000.00 1,719.60 2,495.10 2,495.10 924.00	53,581.36 4ENT S
No. No. No. No. No. No. True B 1974 RECEI Ticket Profit Radio I Televisi DISBU Printing Trophie Postage Insuran Inciden Transpo Lodging Meals _ Coliseur Official Scorers Shot C	2286 2287 2289 2290 2291 2292 2292 2292 2292 2292 229	Balance ATE 1 EIPT: : : : : : : : : : : : : : : : : : :	e June 30, 1 BASKETBA S AND DI S TS: rds s (16) Teams Expenses	400.00 217.40 3.745.89 6.49 148.24.62 40,000.00 974 974 ALL TU SBURS  SBURS      3 sticlans	OURNAN SEMENTS 286.142.00 3.364.71 5.942.25 10,700.00 \$ 2.227.35 739.89 527.00 1.583.00 8.000.00 1.719.60 12.004.71 14.631.90 2.495.10 924.00 9745.00	53,581.36 4ENT S
No. No. No. No. No. No. True B 1974 RECEI Ticket Profit Radio I Televisi DISBU Printing Trophie Postage Insuran Inciden Transpo Lodging Meals _ Coliseur Official Scorers Shot C	2286 2287 2289 2290 2291 2292 2292 2292 2292 2292 229	Balance ATE 1 EIPT: : : : : : : : : : : : : : : : : : :	e June 30, 1 BASKETBA S AND DI S TS: rds s (16) Teams Expenses	400.00 217.40 3.745.89 6.49 148.24.62 40,000.00 974 974 ALL TU SBURS  SBURS      3 sticlans	OURNAN SEMENTS 3.364.71 5.942.25 10.700.00 \$ 2.227.35 739.89 527.00 1.583.00 8.000.00 1.719.60 12,004.71 14,834.51 14,051.90 2.495.10 924.00 745.00 745.00	53,581.36 4ENT S
No. No. No. No. No. No. True B 1974 RECEI Ticket Profit Radio I Televisi DISBU Printing Trophie Postage Insuran Inciden Transpo Lodging Meals _ Coliseur Official Scorers Shot C	2286 2287 2289 2290 2291 2292 2292 2292 2292 2292 229	Balance ATE 1 EIPT: : : : : : : : : : : : : : : : : : :	e June 30, 1 BASKETBA S AND DI S TS: rds s (16) Teams Expenses	400.00 217.40 3.745.89 6.49 148.24.62 40,000.00 974 974 ALL TU SBURS  SBURS      3 sticlans	OURNAN SEMENTS 286,142.00 3.364.71 5.942.25 10.700.00 \$ 2.227.35 739.89 527.00 1.583.00 8.000.00 1.719.60 12,004.71 14,834.51 14,051.90 2.495.10 924.00 745.00 2.600.00 5.683.00	53,581.36 4ENT S
No. No. No. No. No. No. True B 1974 RECEI Ticket Profit Radio I Televisi DISBU Printing Trophie Postage Insuran Inciden Transpo Lodging Meals _ Coliseur Official Scorers Shot C	2286 2287 2289 2290 2291 2292 2292 2292 2292 2292 229	Balance ATE 1 EIPT: : : : : : : : : : : : : : : : : : :	e June 30, 1 BASKETBA S AND DI S TS: rds s (16) Teams Expenses	400.00 217.40 3.745.89 6.49 148.24.62 40,000.00 974 974 ALL TU SBURS  SBURS      3 sticlans	OURNAN SEMENTS 286.142.00 3.364.71 5.942.25 10,700.00 \$ 2.227.35 739.89 527.00 1.583.00 8.000.00 1.719.60 12,004.71 14.051.90 2.495.10 924.00 924.00 945.00 2.600.00 5,683.00 370.00	53,581.36 4ENT S
No. No. No. No. No. No. No. No. No. No.	2286 2287 2289 2290 2291 2292 ank J ST/ REC IPTS Sales Sales Sales Sales and J J REC IPTS Sales and J J REC IPTS Sales and J Selen Sales and J Selen Sales S	Balance ATE I EIPT: Cogram Cog	e June 30, 1 BASKETBA S AND DI S TS: TS: TS: tds s (16) Teams s (16) Teams s (16) Teams s and Stati ters and Gu	400.00 217.40 3.745.89 3.745.89 148.24 40,000.00 974 	OURNAN SEMENTS 286,142.00 3.364.71 5.942.25 10,700.00 \$ 2.227.35 739.89 527.00 1,583.00 8.000.00 1.719.60 12,004.71 14,834.51 14,051.90 2,495.10 924.00 745.00 2,600.00 5,683.00 370.00 101.18	53,581.36 4ENT S
No. No. No. No. No. No. No. No. No. True B 1974 RECEI Ticket Profit Radio I Televisi DISBU Profit Profit Radio I Televisi DISBU Printing Trophie Postage Insuran Inciden Trophie Scorers Shot C Ushers Ticket Public Cofficial Scorers Shot C	2286 2287 2289 2290 2291 2292 ank J ST/ REC IPTS Sales	Balance ATE I EIPT: : : : : : : : : : : : : : : : : : :	e June 30, 1 BASKETBA S AND DI S	400.00 217.40 3.745.89 6.49 148.24 40,000.00 974 ALL TV SBURS S  SBURS S   3 sticians ards	OURNAN SEMENTS 286,142,00 3,364,71 5,942,25 10,700.00 \$ 2,227,35 739,89 527,00 1,583,00 8,000,00 1,719,60 12,004,71 14,634,51 14,051,90 2,495,10 924,00 745,00 2,600,00 5,683,00 370,00 10,118 292,00	53,581.36 4ENT S
No. No. No. No. No. No. No. No. No. True B 1974 RECEI Ticket Profit Radio I Televisi DISBU Profit Profit Radio I Televisi DISBU Printing Trophie Postage Insuran Inciden Trophie Scorers Shot C Ushers Ticket Public Cofficial Scorers Shot C	2286 2287 2289 2290 2291 2292 ank J ST/ REC IPTS Sales	Balance ATE I EIPT: : : : : : : : : : : : : : : : : : :	e June 30, 1 BASKETBA S AND DI S	400.00 217.40 3.745.89 6.49 148.24 40,000.00 974 ALL TV SBURS S  SBURS S   3 sticians ards	OURNAN SEMENTS 286,142.00 3.364.71 5.942.25 10,700.00 \$ 2.227.35 739.89 527.00 1,583.00 8.000.00 1.719.60 12,004.71 14,834.51 14,051.90 2,495.10 924.00 745.00 2,600.00 5,683.00 370.00 101.18	53,581.36 4ENT S
No. No. No. No. No. No. No. No. No. No.	2286 2287 2289 2290 2291 2292 ank 1 STA REC [PTS Sales Sales Sales Sales Sales and IRSE J JRSE J Sales	Balance ATE J EIPT: Cogram Cog	e June 30, 1 BASKETBA S AND DI S TS: TS: TS: tds s (16) Teams Expenses s and Stati ters and Gu mouncers legraph Help	400.00 217.40 3.745.89 148.24 224.62 40,000.00 974 ALL TV SBURS 	OURNAN SEMENTS 286,142.00 3.364.71 5.942.25 10,700.00 \$ 2.227.35 739.89 527.00 1.583.00 8.000.00 1.719.60 12,004.71 14,634.51 14,051.90 2.495.10 924.00 745.00 2.600.00 5.683.00 370.00 101.18 292.00 50.00	53,581.36 4ENT S
No. No. No. No. No. No. No. True B 1974 RECEI Ticket Profit Radio I Televisi DISBU Printing Trophie Postage Insuran Inciden Official Scorers Shot C Ushers Ticket Postage Insuran Inciden Meals - Coliseu Official Scorers Shot C Ushers Ticket Public Telepho Towel Additio Milk B	2286 2287 2289 2290 2291 2292 ank J STA REC (PTS Sales Sales Sales Sales and J JRSE J Sales Sale	Balance ATE D EIPT Cogram Cogr	e June 30, 1 BASKETBA S AND DI S TS: rds s (16) Teams Expenses rs and Stati ters and Gu unouncers legraph Help	400.00 217.40 3.745.89 6.49 148.24,62 40,000.00 974 ALL T4 (SBURS S  SUCS S  sticians ards sticians	OURNAN SEMENTS 286,142.00 3.364.71 5.942.25 10,700.00 \$ 2.227.35 739.89 527.00 1.583.00 8.000.00 1.719.60 12,004.71 14,634.51 14,051.90 2.495.10 924.00 745.00 2.600.00 5.683.00 370.00 101.18 292.00 50.00	53,581.36 4ENT S
No. No. No. No. No. No. No. True B 1974 RECEI Ticket Profit Radio I Televisi DISBU Printing Trophie Postage Insuran Inciden Traphie Postage Scorers Shot C Ushers Ticket Postage Meals -Coliseur Official Scorers Shot C Ushers Ticket Public Televisi Shot C Scorers Shot Scorers Shot Scorers S	2286 2287 2289 2290 2291 2292 ank 1 STA REC (PTS Sales Sales Sales Sales and IRSE J JRSE J JRSE J Sales Sale	Balance TE J EIPT EIPT Cogram	e June 30, 1 BASKETBA S AND DI IS TS: TS: TS: TS: TS: TS: TS: TS: TS: TS	400.00 217.40 3.745.89 6.49 148.24.62 40,000.00 974 ALL T4 (SBURS S  SURS S  sticians ards sticians	OURNAN SEMENTS 286,142,00 3,364,71 5,942,25 10,700.00 \$ 2,227,35 739,89 527,00 1,583,00 8,000,00 1,719,60 12,004,71 14,634,51 14,051.90 2,495,10 2,495,10 2,495,10 2,683,00 370,00 5,683,00 370,00 10,118 292,00 50,00 189,50	53,581.36 4ENT S
No. No. No. No. No. No. True B 1974 RECEI Ticket Profit Radio I Televisi DISBU Profit Profit Radio I Televisi DISBU Profit Radio I Trophie Postage Insuran Inciden Transpo Lodging Meals Colficual Scorers Shot C Ushers Ticket Public Teleph Towel Additio Miscelli Mascal Soloist Honori	2286 2287 2289 2290 2291 2292 ank J ST/ REC (PTS Sales	Balance ATE I EIPT: Cogram Cogram Care Care Care Care Care Care Care Care	e June 30, 1 BASKETBA S AND DI S	400.00 217.40 3.745.89 6.49 148.24.62 40,000.00 974 ALL T' (SBURS  STALL T' (SBURS  sticians ards sticians	OURNAN SEMENTS 286,142,00 3,364,71 5,942,25 10,700,00 \$ 2,227,35 739,89 527,00 1,583,00 8,000,00 1,719,60 12,004,71 14,634,51 14,051,90 2,495,10 924,00 745,00 2,663,00 370,00 10,18 8,000 10,18 929,00 56,83,00 10,18 929,00 10,18 12,000 10,00	53,581.36 4ENT S
No. No. No. No. No. No. No. No. No. No.	2286 2287 2289 2290 2291 STA REC IPTS Sales Sale	Balance ATE 1 EIPT: Cogram Cog	e June 30, 1 BASKETBA S AND DI IS TS: TS: TS: TS: TS: TS: TS: TS: TS: TS	400.00 217.40 3.745.89 3.745.89 148.24 40,000.00 974 	OURNAN SEMENTS 286,142.00 3.364.71 5.942.25 10,700.00 \$ 2.227.35 739.89 527.00 1.583.00 8.000.00 1.719.60 1.204.71 14,634.51 14,051.90 924.00 2.495.10 924.00 2.600.00 5.683.00 370.00 101.18 292.00	53,581.36 4ENT S

 1011. 1415.
 2.354.20

 1ce Sales Tax
 13,605.01

 lice Room Expenses
 470.32

 ansfer of Funds - Amount Transferred to
 85,879.33

 ansfer of Funds - Amount Transferred to
 220,269.63

 lance per bank statement, June 30, 1974.....\$
 357.02

 Less Outstanding Checks:
 No. 103

 No. 104
 157.02

True Bank Balance June 30, 1974 \_\_\_\_\_\_--0-

#### THE KENTUCKY HIGH SCHOOL ATHLETE FOR AUGUST, 1974

1973-74 K.H.S.A.A. RETIREMENT TRUST FUND RECE(PTS:
Balance July 1, 1973\$ 4,987.26 Transferred from K.H.S.A.A. General
Transferred from K.H.S.A.A. General Fund
Interest received from Savings & Loan
Ass'ns 486.69 Interest received from Certificates of
Deposit 2,787.22 8,273.91
Total Receipts\$ 13,261.17
DISBURSEMENTS: Insurance Premiums\$ 4,757.85
Relirement Payments 4,200.00
Helund 144./1 9,102.36
Cash Balance\$ 4,158.61 K.H.S.A.A. ASSETS:
Cash Balance—Ist Security Nat'l
Cash Balance—Ist Security Nat'l Bank & Trust Co\$ 53,581.36 Savings Certificate—Ist Security Nat'l
Bank & Trust Co 100,000.00
Toial Funds on Hand, June 30, 1974
Estimated Value of K.H.S.A.A. Building & Equipment\$291,462.90
Total K.H.S.A.A. Assets\$445,044.26
K.H.S.A.A. RETIREMENT FUND ASSETS: Cash Balance—Ist Security Nat'l Bank & Trust Co\$ 4,158,61
Bank & Trust Co\$ 4,158.61 Central Bank & Trust Co.—Certificate 12,000.00
1st Federal S. & L. Ass'n-Certificates 9,000.00
Ist Fed. S. & L. Ass'n-Savings Account 4,789.27 Ist Security Nat'l Bank & Trust Co
Savings Account 26,819.73 Second Nat'l Bank & Trust Co.—Certificate 10,000.00
Ist Security Nat'l Bank & Trust Co.—Certificate 20,000.00
Total Retirement Fund Assets \$ 86,767.61

First Fencing Champions



(Left to Right) G. Gesheimer, John Seeley, Mark Wolff, Grady Whitelaw, Nancy Jo Schmitt (Atherton), state champion team. (Inset) Judy Smlth, Seneca, girls' champion.

Mr. Bill Long of Southern Junior High School, Louisville, managed the First Fencing Championship which was held in Louisville on March 23, 1974. There were sixty participants in the cham-pionship. The results are as follows:

Team — Boys — 1. Atherton, 28; 2. Ballard, 25; 3. Seneca, 9; 4. Doss, 3; 5. Westport, 0; 6. Wag-

Goodman, 5. Spero, 6. Hamm

Sabre — 1. Seely, 2. Spero, 3. Winchell, 4. Whitelaw, 5. Lykins

Epee — 1. Wolff, 2. James, 3. Winchell, 4. Hamm, 5. Grady, 6. Allmen, 7. Lykins, 8. Reddinger

Team — Girls — 1. Ballard, 22; 2. Seneca, 10; 3. Atherton, 8; 4. Sacred Heart, 5; 5. Doss, 0;

6. Westport, 0. Foil — 1. Smith, 2. A. Mitchell, 3. Schmitt, 4. Myers, 5. C. Mitchell, 6. Gallagher

Kentucky Country Day Golfers Are Winners



(Left to Right) Charlotte Allen (Individual Winner), Stuart Crawford, Becky Graves, Jennifer Guy,

The Kentucky Country Day School won the tenth K.H.S.A.A. State Golf Tournament for Girls, held at the London Country Club, London, Ken-tucky, on May 21-22. Charlotte Allen of Kentucky Country Day was the individual winner with a score of 116.

Fifteen teams competed in the tournament, having qualified in regional competition. These teams and their scores were: Kentucky Country Day, 541; Ballard, 543; Corbin, 588; Clark County, 589; Stanford, 597; Caldwell County, 599; Oldham County, 599; Marion County, 600; Estill County, 616; Mason County, 621; St. Patrick, 643; Glasgow, 646; Shelbyville, 648; Taylor County, 693; Allen County, 693 County, 693.

Individual scores of some of the tournament leaders were:

116—Allen (Kentucky Country Day) 120—Baird (Ballard)

- 125-Powell (Clark County), Crawford (Ky. Country Day), Watson (Paul Blazer) 126—Ohr (Estill Co.)

130-Buckler (Marion Co.)

131—Tuttle (Franklin Co.) 132—Baldwin (Waggener), Rush (Tompkinsville)

133—Parker (Murray)

134—Keltner (Stanford) 135—Warford (Ballard Mem.)

#### Board Minutes—June 5, 1974

(Continued from Page Three)

stored and that he be made eligible the first semester. All members voted ave.

The Board declined to restore the eligibility of Brandon Chesser of Bishop David High School. The request being made concerned By-Law 5, Section 1, Number of Semesters. Brandon has been enrolled for 8 semesters. No action was taken because no motion was made.

The next meeting for the Board of Control was scheduled for Friday, July 26, 1974, at 10:00 A.M. at Kenlake State Park, Aurora, Kentucky.

Roy Winchester moved, seconded by Jack Fultz, that all bills of the Association for the period beginning April 1, 1974, and ending May 31, 1974, be allowed. The motion carried unanimously. There being no further business, the meeting

was adjourned.

#### Page Six

#### Sacred Heart Tennis Winners



(Left to Right) Susan Nolan and Kathy Cassidy state championship doubles team, Betsy Jones, state singles champion.

## Bowling Green Golf Team is Boys' Champion

The Bowling Green High School Golf team won the 1974 State Tournament for Boys, held at the Lindsey Golf Course, Fort Knox, on May 21-22. The Individual Tournament was held at Anderson Golf Course, Fort Knox, on May 29-30. The tournaments were managed by John Hackett of Fort Knox.

Scores of the leading teams were: Bowling Green, 636; Madisonville-North Hopkins, 643; Danville, 647; Doss, 648; Daviess County, 648; St. Mary, 651; Clark County, 655; Hopkinsville, 661; Russell, 679; Covington Catholic, 689; Corbin, 701.

## Minutes of Board Meeting

#### July 26, 1974

The Board of Control of the Kentucky High School Athletic Association met at Ken Lake State Park, Aurora, Kentucky, on Friday morning, July 26, 1974. The meeting was called to order by Vice President W. P. Wheeler at 10:00 A.M. Present were Board members Arthur Hawkins, Jack Fultz, Louie Martin, Jim Williams, George Sauer and Ray Story; Commissioner J. B. Mansfield and Assistant Commissioners Tom Mills, Louis Stout and Billy V. Wise. The Invocation was given by W. P. Wheeler.

Jack Fultz moved, seconded by Arthur Hawkins, that the reading of the minutes of the last meeting be waived, since members of the Board had received copies of the minutes. The motion carried unanimously.

Mr. Wheeler welcomed George Sauer and Ray Story as new members of the Board, and called for the election of Board officers for 1974-75. Jim Williams moved, seconded by Arthur Hawkins, that W. P. Wheeler and Louie Martin be elected respectively President and Vice President of the Board of Control by acclamation. The motion was carried unanimously.

President Wheeler welcomed Mr. J. D. Ray-burn and Coach Cal Luther of Murray State to the meeting. Coach Luther extended a welcome to the Board of Control, on behalf of Murray State and and spoke briefly on the facilities at Murray and expressed the desire to host a state athletic event, Mr. Rayburn invited members of the Board of Control and their families to a picnic on Saturday evening. President Wheeler thanked them for their interest in the Kentucky High School Athletic Association and they departed.

Mr. Mansfield explained that two members of the Board had accepted positions outside the Re-gion they were elected to represent, thereby creating two vacancies on the Board. He stated that an election was now being conducted as outlined in Article IV, Section 2, of the Constitution and By-Laws. The vacancies exist in Sections 1 and 5.

In the absence of Director Frank Simpson, Board delegate to the recent National Federation Meeting, Mr. Mansfield read his written report on the meeting to the Board. Mr. Simpson also expressed his gratitude for having had the opportunity to serve the Board as President during the past year.

President Wheeler also reported to the Board on the National Federation Meeting and expressed his appreciation to the Commissioner and his Assistants for their help in hosting the meeting.

The Commissioner made a report on Association receipts and disbursements during the 1973-74 year and presented copies of the proposed 1974-75 budget to the Board for consideration. Following the discussion Jack Fultz moved that the 1973-74 audit report and the proposed budget for 1974-75 be approved. Louie Martin seconded the motion and all members voted aye. A com-plete audit will appear in the August issue of the ATHLETE.

President Wheeler appointed the following Committees:

Policy Committee: Chairman Jack Fultz, Frank Simpson, Jim Williams

Trophy Committee: Chairman Arthur Hawkins, Jim Williams, Tom Mills

Retirement Committee: Chairman Louie Mar-

tin, Arthur Hawkins, Ray Story Appeals Committee: West-Chairman Frank Simpson, Ray Story, George Sauer and the elected representative from Regions 1 and 2. East — Chairman Jack Fultz, Arthur Hawkins, Louie Martin, Jim Williams and the elected representative from Region 9 and 10.

Basketball Study Committee: Chairman Ray Story, Frank Simpson, Arthur Hawkins and the first and second Region Representative. Other non-Board members will be added.

Football Study Committee: Chairman Jim Wil-liams, George Sauer, Louie Martin, Jack Fultz and representative from Regions 9 and 10. Other non-Board members will be added later.

The Commissioner presented the following eligibility cases to the Board for possible reinstatement:

1. Robert Happy Osborne, a student at Lynch High School who is ineligible under By-Law 5, Section 4, Preceding Semester Rule. Following presentation of the facts in this case, George Sauer moved, seconded by Louie Martin, that the Board declare this student eligible to participate in sports at Lynch High School during the 1974-75 school year. All members voted aye.

2. Gary Caton, a senior at Harrodsburg who is ineligible under By-Law 6, Section 1. The Board failed to take the necessary action to restore this student's eligibility after hearing the facts in the case. It did for lack of a motion for reinstatement.

3. Kevin Stump, a student at Paul Blazer High School, who is ineligible under By-Law 6, Section

(Continued on Page Ten)

### KENTUCKY HIGH SCHOOL TRACK MEET-CLASS A GIRLS

Bowling Green, Kentucky, May 24-25, 1974 Trigg County High School Track Team—K.H.S.A.A. Champion 1974



(Left to Right) Front Row: Regina Kirby, Theresa Kirby, Martha Wilkerson, LaDonna Diggs, Second Row: Coach Brenda Thomasson, Jeanetta Sholar, Francies Mayes, Dora Thompson, Kathy Hancock, Delores Radford, Martha Crump, Katherine Holt, Coach Jim Wallace.

#### 50 Yard Hurdles-

- Jones, Ft. Campbell
   Richardson, Bath Co.
   Mayes, Trigg Co.
   Williams, Green Co.
   Utz, Bellevue
- - Time-7.2

Time-26.7

#### 80 Yard Hurdles-

- Yard Hurdles— 1. Jones, Ft. Campbell 2. Mayes, Trigg Co. 3. Richardson, Bath Co. 4. Park, Villa Madonna 5. Compton, Raceland Time-10.9

- 100 Yard Dash— 1. Brown, Mercer Co. 2. White, Georgetown 3. Bush, Owen Co. 4. Wilder, Corbin 5. Williams, Paintsville Time-11.3

#### 220 Yard Dash-

- Wilder, Corbin
   Travis, Carroll Co.
   Diggs, Trigg Co.
   Klare, Bellevue
   David, Paris

#### 440 Yard Dash-

- 1 Yard Dash— 1. Crooks, Paris 2. Ferrell, Madison 3. Baker, Russellville 4. Wright, Dayton 5. Kirby, Trigg County Time-59.1

#### 880 Yard Run-

- Yard Run—
   White, Georgetown
   Friley, Catlettsburg
   Wright, Dayton
   Crump, Trigg Co.
   Hamblin, Williamsburg Time-2:27.1
- Mile Run-

  - Nugent, Hancock Co.
     Porter, Owen Co.
     Edwards, Green Co.

4. Reidford, St. Mary 5. Sayers, Bardstown Time-5:42.6 Nugent set a new state record in this new event with her lime of 5:42.6.

Time-51.4

Time-1:48.5

Time-1:54.1

#### 440 Yard Relay-

- Trigg Co.
   Paris
   Barren Co.
   Bath Co.
   Bellevue
- 880 Yard Relay-
  - Trigg Co.
     Mercer Co.
     Paris

  - Bellevue
     Madison

#### 880 Medley Relay-

- 1. Paris 2. Russellville 3. Lexington Catholic 4. St. Camillus
- 5. Owen Co.

- - Time-4:18.9

#### Shot Put-

- ot Put— 1. Parrish, Henry Co. 2. James, Park City 3. Ball, Williamsburg 4. Chenault, Madison 5. Raines, Dayton Distance-35'11½"

- Discus— 1. Ball, Williamsburg 2. Parrish, Henry Co. 3. Camp, Ft. Campbell 4. Bell, Hancock Co. 5. Belcher, Paintsville Distan

  - - Distance-110'8"

#### High Jump-

- Yates, Ballard Memorial
   Warren, Lexington Catholic
   Jones, Ft. Campbell
   Crooks, Paris
   Storms, Dawson Springs

- - Height-5'1"

#### Long Jump-

- Travis, Carroll Co.
   Jones, Ft. Campbell
   White, Georgetown
   Crooks, Paris
   Wilder, Corbin

- - Distance-17'6%"

#### TOTAL POINTS

Trigg County	28
	24
Parls Fort Campbell	22
Georgetown	13
Bollowia	12
Bellevue Mercer County	10
	10
Carroll County	10
Williamsburg Henry County	
Henry County	10
Bath County	9
Corbin	9
Owen County	8
Hancock County	8
Russellville	7
Madison	7
Dayton	7
Lexington Catholic	8877777
Ballard Memorial	8
Green County	5
Providence	Ă.
Catlettsburg	Ā
Park City	Ā
Park City Barren County	3
Harrodsburg	5
St. Camlllus	5
Villa Madonna	- 5
	5
St. Mary	854443222221
	- 1
Dawson Springs	4
Bardstown	1
Raceland	1

- Mile Relay— 1. Bellevue 2. Providence 3. Trigg Co. 4. Harrodsburg 5. Dayton

Page Eight

#### KENTUCKY HIGH SCHOOL TRACK MEET—CLASS AA BOYS

Bowling Green, Kentucky, May 24-25, 1974 Owensboro High School Track Team-K.H.S.A.A. Champion 1974



(Left to Right) Front Row: E. Tichenor, D. Bates, T. Bissmeyer, R. Smith, B. Mahoney, B. Haynes, A. Baize, T. Bennett, T. Potts, J. Sadler, M. Settler, J. Jones. Second Row: D. Crump, B. Bell, P. Hagan, G. Finnel, D. Robinson, J. Mellay, S. Ashby, J. Miller, S. Farmer, M. Purdy, J. Greer, D. Taylor. Third Row: Ass't. Coach D. Schmied, R. Howard, J. Murphy, C. DeLacey, K. McKenzie, W. Hinton, M. Greentield, S. Majors, R. Frederick, C. Waltrip, H. Trogdlen, C. Kimbell, J. Ezell, Coach T. Wigton.

#### 100 Yard Dash-

- Yara Dasu—
   Mitchell, Tates Creek
   Johnson, Lafayette
   Combest, Henderson Co.
   Greer, Owensboro
   Allen, Elizabethtown Time-9.8

#### 220 Yard Dash-

- 1. Mitchell, Tates Creek 2. Combest, Henderson Co. 3. Allen, Elizabethtown

- Ellington, Ft. Knox
   Fronmeyer, Campbell Co.
- Time-22.1

#### 440 Yard Dash-

- Combest, Henderson Co.
   Collins, Scott Co.
   Allen, Elizabethtown
   Wilson, Tates Creek
   Hank, Paducah Tilghman Time-49.8

#### 880 Yard Run-

# Yard Run-1. Jones, Owensboro 2. Trogdlen, Owensboro 3. Fisher, Pendleton Co. 4. Murray, Highlands 5. Harris, Franklin-Simpson Time-1:55.6

#### Mile Run-

- 1. Miller, Owensboro
- Trogdlen, Owensboro
- Dependorock, Boone Co.
   Fifer, Bryan Station
   Clouse, Shelby Co. Time-4:22.7

#### 2 Mile Run-

- Aile Run—

   1. Miller, Owensboro

   2. Cook, Franklin Co.

   3. Moorman, Daviess Co.

   4. Clouse, Shelby Co.

   5. Morgan, Oldham Co.

   Time-9:23.2

#### 120 Yard High Hurdles-

- Ellington, Ft. Knox
   Douglas, Daviess Co.
   Ingram, Bryan Station
   Wright, Highlands
   Stroder, Paducah Tilghman Time-14.1

#### 180 Yard Low Hurdles-

- 1. Ellington, Ft. Knox
- Jones, Lafayette Douglas, Daviess Co. Delvizis, Boyd Co. 3.
- 4. Delvizis, Boya Co. 5. Ingram, Bryan Station Time-19.7

#### 880 Yard Relay-

- 1. Lafayette 2. Tates Con
- Latayette
   Tates Creek
   Bullitt Central
   North Hardin
   Hopkinsville

- Time-1:28.3

Lafayette set a new state record in Discus-this event with their time of 1:28.3. Discus-

#### Mile Relay-

- 1. Tates Creek 2. Bryan Station

- Henderson Co.
   Paducah Tilghman
   Hopkinsville

## Time-3:19.2

- Tates Creek set a new state record in this event with their time of 3:19.2.
- Shot Put-
  - 1. Griffis, Somerset

  - Jefferson, Bryan Station
     Woester, Campbell Co.
     Schaper, Covington Catholic
     Shidal, Paducah Tilghman Distance-55'4½
- High Jump-

  - Slaughters, Henderson Co.
     Samokar, Henry Clay
     Nash, Shelby Co.
     Stroder, Paducah Tilghman
     Taylor, Bryan Station Height-6'4"

#### Pole Vault-

- Decoussin, Daviess Co.
   Finley, Harrison Co.
   Wilce, Tates Creek
   Brown, Henderson Co.
   Gundlach, Shelby Co. Height-12'6"

#### Long Jump-

1. Jones, Lafayette

- 2. Logan, Knox Central

- Logan, Knox Central
   Millay, Owensboro
   Mayes, Paducah Tilghman
   Wilson, Lloyd Memorial Distance-22'2'2'/2"

Distance-46'111/2"

322222211

#### Triple Jump-

5.

- Jones, Lafayette
   Hagan, Bryan Station
   Jones, Paducah Tilghman
   Owens, Marion Co.
   Taylor, Oldham Co

Bennett, Russell
 Hayes, Elizabethtown
 Shidal, Paducah Tilghman
 Mullen, Henderson Co.
 Wower, Barra Co.

TOTAL POINTS

 Owensboro

 Tates Creek

 Lafayette

 Henderson Co.

 Bryan Station

 Daviess Co.

 Paducah Tilghman

 Fr Kory

Ft. Knox \_\_\_\_\_

Knox Central Pendleton Co. Bulliti Central Boyd Co. Covington Catholic

-------

Marion Co. Franklin-Simpson Lloyd Memorial

Hopkinsville Oldham Co.

Shelby Co. \_\_\_\_\_ Somerset


Somersei Russell \_\_\_\_\_\_ Boone Co. \_\_\_\_\_\_ Campbell Co. \_\_\_\_\_ Franklin Co. \_\_\_\_\_\_ Henry Clay \_\_\_\_\_ Highlands \_\_\_\_\_\_ Scott Co.

Weaver, Boone Co. Distance-150'1"

Page Nine

#### KENTUCKY HIGH SCHOOL TRACK MEET—CLASS A BOYS

Bowling Green, Kentucky, May 24-25, 1974 Paris High School Track Team-K.H.S.A.A. Champion 1974



(Left to Right) Front Row: C. Wass, M. Kenney, K. Fitzwater, B. Bussell, W. Wilder, K. Stiles, V. Hawkins. Second Row: Coach J. Shipp, R. Smith, W. Davis, M. Woods, S. Hawkins, J. Fomas, D. Thomas, R. Smith, T. Parsons, O. Cosby, E. Young, R. Ransom, M. Garrard, E. Johnson, R. Crumble.

#### 100 Yard Dash-

- Hawkins, Mt. Sterling
   Hodge, Bath Co.
   Stephens, Mt. Sterling
   Norris, Cumberland Co.
   Williams, Todd Central Tlme-9.8

#### 220 Yard Dash-

- 1. Hawkins, Mt. Sterling 2. Hodge, Bath Co. 3. Smith, Paris 4. Stevens, Mt. Sterling 5. Thomas, Paris

#### Time-22.5

440 Yard Dash-

- 1. Smith, Paris 2. Harris, Green Co.
- Tinsley, Crittenden Co.
   Watson, Heath
   Belcher, Bath Co.
- - Time-51.8

#### 880 Yard Run-

- Willoughby, Crittenden Co.
   Thomas, Paris
   McDowell, Carroll Co.
   Dunaway, Ky. Country Day
   Jones, Ft. Campbell Time-1:58.3

#### Mile Run-

- 1.
- 2. 3.
- Baker, Providence Durbin, St. Mary Pence, West Hardin Thomas, Paris McGuffin, West Hardin
- Time-4:29.7

#### 2 Mile Run-

- Mile Hun—

   1. Baker, Providence

   2. Durbin, St. Mary

   3. Nichols, Harrodsburg

   4. Williams, Frankfort

   5. Sebastian, West Hardin Time-9:44.9

#### 120 Yard High Hurdles-

- Catlett, Frankfort
   Rambicure, Lexington Catholic
   Curtis, Fulton

- Baumann, Dayton
   Richardson, Russellville
- Ume-15.0

#### 180 Yard Low Hurdles-

- Rambicure, Lexington Catholic
   Norris, Cumberland Co.
   Catlett, Frankfort
   Carbon Reith Co.

- Garner, Bath Co. Wallace, Fort Campbell
- Time-20.7

#### 880 Yard Relay-

- 1. Mt. Sterling 2. Ft. Campbell
- Bath Co.
   Todd Central
   Trigg Co.

#### Mile Relay-

- 1. Paris 2.
- Ft. Campbell Crittenden Co. 3.
- Green Co. Dayton 5.

#### Shot Put-

- Mullins, Berea
   Jones, Bath Co.
   Gividen, Henry Co.
   Bushong, Tompkinsville
   Berry, Berea
- - Distance-51'1/2"

- High Jump— 1. Lynch, Edmonson Co. 2. Slaughter, Edmonson Co. 3. Blanton, Mt. Sterling
  - Blanton, Mary
     Davis, Paris
     Shoulta, St. Mary Height-6'2"

#### Pole Vault-

- le Vaur-1. Roach, Trigg Co. 2. Volter, Dayton 3. Phillips, Boyle Co. 4. Brown, Williamsburg 5. Dohring, Ft. Campbell Height-11'6"

#### Long Jump-

4.

5.

- 1.
- 3.
- Norris, Cumberland Co. Bianton, Mt. Sterling Dumbar, Ky. Country Day Curtis, Fulton Cosby, Paris
  - - Distance-22'0"

3315 3235

21

12

10

3332

#### Triple Jump-

- Smith, Parls
   Norris, Cumberland Co.
   Blanton, Mt. Sterling
   Cosby, Parls
   Curtis, Fulton
- - Distance-43'3½"

#### Discus-

Time-1:32.3

Time-3:29.7

- Mitchell, Park City
   Gividen, Henry Co.
   Jones, Bath Co.
   Steely, Williamsburg
   Mullins, Berea Distance-140'6%"

TOTAL POINTS

Paris Mt. Sterling \_\_\_\_\_\_ Bath Counly \_\_\_\_\_ Cumberland Co. \_\_\_\_\_\_

Crittenden Co. Fi. Campbell Frankfort Edmonson Co. Lexington Catholic St. Mary Berea Henry Co. Trigg Co. Trigg Co. Green Co. Park City Fulton

 Park City

 Fulton

 Ky. Country Day

 West Hardin

 Boyle Co.

 Todd Central

 Carroli Co.

 Hartodsburg

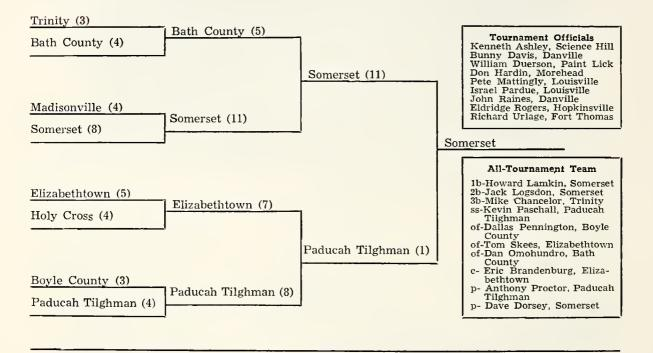
Heath Tompkinsville Russellville

Providence Crittenden Co.

#### Kentucky High School Baseball Tournament

#### Morehead State University, Morehead, Kentucky

#### June 3-6, 1974



# BOARD MINUTES July 26, 1974

#### (Continued from Page Six)

1. No action was taken by members of the Board to restore this student's eligibility as no motion to do so was made by any member.

4. James Young moved into the Pulaski County School district but chose to attend Somerset High School. Based upon the fact that the Pulaski County Board of Education and the Somerset Board of Education have an agreement on exchange students in this area, Louie Martin moved, seconded by Jack Fultz, that James Young be declared eligible to participate in sports at Somerset High School during the 1974-75 school year as he had a choice of either school. The motion carried.

Commissioner Mansfield presented a request from the principal and athletic director of Henderson County High School that golf be changed from a spring to a fall sport. The Commissioner was instructed to conduct an opinion poll of all participating schools and report the results to the Board.

Tom Creamer and Roy Winchester expressed their appreciation for having had the opportunity to serve on the Board of Control and pledged their future support for its continued success. Mr. Creamer resigned as a member of the Board when he accepted the position of Basketball Coach at Danville High School. Mr. Winchester's term expired on June 30, 1974.

The next meeting date for the Board was scheduled for 9:00 A.M., Saturday, September 28, 1974, at the K.H.S.A.A. Building in Lexington.


Jim Williams moved, seconded by Jack Fultz, that all bills of the Association for the period beginning June 1, 1974, and ending June 30, 1974, be allowed. The motion was carried unanimously.

There being no further business the meeting was adjourned.

### Forty-first Annual Kentucky High School Tennis Tournament-Boys

Lexington, June 7-8, 1974


#### SINGLES



## Fifteenth Annual Kentucky High School Tennis Tournament-Girls

#### Lexington, June 7-8, 1974

#### SINGLES



#### DOUBLES

	SEMI- FINALS	FINALS	
Sacred Heart Academy	Sacred Heart		
Villa Madonna Academy	Academy 6-0; 6-1	Sacred Heart Academy	
Russellville	Russellville	6-0; 6-0	
Model	5-7; 7-6; 6-3		Secred Heart Academy
Mayfield	Mayfield		6-1; 6-3
Angeli Merici	6-4; 6-2	Henry Clay	
Shelby County	Henry Clay	6-2; 6-1	1
Henry Clay	6-0; 6-3		

CENT

Page Thirteen

Time-49.4

Time-1:44.5

Time-1:51.2

Time-4:02.0

Time-1:30.3

Time-3:25.5

Distance-56'9"

Height-6'6"

Height-12'6"

#### KENTUCKY HIGH SCHOOL TRACK MEET — CLASS AA GIRLS Paducah Tilghman High School Track Team-K.H.S.A.A. Champion 1974 Bowling Green, Kentucky, May 24-25, 1974 50 Yard Hurdles— 1. Hightower, Ft. Knox 2. Wilson, Madisonville 3. Lynn, Paducah Tilghman 4. Keegan, Boone County 5. Handley, LaRue County Time 5. Peck, Russell County Distance-18'4" 5. Meker, Boone County Time-5:23.2 Moore set a new state record in this new event with her time of 5:23.2. ...Graham set a new state record with her distance of 18'4". 440 Yard Relay-High Jumpgh Jump— Murphy, Newport Tolle, Harrison County Beals, Apollo Graham, Fleming County Tersalinna, Tates Creek Distler, Clark County Height-5'3" 1. Lafayette 2. Owensboro 3. Paducah Tilghman 4. Dixie Heights 5. Blazer

Murphy set a new state record with her height of 5' 3".

TOTAL POINTS

ng Jump-1. Graham, Fleming County 2. Harris, Franklin-Simpson 3. Meade, Paducah Tilghman 4. Pietramtone, Henderson County

Long Jump-

# Time-6.9 Time-6.9 Hightower set a new state record with her time of 6.9. 80 Yard Hurdles— 1. Hightower, Ft. Knox 2. Wilson, Madisonville 3. Harris, Franklin-Simpson 4. Saunders, Lafayette 5. Dreyer, Dixle Heights Time-10.6

- - Time-10.6

- 100 Yard Dash— 1. Blackburn, Lafayette 2. Reid, North Hardin 3. Cargole, Breckinridge Co. 4. Hughes, Campbell County 5. Ridgeway, Paducah Tilghman Time-10.8

#### 220 Yard Dash-

- Yard Dash—
   Reid, North Hardin
   Smotherman, Franklin Co.
   Thomas, Blazer
   Ridgeway, Paducah Tilghman
   Theis, Highlands

  - Time-25.9

#### 440 Yard Dash-

- 1. Shannon, Paducah Tilghman 2. Utz, Boone County
- 2. Utz, Boone County 3. Theis, Highlands 4. Thomas, Blazer 5. Marsh, Harrison County Time-58.0

- 880 Yard Run-

- Moore, Franklin County
   Zembrandt, Boone County
   Jones, Shelby County
   Butler, Christian County
   Morris, Apollo
- - Time-2:19.9
- Mile Run-

  - Moore, Franklin County
     Witt, Bourbon County
     Morris, Apollo
     Davidson, Daviess County
- Leavelle, Atherton
   Dolson, Ballard
   Evans, Manual
- Time-4:15.0

#### 2 Mile Run-

- Dawkins, Westport
   Dawkins, Westport
   Kenny, St. Xavier
   Colemans, Ballard
   Greschel, Fairdale
   Dunlap, Stuart
- Time-9:28.5
- 120 Yard High Hurdles-

  - Johnson, Eastern
     Triplett, Manual
     Leavell, Flaget
     Mattingly, Southern
     Zagorski, Ballard

#### 180 Yard Low Hurdles-

- 1. Johnson, Eastern 2. Kennedy, Thomas Jefferson 3. Triplett, Manual 4. Nix, St. Xavier 5. Hardin, Central

Time-148

Time-20.0

## 880 Yard Relay-

- 1. St. Xavier 2. Male
- 3.
- Manual Westport

5. Valley

Mile Relay— 1. St. Xavier 2. Male

Eastern
 Trinity

5. Stuart

1. Towns, Male 2. Alvey, Doss 3. Ratliff, Moore 4. Carter, Western 5. Smith, Male

Heissler, Iroquois
 Dalton, Waggener
 Stephens, Male
 Flannigan, Ballard

Poling, Ballard
 Allgeier, Durrett
 Sexton, Eastern
 Wolfe, Stuart
 Foley, Butler

High Jump— 1. Smith, Central

Shot Put-

Pole Vault-

Shot Put-

Discus-

Doyle, Hopkinsville
 Hawkins, Harrison County
 Hamilton, Paducah Tilghman
 Holmes, North Hardin
 Coconougher, Washington Co. Distance-118'1'4

Boone County set a new state record with their time of 4:02.0.

of Pui— 1. Hamilton, Paducah Tilghman 2. Patrick, Boyd County 3. Wheeler, Boyd County 4. Coates, Madisonville 5. McKay, Marion County Distance-40'1"

Lafayette set a new state record with their time of 49.4. 880 Yard Relay—

Lafayette
 Lafayette
 Paducah Tilghman
 Christian County
 Dixie Heights
 Boyd County

880 Yard Medley Relay-

1. Fleming County 2. Paducah Tilghman 3. Christian County 4. Dixie Heights 5. Fort Knox

Mile Relay— 1. Boone County 2. Franklin County 3. Harrison County

Owensboro
 Shelby County

# TOTAL POINTS Paducah Tilghman 35 Franklin County 20 Lafayette 20 Boone County 17 Fleming County 141/2 Fori Knox 13 Harrison County 12 Motion Hlardin 12 Madisonville 10 Boyd County 8 Franklin.Simpson 7 Dixle Heights 7 Apollo 61/2 Newport 6 Owensboro 6 Highlands 4 Bourbon County 2 Mashington County 2 Henderson County 1 Hartiso County 1 Lafaue County 1 Lafaue County 1 Marison County 1 Lafaue County 1 Mation County 1 Lafue County 1 Mation County 1 Lafue County 1 Mation County 1 Mation County 1 Lafu KENTUCKY HIGH SCHOOL TRACK MEET—CLASS AAA BOYS St. Xavier High School Track Team-K.H.S.A.A. Champion 1974 Louisville, Kentucky, May 24-25, 1974

- Yard Dash—

   Perciful, St. Xavier
   Drake, Flaget
   Hill, Thomas Jefferson
   Snyder, Trinity
   Ruemmele, Waggener
   Tir

  - Time-10.2

#### 220 Yard Dash-

- Yard Dash— 1. Perciful, St. Xavier 2. Drake, Flaget 3. Judak, Ballard 3. Ruemmele, Waggener 5. Johnson, St. Xavier Time-21.9

#### 440 Yard Dash-

- Hill, Thomas Jefferson
   Pendleton, Male
   Crick, St. Xavier
   Rowan, Valley
   Gerding, Trinity

- 880 Yard Run— 1. Buechler, St. Xavier 1. Hill, Thomas Jefferson 3. Long, Male 4. Sensenbrenner, Westport 5. Non Treibty.

  - 5. Noe, Trinity Time-1:56.3

Time-48.0

- Mile Run-

  - 1. Buechler, St. Xavier 2. Noe, Trinity

#### Page Fourteen

# THE KENTUCKY HIGH SCHOOL ATHLETE FOR AUGUST, 1974 Westport Central Waggener Bishop David Moore Doss Durrett Iroquois Lotforcontorre

Jeffersontown

10765544444333222110

P11003101000200860011111210001000230000011010302101001010100000013000000040110

-------

\_\_\_

......

own \_\_\_\_\_

- Long Jump— 1. Packer, Flaget 2. Caulfield, Jeffersontown 3. Hayden, Bishop David 4. Hagan, St. Xavier 5. McMurray, Manual Distance-Distance-22'5"

- Triple Jump---1. McNarry, Male 2. Gully, Flaget 3. Johnson, Eastern 4. Hayden, Bishop David 5. Brazley, Seneca Distance-42'5''
- Discus-1. Towns, Male

- Keene, Trinity
   Purcell, Flaget
   Perdue, Moore
   Carter, Western

- Distance-148'2"

#### TOTAL POINTS

		Siuari
St. Xavier	48	Atherion
Male	36	Valley
Flaget	94	Western
	21	Fairdale
Thomas Jefferson	17	Southern
Ballard	16	Butler
Trinity		
trimity	1.0	
Manual	12	Pleasure Ridge Park

# Member Schools in Basketball, 1973-1974 Officials' Ratings on Sportsmanship of K.H.S.A.A:

SCHOOL	C	OACH	[		CRC	DWD				TE	٩M	
	Е	G	F	Р	E	G	F	Р	E	G	F	
Adair County	15	15			25	9	1 5		22	12 20 13 16		
	10	19	73	4 2 3 3 2 0	25 11	[ 17	4	2 2 1 3 3 0	9	20	2 4 4	
Ahrens Voc. Tech.	26 38	10	1 0	0	22 30 30	13 26 20 17	0	1	19 43	13		
		19	6	3	30	26	10	0	43	16	7	
Allen County Anderson County Annyille Inst	32	18	44	3	30	20	4	3	27	17 14	10	
Anderson County	31 25	11	4		25 25 17	17		3	32 22 21 29 30		1 2 1 2 6	
Apollo	25 20	3 14	2 5 2 3 4 7 1		20	<b>4</b> 19		1	24	6 18	1	
Atherton	32	14	2	2	27	11	Ē	17	29	19		
Auburn	37	10	3	1 5	32	14	1 3	i	30	14	6	
Augusta	31	9	4	2 2 0 1 8	27 32 28 14	14 12 27 10	5 3 5 7	Ō	29 21 22 25	12		
Ballard	$\frac{21}{21}$	23	7	8	14	27	17	11	21	12 31	4 5 1 1 7 3 1 3 2 6 5 4 7 2 8	
Ballard Ballard Memorial	21	4	1	3	12	10	6	1	22	6		
Barbourville	24	18	2	0	24	18		Ō	25	18		
Bardstown	28	10	6	0	26 26	7	6	5 2 1 1	23	6		
Barren County	23	12	0	4		10	$\begin{array}{c} 1\\ 2\\ 3\\ 6\end{array}$	2	21	9	3	
Bath County	41 18	79	$\frac{1}{4}$		41	6 7	4		42 18	7 10	5	
Beechwood Belfry	24	5	0	2	20 18	6	6	i	21	10	2	
Bell County	12	15		í	14	14	ı ĭ	ō	10	12	i i	
Bellevue	38	6	$\begin{array}{c}1\\3\\2\end{array}$	Ô	26	14 15 14	6	ŏ	25	16	Š	
Benton	26	ĬĞ	$\tilde{2}$	1	26 19	14	2	ŏ	20	10	4	
Berea Comm,	26	10	10	ī	29	- 9	9	0	26	12	7	
Beth Haven	6	1	3	Ō	29 6	9 2 6	1	1	4	3 8	2	
Bethlehem	32	10	5	1	39	6	$\begin{array}{c}1\\3\\8\end{array}$	0	32			
Betsy Layne	33	8	14	4	29	22 17 12 13	8	01	36	10	13 5 5 3 4	
Bisnop Brossart	28	14	5	0	25 13 32 35	17	4	1	23 16	19	5	
Bishop David	16	10	6 2 2 6		13	12	7 8 3	1	16	11 17	2	
Bourbon County	$\frac{41}{36}$	10 9	2		32	13	2	Ō	04	6	3	
Bowling Green	27	10	6	1	20	10	4	1	34 37 27	12	4	
Boyd County	22	6	9	3	29 25	9 10 5	Ī	i	22	13 5	11	
Boyle County	35	8 I	2	2	31	12	2	$\hat{2}$	22 27	12	15	
Berea Comm, Beth Haven Bethlehem Bishop Brossart Bishop David Boone County Bowling Green Boyle County Boyle County Bracken County Bracken County	46	10	2	Õ	38	15	25	ō	42	12	4	
	27	16	$\frac{2}{3}$	2	29	15 18	15	0	42 28 24	12 12 16	543174666730203	
Breckinridge Co.	25	13	1	1	22	13		0		15		
Bremen	15	17	4	1	6	23	8	0	9	21	7	
Bryan Station	37	5	4	0	35	7	4	0	35 18	7	4	
Buckhorn Bullitt Central	19 20	13 23	4	1 4	16	13	8	0	18	12 18	6	
Burgin	40	11	3	<b>4</b>	12 36	19 16	11	8 0	25 31	16	6	
Burnside	43	ii	3 2 4	ŏ	36	12	7	ŏ	35	12	7	
Butler	28	10	3	ŏ	22	12 13	6	ŏ	26	12 17 21 21	3	
Butler County	24	11	ĭ	20	22 17	17	3	ĭ	18	17	Ō	
Butler County Caldwell County	23	15	$\frac{1}{3}$		16	22 18	2	1	18 18	21	2	
Calloway County Campbell County	$\frac{21}{20}$	9	3	0	12	18	28	$\frac{1}{1}$	10	21	0	
Campbell County	20	16	4	0	17	14	8		19	17		
Campbellsville Caneyville	32	6	3	0	30	9 24 16	2	0	28 22 27 24 31	7	5	
Caneyville Carlisle County	18 37	25 17	5 1	2 0	22	24	2	$\frac{2}{4}$	22	25 25 12 22	2	
Carr Creek	20	15	3	ŏ	23 20	13	$\frac{12}{4}$	1	21	19	3	
Carroll County	39	14	1	ŏ	25	24	4	ō	31	22	ñ	
Carroll County Casey County	$\frac{27}{20}$	7	5	ŏ	23	24 12 8	4	ŏ	29	8	2	
Callettsburg	20	10	2	ĭ	20	18	5	ŏ	21	9	$\overline{2}$	
	26	8	1	3	26	10	2	Ŏ	24	10	4	
Central	20	11	2		15	16	4 5 2 2 6	0	21	11	1	
Central Central City Chandler's Chapel Christian Co	24	7	1	0	20 22 22	6	6	0	19	11	52320224 412630	
Christian Co	$\overline{24} \\ 27$	18	2	1	22	18	3	2 1 2 2 0	22	17	6	
Clarkson	18	7 14	2 2	0	22 22	12 12	$1 \\ 0$	- 1	24 23	9 12	2	
Clarkson Clay County Clinton County Combs Memorial	22	20	6	1 5 5	22	12	6	2	23	20	8	
Clinton County	$\overline{22}$ 11	14	11	5	19	21 14	6 I	2	19	20 10	9	
Combs Memorial	16	14 17	4	4	25	13	3 I	- ō	21	15	95	
Conner	28	11	1 (	0	25 17	9	11 I	3	23 19 21 19 19 17	14	7	
Corbin	18	12 12 16	0 (	0	15	9 12 15	1	2 (	17	11 (	23	
Cordia	17	12	4	0	13 15	15	5	0	17	13		
Covington Cath. Covington Latin	23 21	16	1	0	15	19	6	0	22	12	6	
Crab Orchard	21 34	5 15	3 7	0	23	4	2	Q	19	.7	3	
Crab Orchard Crittenden Co	26	15	3	4	25 26	17 15	9 3	5	22 19 25 26	17	11	
Cuba	13	19	5	1	6	26	5	1	11	14	5	
Cumberland	16	10	3533	$     \begin{array}{c}       1 \\       2 \\       1 \\       2 \\       1     \end{array} $	17	10	3	1 1 1	17	14 23 12	1	
Cumberland Co.	32	8	3	ī	28	14	Ĭ	i	17 31	9	5 3 1 4	
									,	- 1		

# THE KENTUCKY HIGH SCHOOL ATHLETE FOR AUGUST, 1974

Page Fifteen

SCHOOL         E         G         F         P         E         G         F         P         E         G         F         P           Davies         20         10         12         13         14		С	OACH	I		CRC	DWD				TE	AM	
Jawoon Spring         11         22         10         11         23         25         8         4         22         14         1         14           Decking         25         17         0         5         25         11         <	SCHOOL	E	G		Р	Е	G	F	Р	Е	G	F	
Jawoon Spring         11         22         10         11         23         25         8         4         22         14         1         14           Decking         25         17         0         5         25         11         <				3	0			4		35 19			
$ \begin{array}{c c c c c c c c c c c c c c c c c c c $	Dawson Springs			1 10		20		1 8 1		23	23		1 1
Drive relights         S3         0         3         1         202         19         4         2         27         13         4         0           Darkerboro         33         14         2         14         15         14         15         14         15         14         15         14         15         14         15         16         16         15         15         15         16 <th16< th="">         16         16</th16<>	Deming	22	8	j 9 .	2	26	į 12	1 3 1	0	1 26	13	į 1	1 1
Derton	DeSales					1 25							
$\begin{array}{c c c c c c c c c c c c c c c c c c c $	Dorton	34		į 6	i u	22	12	i 10 j	1	23	12	j 10	1 0
Duroni, Manual         25         1         4         0         20         1/2         1         0         28         1         0         28         1         0         28         1         0         28         1 <th1< th="">         1         1         1</th1<>	Doss	28	1 11	6	1	21	13			22		1 9	į 0
$ \begin{array}{c c c c c c c c c c c c c c c c c c c $	auPont Manual				i 0								1 0
$ \begin{array}{c ccccccccccccccccccccccccccccccccccc$	Earlington	30	14	1 10	6	23	1 27	i 9 i	1	i 31	18	10	1 1
$\begin{array}{c c c c c c c c c c c c c c c c c c c $	East Hardin	37	10	1 1	Ŭ	35	8	1 5 1	0	35	8	5	i u
$\begin{array}{c c c c c c c c c c c c c c c c c c c $	Eastern				$\frac{2}{1}$	23		4		28			
Setuil County         23         13         5         3         26         14         3         3         30         11         4         6           Deban         71         2         2         11         4         3         3         30         11         4         30         30         11         50         30         10         3         00           Earl dag         71         4         1         30         11         15         10         230         11         50         12         16         1         12           Fair dag         22         11         4         1         100         19         2         0         22         16         1         12         13         13         14         14         15         7         13         14         14         13         14         14         13         14         14         15         13         14         14         15         13         14         14         14         14         14         10         13         14         14         14         14         14         14         14         14         14         14	Elizabethtown	25	j 5	2	i 0	25	i 6i	1 1	0	24	4	4	i 0
Setuil County         23         13         5         3         26         14         3         3         30         11         4         6           Deban         71         2         2         11         4         3         3         30         11         4         30         30         11         50         30         10         3         00           Earl dag         71         4         1         30         11         15         10         230         11         50         12         16         1         12           Fair dag         22         11         4         1         100         19         2         0         22         16         1         12         13         13         14         14         15         7         13         14         14         13         14         14         13         14         14         15         13         14         14         15         13         14         14         14         14         14         10         13         14         14         14         14         14         14         14         14         14         14	Efficit County	26	4	2	Ū	27	1 3		0	24	5	3	
bubank         36         9         3         1         34         11         3         1         34         12         34         14         3         12         34         14         3         12         34         14         3         12         34         14         3         12         34         14         3         15         1         35         10         35         10         35         10         35         10         35         10         35         10         35         10         35         10         35         10         35         10         35         10         35         10         35         10         35         10         35         10         10         11         13         35         10         35         10         22         13         36         10         10         13         36         10         13         36         10         10         13         36         10         11         11         11         11         11         11         11         11         11         11         11         11         11         11         11         11         11         11	Eminence	24 25		9	1 2 3			7	23				
tree          25         11         4         3         23         9         3         2         30         10         3         0           parting         27         7         5         0         23         10         13         6         0         23         10         13         11         14         12         12         16         11         15         11         4         11         10         19         2         0         12         16         14         15         7         3         10         11         14         12         15         13         14         13         14         13         14         13         14         13         14         14         13         14         14         13         14         14         14         14         13         14 <th14< th=""> <th14< th="">         14</th14<></th14<>	Eubank	36	i 9	3	1	34	j 11	3	1	28	14	6	1
Fair/Figw         27         7         5         1         25         9         6         0         23         8         9         9           Pairy Fam         13         1         13         1         13         14         15         14         15         14         15         14         15         14         15         16         16         15         16         16         16         16         16         16         16         16         16         16         16         16         16         16         16         16         16         16		25	į 11	4		29	i 9	3	2	i 30	10	1 3	1 0
farmington         27         9         3         1         19         18         2         1         20         15         4         4         5         1         10         18         2         1         20         15         4         4         5         1         10         15         10         11         10         13         10         13         10         13         10         13         10         13         10         13         10         13         10         13         10         13         10         13         10 <th10< th="">         10         10</th10<>	Fairdale			1 5		20	j 11	5	0	1 20		1 5	1 0
Feds       23       5       10       0       11       17       7       3       13       8       10       2         Perm Creek       34       4       34       16       5       1       34       16       5       1       34       16       1       34       16       1       34       16       1       34       16       1       34       16       1       34       16       1       34       16       1       34       16       1       34       16       1       34       16       1       34       16       1       10	Fancy Farm	15	j 11 –	j 4	ii	i 10	19	2	0	12	16	1 1	2
perm Creek         16         18         4         4         19         15         5         1         2         15         5         1 <th1< th="">         1         1</th1<>	Feds Creek	23	5	10	1 0	j 11	17	7	3	i 18	8	j 10	2
Plenning County         34         6         5         1         31         8         1         33         8         4         1           Primulg, Accon         31         30         1         0         38         1         0         1         10         11         0         18         10         10         11         11	Fern Creek			4	1		15 12	5	3	21		5	
Fort SampleII       20       28       5       0       18       30       2       3       21       26       5       1         Fort CampbelI       33       10       11       0       38       10       5       1       21       14       8       0         Franklin County       33       12       13       13       13       13       14       2       24       16       2       2         Franklin Simpson       36       10       0       0       37       11       4       2       15       4       0         Frederick Fraize       33       10       10       0       27       13       4       0       27       13       4       0         Galatin County       18       15       5       9       13       8       14       19       10       6         Garard County       37       10       13       13       13       13       13       13       13       13       13       13       13       14       14       14       15       13       14       14       14       14       14       14       14       14       14	Fleming County	34	6	1 5	1	j 31	8	6	i	33	j 8	j 4	1
	Fordsville	20	28	5	0	j 18	30	$\frac{1}{2}$	3	21		5	i 1
	Fort Campbell	13	10					5	1	12	14	18	1 0
	Frankfort	39	12	1 1	0	31	17		0	32	6	3	Ű
	Franklin-Simpson	36	1 10	10		j 30	16	1 0 1	2	1 27			
Fullon County         26         6         0         0         17         12         2         1         18         10         4         0           Gallatin County         18         13         7         19         13         9         8         14         19         10         6           Garnard County         13         13         7         19         13         9         8         14         19         10         6           Garnard County         13         13         7         10         3         2         33         12         5         1         33         1           Georgetown         29         16         7         0         35         1         13         20         6         1         15         22         3         0           Graham         19         13         5         1         13         20         6         1         33         16         4         19         10         6         1         13         20         6         1         22         14         14         10         14         10         15         12         13 <th13< th="">         13<td>Frederick Fraize</td><td></td><td></td><td></td><td></td><td></td><td></td><td>1 5 1</td><td>0</td><td>25</td><td>18</td><td>5</td><td>į</td></th13<>	Frederick Fraize							1 5 1	0	25	18	5	į
Garrard County       14       19       7       3       20       13       8       1       21       15       5       1         George Rogers Clark       32       10       3       2       2       23       12       5       1       33       9       3       12         George Rogers Clark       30       19       3       12       2       13       25       1       33       16       3       20       6       1       15       5       1       33       10       33       13       10       30       19       0       1       31       16       3       0       20       13       14       14       14       14       14       14       14       12       15       5       1       33       13       10       30       19       0       1       31       16       0       30       10       13       13       14       12       14       12       14       12       14       12       14       12       14       12       14       12       14       12       14       12       14       12       14       12       14       12 <t< td=""><td>Fulton County</td><td>26</td><td>j 6</td><td>1 0</td><td>i õ</td><td>17</td><td>12</td><td>2</td><td>1</td><td>18</td><td>i 10</td><td>i 4</td><td>1 0</td></t<>	Fulton County	26	j 6	1 0	i õ	17	12	2	1	18	i 10	i 4	1 0
Garrard County       14       19       7       3       20       13       8       1       21       15       5       1         George Rogers Clark       32       10       3       2       2       23       12       5       1       33       9       3       12         George Rogers Clark       30       19       3       12       2       13       25       1       33       16       3       20       6       1       15       5       1       33       10       33       13       10       30       19       0       1       31       16       3       0       20       13       14       14       14       14       14       14       14       12       15       5       1       33       13       10       30       19       0       1       31       16       0       30       10       13       13       14       12       14       12       14       12       14       12       14       12       14       12       14       12       14       12       14       12       14       12       14       12       14       12 <t< td=""><td>Gallatin County</td><td></td><td></td><td>13</td><td>9</td><td></td><td></td><td></td><td>3</td><td>23</td><td></td><td></td><td></td></t<>	Gallatin County			13	9				3	23			
	Garrard County	14	19	7	3	20	1 13	8	1	21	15	1 5	1 1
	Georgetown	37	10	3	2	31	15	1 5 1	1	32	15	3	1 2
							$12 \\ 120$		0		16	5	
	Grant County	36	13	1 1		30	19	0	ī	31	16	1 3	j O
Harlan167611784015842Harrison County2513522312095120991Harrodsburg25135223720219901Hazt County211620221551251551251551221601418601161161161161161161161161161161161161161161161161161171111011101110111011101110111101111011110111101111011111011111011111011111011111011111011111011<	Greenup County	36	3	15	1 Ū	j 30	5	8	1	34	6	4	1 0
Harlan167611784015842Harrison County2513522312095120991Harrodsburg25135223720219901Hazt County211620221551251551251551221601418601161161161161161161161161161161161161161161161161161171111011101110111011101110111101111011110111101111011111011111011111011111011111011111011111011<	Greenville						13		$\frac{2}{1}$	21			
Harr cosiburg       25       13       5       2       25       15       3       2       26       9       9       1         Harr County       27       5       0       0       23       7       2       0       21       9       9       0       0         Hazel Green Academy       25       16       2       0       23       7       2       0       19       18       6       0         Hazel Green Academy       22       18       2       4       25       15       5       1       25       15       5       1       18       6       0         Harconson County       12       13       3       10       11       6       6       13       16       2       2         Henderson County       19       17       9       5       1       14       24       12       0         Henderson Settlement       12       8       1       10       7       5       0       6       11       44       14       20       15       3       3       18       19       0       0         Henderson County       20       21	Harlan	16	17	6		i 17	1 8	4	0	15	8	į 4	1 2
Highlands3710622121130302131Hindman35920311221351010Hiseville251651281720271720Holy Gross2414531218971519102Holy Family2834021671161270Hopkinsville2144019820241120Hustonville2144019820241120Hustonville232051271721241120Jackson251622231561221170Jackson County261442301240261120Jarkson221631201750231360Jeffersontown221631201750231360Jeffersontown232101612171600Johnson Central238 <td>Harrodsburg</td> <td>25</td> <td>13</td> <td>5</td> <td>2</td> <td>1 25</td> <td>15</td> <td>3</td> <td>2</td> <td>26</td> <td>9</td> <td>9</td> <td>j 1</td>	Harrodsburg	25	13	5	2	1 25	15	3	2	26	9	9	j 1
Highlands3710622121130302131Hindman35920311221351010Hiseville251651281720271720Holy Gross2414531218971519102Holy Family2834021671161270Hopkinsville2144019820241120Hustonville2144019820241120Hustonville232051271721241120Jackson251622231561221170Jackson County261442301240261120Jarkson221631201750231360Jeffersontown221631201750231360Jeffersontown232101612171600Johnson Central238 <td>Hart County</td> <td>27 25</td> <td></td> <td>i 2</td> <td></td> <td>22</td> <td></td> <td></td> <td></td> <td>19</td> <td>9</td> <td></td> <td></td>	Hart County	27 25		i 2		22				19	9		
Highlands3710622121130302131Hindman35920311221351010Hiseville251651281720271720Holy Gross2414531218971519102Holy Family2834021671161270Hopkinsville2144019820241120Hustonville2144019820241120Hustonville232051271721241120Jackson251622231561221170Jackson County261442301240261120Jarkson221631201750231360Jeffersontown221631201750231360Jeffersontown232101612171600Johnson Central238 <td>Hazel Green Academy</td> <td>22</td> <td>18</td> <td>2</td> <td>4</td> <td>25</td> <td>15</td> <td>1 5</td> <td>1</td> <td>25</td> <td>15</td> <td>1 5</td> <td>i 1</td>	Hazel Green Academy	22	18	2	4	25	15	1 5	1	25	15	1 5	i 1
Highlands3710622121130302131Hindman35920311221351010Hiseville251651281720271720Holy Gross2414531218971519102Holy Family2834021671161270Hopkinsville2144019820241120Hustonville2144019820241120Hustonville232051271721241120Jackson251622231561221170Jackson County261442301240261120Jarkson221631201750231360Jeffersontown221631201750231360Jeffersontown232101612171600Johnson Central238 <td>Henderson</td> <td>23</td> <td>14</td> <td>10</td> <td>3</td> <td>18</td> <td>22</td> <td>9</td> <td>1</td> <td>21</td> <td>18</td> <td>1 11</td> <td>1 0</td>	Henderson	23	14	10	3	18	22	9	1	21	18	1 11	1 0
Highlands3710622121130302131Hindman35920311221351010Hiseville251651281720271720Holy Gross2414531218971519102Holy Family2834021671161270Hopkinsville2144019820241120Hustonville2144019820241120Hustonville232051271721241120Jackson251622231561221170Jackson County261442301240261120Jarkson221631201750231360Jeffersontown221631201750231360Jeffersontown232101612171600Johnson Central238 <td>Henderson County</td> <td>19 12</td> <td></td> <td></td> <td></td> <td>17</td> <td>23</td> <td></td> <td>1</td> <td></td> <td></td> <td></td> <td>1 0</td>	Henderson County	19 12				17	23		1				1 0
Highlands3710622121130302131Hindman35920311221351010Hiseville251651281720271720Holy Gross2414531218971519102Holy Family2834021671161270Hopkinsville2144019820241120Hustonville2144019820241120Hustonville232051271721241120Jackson251622231561221170Jackson County261442301240261120Jarkson221631201750231360Jeffersontown221631201750231360Jeffersontown232101612171600Johnson Central238 <td>Henry Clay</td> <td>25</td> <td>13</td> <td></td> <td></td> <td>29</td> <td>9</td> <td>1 3 1</td> <td>0</td> <td></td> <td>9</td> <td></td> <td></td>	Henry Clay	25	13			29	9	1 3 1	0		9		
Ingliands3710622121130302131Hindman251651281720271721Holmes251651281720271721Holy Cross321241291541291550Holy Family2834021671161270Holy Kinsville214401982025310Hustonville214401982025310Iroquois251131221530221170Iroquois25162231561221170Jackson County261442301240281170Jackson County221631201750231360Jeffersontown221631201750231360Jeffersontown238421301050271260Johns Creek28	nickman County	20	14			16	15	3		18	19	0	
Holmes       24       14       5       3       12       18       9       7       15       19       10       2         Holy Cross       32       12       4       1       29       15       4       1       29       15       5       0         Holy Family       28       3       4       0       21       6       7       1       16       12       7       0         Hopkinsville       21       4       4       0       19       8       2       0       25       3       1       0         Hughes-Kirk       23       20       5       1       27       17       2       1       4       0       24       11       2       0         Houstonville       23       20       5       1       27       17       2       1       24       17       6       0         Jackson       211       3       1       22       15       3       0       22       17       3       3         James A. Cawood       21       10       22       16       3       1       20       15       1       23       15	Highlands	35	9	6		31	21	13	1	35	10		
$ \begin{array}{c ccccccccccccccccccccccccccccccccccc$	Hiseville	25	16	5		28	17	2	07	27	17	10	
Hughes-Kirk       24       10       3       0       22       11       4       0       24       11       2       0         Hustonville       23       20       5       1       27       17       2       1       24       17       6       0         Jackson       25       11       3       1       22       15       3       0       22       17       7       0       3       3       3         Jackson County       25       16       2       2       23       15       6       1       22       17       3       3       3       Jackson County       26       14       4       2       30       12       4       0       28       11       7       0         Janes A. Cawood       16       9       7       2       19       9       4       2       17       11       6       0         Jenkins       22       16       3       1       20       17       5       0       23       13       6       0         Jenkins       22       16       3       1       20       37       16       3       0	HOLY CLOSS	32	12	4	1	29	15	4		29	15	5	0
Hustonville       23       20       5       1       27       17       2       1       24       17       6       0         Iroquois       25       11       3       1       22       15       3       0       22       11       7       0         Jackson       25       16       2       2       3       1       22       15       6       1       22       11       7       0         Jackson       County       26       14       4       2       30       12       4       0       28       11       7       0       0       Jackson         James A. Cawod       21       16       9       7       21       9       9       4       217       11       6       0       0       James A. Cawod       11       7       0       33       1       20       17       5       0       23       13       6       0         Jenkins       30       8       14       4       0       37       16       3       0       26       11       2       0       21       3       2       0       27       12       6	Holy Family Hopkinsville	28 21		4	Ö	19	8	1 2	0	16 25	j 3	1 1	0
$ \begin{array}{c ccccccccccccccccccccccccccccccccccc$	nugnes-Kirk	24				22	11	4	0	24	11	2	
$ \begin{array}{c ccccccccccccccccccccccccccccccccccc$	Iroquois	25	11	3		27	15	3		22	j 11 –	7	0
$ \begin{array}{c ccccccccccccccccccccccccccccccccccc$	Jackson	25 26			2	23	15	6	1	22			3
$\begin{array}{c c c c c c c c c c c c c c c c c c c $	James A. Cawood	16	9	17	2	19	9	4	2	17	11	6	i 0
$ \begin{array}{c ccccccccccccccccccccccccccccccccccc$	Jenkins	30	8	0		20	17	1 1	0	26	11	2	i 0
Ky. Country Day291241261631261541Kentucky School for the Deaf232102132020510Knott County251622251640271620Knox Central231110191420161621Lafayette299302992132630LaRue County278102673026910Larue County244402075022640Lee County311120241532241910Lee County251252281411281231Lesite County11932111040131020Letcher292211202571252260Letcher292211202571252260Letcher2953522581161082	Jessamine County			4 2	0	37	16	3	0	36	16	4	
$ \begin{array}{c c c c c c c c c c c c c c c c c c c $	Johnson Central	23	8		Ô		11	6	0	20	6	7	1 0
$ \begin{array}{c ccccccccccccccccccccccccccccccccccc$	Ky. Country Day Kentucky School for the Deaf	23	2	4		26	16	2	0	26	5	1	1 0
Lafayette       20       1/2       0       1/3       2       1/3       0       2/3       9       9       2       1       3/2       6       3       0         Lafayette       27       8       1       0       2/6       7       3       0       2/6       9       1       0         Laturel County       27       8       1       0       2/6       7       5       0       2/2       6       4       0         Lee County       31       11       2       0       2/4       1/5       3       2       2/4       1/9       1       0         Lee County       31       11       2       0       2/4       1/5       3       2       2/4       1/9       1       0         Lee County       25       1/2       5       2       2/8       1/4       1       1       2/8       1/2       3       1       0       2/6       4       0       2/0       1/2       1/2       1/2       1/2       1/2       1/2       1/2       1/2       1/2       1/2       1/2       1/2       1/2       1/2       1/2       1/2       1/2       1/2 </td <td>Knott County</td> <td>25</td> <td>16</td> <td>2</td> <td>2</td> <td>25</td> <td>16</td> <td>4</td> <td>Õ</td> <td>27</td> <td>16</td> <td>2</td> <td>0</td>	Knott County	25	16	2	2	25	16	4	Õ	27	16	2	0
$ \begin{array}{c ccccccccccccccccccccccccccccccccccc$	Lafavette	29	1 9	3	0	29	9		1	32	6	3	Ō
$\begin{array}{c c c c c c c c c c c c c c c c c c c $	LaRue County	27 24			0	26		5	0	26			0
Lestic County $23$ $12$ $3$ $2$ $26$ $14$ $1$ $1$ $28$ $12$ $3$ $1$ Lestic County $29$ $22$ $1$ $10$ $4$ $0$ $13$ $10$ $2$ $0$ Letkic County $29$ $22$ $1$ $120$ $25$ $7$ $1$ $25$ $22$ $6$ $0$ Lewis County $23$ $5$ $3$ $5$ $22$ $5$ $8$ $1$ $16$ $10$ $8$ $2$ Lewis burg $23$ $5$ $3$ $22$ $28$ $21$ $2$ $1$ $27$ $19$ $6$ $0$ Lexington Catholic $E$ $34$ $11$ $7$ $2$ $34$ $15$ $5$ $0$ $39$ $10$ $4$ $1$		31	11	2	Ŏ	24	15	3	2	24	19		0
Letcher       29       22       1       1       20       25       7       1       25       22       6       0         Lewis County       23       5       3       5       22       5       8       1       16       10       8       2         Lewisburg       31       13       6       2       28       21       2       1       27       19       6       0         Lexington Catholic       34       11       7       2       34       15       5       0       39       10       4       1	Leitennein	25		3	2	11	14	4		13	10	2	0
Lewisburg         31         13         6         2         28         21         2         1         27         19         6         0           Lexington Catholic         34         11         7         2         34         15         5         0         39         10         4         1	Letener	29 23	1 5	1 3	15	20	25	7	1	25	22	6	0
	Lewisburg	31	13	6 6	2	28	21	2	1	27	19	6	Õ
	Lexington Catholic	34	1 11	1 1	1 2	1 94	1 15	1 9 1	0	1 29	1 10	1 *	1 1



**ORDER YOUR FILM & SUPPLIES NOW** NEED TECHNICAL HELP . CALL US LABORATORY HOURS DURING FOOTBALL WEEKENDS . AROUND THE CLOCK CAMERA & PROJECTOR SALES COMPLETE REPAIR SERVICE

MOTION PICTURE PROCESSING AT ITS FINEST

SERVING KENTUCKY HIGH SCHOOL ATHLETICS FOR OVER A DECADE

F

 $\mathbf{P}$ 

#### CULON

SCHOOL
Livingston Central Lloyd Memorial Lone Jack Lone Oak
Llovd Memorial
Lone Jack
Lone Oak
Louisa
Lowes
Louisa Lowes LudIow
Lynch
Lynch Lynn Camp
Lyon County McCreary County
McCreary County
McDowell McKinney McLean County
McKinney
McLean County
Madison
Madison Central
Madison Madison Central Madisonville-North Hopkins
Male
Marion C. Moore
Marion County
Mason County
Mayfield
Maysville
M. C. Napier
Male
Memorial Menifee County Mercer County Metcalfe County
Menifee County
Mercer County
Middloshoro
Middlesboro Millard Millersburg Military Inst.
Millersburg Military Inst
Model
Montgomery Co
Monticello
Morgan County
Mt. Sterling
Model Montgomery Co. Montgollo Morgan County Mt. Sterling Mullenberg Central
Mullins
Murray
Nancy
Nelson County
Newport
Newport Catholic
Mullins Murray Nancy Nelson County Newport Newport Catholic Nicholas Co North Hardin North Hardin
North Hardin
Ohio County Oldham County
Oldnam County
Olmstead

COACH G Е 2762224022262444238462290996883807997845334093683346626641070238 2123226244423846229099888380797845334093683346626641070238

515049503134541763263881115357152420471624255241338

CRO E 

101004031111544230000220110101010100103111704101001322

WD G 

F

Ρ 21111152303212401020000000100020010001112213013022121

(Continued Sept. Athlete)

675320743606663255022762303445452131641823581133255

Е 

TEAM G 

244023945526813422028322263196764305522614077341143

Р

F

# CAN ATHLETIC INJURIES AND COST OF ATHLETIC INSURANCE BE REDUCED?

HERE ARE SOME SUGGESTIONS THAT WILL HELP:

1. Secure a team physician. Your local Medical Society can advise on this.

2. Require players to be physically fit and well conditioned before engaging in contact.

3. Do not allow a player with an injury to participate until he has medical approval to do so.

4. Make sure equipment is adequate, in good condition, and that it is properly worn.

5. Consider carefully the length of practice sessions. The latter part of lengthy sessions produces the most injuries.

6. Require injuries to be reported to you promptly and refer those needing attention to the physician at once.

7. Get your players interested in injury prevention and fitness. Any player is more valuable without casts and crutches.

8. Our Cooperative Football Plan and Student Insurance provide excellent coverage, service and economy.

The Kingden Company GENERAL AGENT

W. E. KINGSLEY

GENERAL AGENT CHARLES C. PRICE

AL J. ARBOGAST, C.L.U., Mgr.

Life Department

121-123 LAFAYETTE AVENUE LEXINGTON, KY. 40502 PHONE 254-4095 P. O. BOX 7100

# OWENSBORO Home of Champions and Championship Awards

DISTINCTIVE AWARDS ALL KINDS, ALL SIZES AT DISCOUNT PRICES

Large Inventory • Expert Engraving

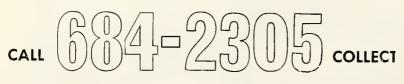
TROPHIES • PLAQUES MEDALS • CHARMS RIBBONS • ROSETTES SHERIDAN SILVER

# For Many Years..

Western Kentucky's Traditional Old Custom Design House Specializing in Awards at CORNER OF 13TH & ALLEN IN OWENSBORO



Bobby Watson and Larry McGinnis, Owensboro's State Basketball Champion Coaches.



(Area Code 502)

And Let Us Prove How We've Made Our Good Reputation