Eastern Kentucky University Encompass

The Athlete

Kentucky High School Athletic Association

4-1-1979

The Kentucky High School Athlete, April 1979


Kentucky High School Athletic Association

Follow this and additional works at: http://encompass.eku.edu/athlete

Recommended Citation

Kentucky High School Athletic Association, "The Kentucky High School Athlete, April 1979" (1979). *The Athlete*. Book 242. http://encompass.eku.edu/athlete/242

This Article is brought to you for free and open access by the Kentucky High School Athletic Association at Encompass. It has been accepted for inclusion in The Athlete by an authorized administrator of Encompass. For more information, please contact Linda.Sizemore@eku.edu.



APRIL 1979

CHRISTIAN COUNTY HIGH SCHOOL – RUNNER-UP 1979 STATE BASKETBALL TOURNAMENT



(Left to Right) Front Row: Jeff Davie, Regionald Dooley, Ricky Owne, Arnold Maypray, Tim Evans, Don Morehead, Mgr. Anthony Bowles. Second Row: Ass't Coach Steve Akin, Ray Jordan Alan Barnett, Kelly Young, Charles Nance, Kenny Hart, Mike Harris, Coach Lyle Dunbar.

MAYFIELD HIGH SCHOOL – SEMI-FINALIST 1979 STATE BASKETBALL TOURNAMENT



(Left to Right) Front Row: Chris Graham, Andy Beale, Troy Moss, Ron McGehee. Second Row: Marcus Moss, Wes Mills, Charles Parrott, David Wyatt, Jeff Boyd, David Youngblood, Chris Pyle, George Williams, Jesse Moss, David Clymer, Chris Biggers.

The Kentucky High School Athlete Official Organ of the Kentucky High School Athletic Association

VOL. XLI-NO. 9

APR1L, 1979

\$1.00 Per Year

MINUTES OF BOARD MEETING

The Board of Control of the Kentucky High School Athletic Association met at the Hyatt Regency, Lexington, on Friday, March 16, 1979. The meeting was called to order at 9:00 A.M. by President Jack Burkich. All Board members, Commissioner Tom Mills, Assistant Commissioners Louis Stout and Billy V. Wise were present. Conley Manning was present representing the State Department of Education and Darrell Wells represented the State School Boards Association. The invocation was given by Glendon Ravenscraft.

Denzil J. Ramsey moved, seconded by Denval Barriger, that the minutes of the January meeting be approved. The motion passed unanimously.

Commissioner Mills gave the results of the recent balloting for Board membership for Section 2 and 5. The balloting in Section 2 was as follows: Reathel Goff, 9; Robie Harper, Jr., 26; Bill Van Winkle, 6. Fairce O. Woods who was unopposed for election in Section 5, received 34 votes.

Mr. Mills gave a report on the following recommendations of the Football Committee:

1. The Committee discussed the lodging and meal allowance allowed for participating teams in the football playoff games. By motion of Joseph McPherson, seconded by Denval Barriger, and a unanimous vote, the Football Committee recommends that the meal allowance by increased from \$2.00 to \$3.00 for thirty-eight (38) persons per meal and the lodging allowance be increased from \$4.00 to \$5.00 for thirty-eight (38) persons.

2. By motion of Norman Passmore, seconded by Denval Barriger and a unanimous vote, the Football Committee recommends that Section 11-C under the Rules and Regulations Governing Football Championship be amended to read as follows:

The championship shall be determined by the won/ loss record within each football sub-district or district based upon the games played that count toward the sub-district or district record. In the case of a tie between two teams, based upon the won/loss record, the team that won the game contested between the two tied teams shall be declared the champions. Should three or more teams tie for the championship based upon the won/loss record, the championship shall be determined by the following plan: Each team shall receive one point for each game won by any four of their defeated opponents (including sub-district, district and non-district games); except the game played between the teams tied for the championship and each of their defeated opponents shall be omitted when calculating points to break the tie. If the tie remains after a team's highest points have been counted, an additional game will be counted until the tie is broken. Only games played with Kentucky teams

shall be counted. If a tie results after the above plan has been applied, it shall be broken by the Board of Control.

Norman Passmore made a motion, seconded by Joseph McPherson, that the recommendations of the Football Committee be approved. The motion carried unanimously.

There was a discussion of new proposals to be submitted by the Board and the principals of the Big 8 Conference at the forthcoming Delegate Assembly. A list of these proposals appear elsewhere in this issue of the ATHLETE and copies have been sent to all member school representatives and Delegates. Barney Thweatt moved, seconded by Zeb Blankenship, that these proposals be submitted to the Delegate Assembly. The motion passed unanimously.

Commissioner Mills gave a brief report on the Boys' State Basketball Tournament and on how the people of Rupp Arena, Convention Bureau and others had worked to see that the tournament was a success.

After a lengthy discussion on the present playoff system in basketball, Barney Thweatt made a motion, seconded by Glendon Ravenscraft, that the Basketball Committee send out a survey to determine the wishes of the member schools concerning the classification of schools in basketball. The motion carried unanimously.

Mr. Mills explained that many schools were not in agreement with the Board's decision to sanction Soccer as a spring sport and requested that the Sports Committee give further study to this subject. President Burkich requested that the Committee meet prior to the April meeting of the Board and be prepared to make recommendations at that time.

Barney Thweatt moved, seconded by Pete Grigsby, that all bills of the Association for the period beginning January 1, 1979, and ending February 28, 1979, be allowed. The motion carried unanimously.

The next meeting of the Board of Control was scheduled for April 20, 1979, 9:00 A.M., at the K.H.S.A.A. Building, Lexington.

There being no further business, the meeting adjourned.

1979 K.H.S.A.A. ANNUAL MEETING

The business meeting of the K.H.S.A.A. will be held on Friday, April 20, at 2:00 P.M., in the Kentucky High School Athletic Association Building, 560 East Cooper Drive, Lexington, Kentucky.

As provided in Article 1X, Section 1, of the K.H. S.A.A. Constitution, the following changes in the Constitution and By-Laws will be acted upon by the Delegate Assembly.

(Continued on Page Two)

VOL. XLI–NO. 9 APRIL, 1979

Published monthly, except June and July, by the Kentucky High School Athletic Association, Office of Publication, 560 E. Cooper Dr., P. O. Box 7502, Lexington, Ky. 40502.

Assistant	Editor JEAN BATSEL
Assistant	Editor LOUIS STOUT
Assistant	Editor BILLY V. WISE

Lexington, Kentucky

BOARD OF CONTROL

PresidentJack Burkich (1976-1980) Whitesburg Vice-Pres. Barney Thweatt (1977-1981) Hopkinsville Directors ... Denval Barriger (1975-1979). Bowling Green; Zeb Blankenship (1977-1981), Nicholasville; Joseph McPherson (1976-1980), Louisville; J. D. Minnehan (1978-1982), LaGrange; Norman Passmore (1976-1980), Lexington, D. J. Ramsey (1978-1982), Louisville; Glendon Ravenscraft (1975-1979), Alexandria; Conley Manning, State Dept. of Education representative.

Subscription	Rate	\$1.00	per year
From	the	Commissioner s	Office

Annual Meeting (Continued from Page One)

PROPOSAL I

The principals of the "Big Eight Conference" propose that the following sentence be added to By-Law 42. "Beginning with the 1980 season no member school shall play more than ten regular season football games."

PROPOSAL 11

The principals of the "Big Eight Conference" propose that By-Law 21 be amended to read as follows: "A school maintaining a football team shall not play more than twenty-two basketball games during the season, and a school which does not maintain a football team shall not play more than twenty-eight games during the season."

PROPOSAL III

The principals of the "Big Eight Conference" propose that the following sentence by added to By-Law 21. "Beginning with the 1980-81 basketball season no football playing school shall be allowed to play a basketball game until the football playoffs have been completed in their football division."

PROPOSAL IV

The Board of Control of the Kentucky High School Athletic Association proposes that Article VII be amended to read as follows: "Each member school shall pay to the Commissioner on or before September 1 an annual membership fee. The amount of the fee shall be determined by the Board of Control. Although the official year of the Association begins on July 1 and ends on June 30, member schools are given a grace period of two months within which to pay. Schools failing to pay their dues by September 1 are dropped from membership and are not allowed to participate in games with K.H.S.A.A. member schools until they are reinstated by the Commissioner."

FILMS

The films listed below are in the Film Library of the University of Kentucky's College of Education. The code letters "e, j, s, c, a' refer to elementary, junior high, senior high, college and adult audiences who may enjoy the particular film listed. The rental prices shown do not apply to schools which use one of the special subscription service plans offered by the Burnea of Audio-Visual Material, Scott Street Building, University of Kentucky, Lexington, Kentucky 40506.

BASEBALL

(Continued from March Athlete)

DOUBLE-PLAY KINGS OF BASEBALL, j-s-c-a, 2 reels. \$1.00

This film presents an analysis of the doubleplay in baseball. Different players from several major leagues are shown in action. Fielding, tagging, and throwing are illustrated and explained.

FIFTY YEARS OF BASEBALL, e-j-s-c-a, 3 reels, \$1.00

Facts of the immortal stars of baseball are recalled in this fifty years of memorial. Shows some famous oldtimers as their exploits are narrated and great moments of action in the lives of the more recent baseball heroes. (KHSAA)

INFIELD PLAY AT 1st AND 3rd, e-j-s-c-a, 2 reels, \$1.00

The fundamentals and finer points of infield play at first and third bases are illustrated by big league players. Fielding, stance, throwing, tagging runners, etc., pictured often in slow motion. Sponsored by A. G. Spalding Co., the American and National Leagues.

INSIDE BASEBALL, j-s-c-a, 3 reels, \$1.00

Fundamentals of baseball, including pitching, batting, fielding, and base-running, are demonstrated, Note: This film was placed with the library through the courtesy of the Kentucky High School Athletic Association.

OCTOBER, MADNESS-THE WORLD SERIES, e-js-c-a, 2¹/₄ reels, \$1.00

Shows many of the unforgettable feats performed by players as they happened in World Series past. Dramatic plays that made everlasting heroes are highlighted along with the anguish felt by the victims. (KHSAA)

PLAY BALL SON, j-s, 11/2 reels, \$2.50

Joe Cronin introduces this film showing a group of fourteen-year-old boys who are experts in baseball. Correct methods of hitting, catching, and throwing are demonstrated in natural and slow-motion. Based on book by Bert V. Dunne.

WORLD SERIES OF 1961, e-j-s-c-a, 4 reels, (44 Min.), color, \$1.00

Narrated by Mel Allen, this film shows the Cincinnati Reds were able to win only the second game in the series against the New York Yankees. Superb pitching of Whitey Ford and batting power of the Yankees brought them the world's championship after five games.

WORLD SERIES OF 1962, j-s-c-a, 4 reels, color, \$1.00

Key plays from all seven games are shown as the New York Yankees of the American League retain the world's championship by defeating the San Francisco Giants by the score of 1-0 in the final game.

SCHEDULE OF EVENTS FOR K.H.S.A.A. STATE TRACK MEET

Classes A, AA Boys - Classes A, AA Girls

U. K. SPORTS CENTER - May 18-19, 1979

PRELIMINARIES - Friday, May 18, 1979 FINALS - Saturday May 19, 1979

I REEDMINARIES - I IIG	ay, May 10, 1777	Thereby - Saturday May	17,1777
TRACK		TRACK	
10:00 A Girls	110 Yd. Low Hurdles (100m)	11:00 A Girls	110 Yd. Low Hurdles (100m)
10:10 AA Girls	110 Yd. Low Hurdles (100m)	11:05 AA Girls	110 Yd. Low Hurdles (100m)
10:20 A Boys	120 Yd. High Hurdles (110m)	11:15 A Boys	120 Yd. High Hurdles (110m)
10:30 AA Boys	120 Yd. High Hurdles (110m)	11:20 AA Boys	120 Yd. High Hurdles (110m)
		11:30 A Girls	100 Yd. Dash (100m)
10:40 A Girsl	100 Yd. Dash (100m)		
10:50 AA Girls	100 Yd. Dash (100m)	11:35 AA Girls	100 Yd. Dash (100m)
11:00 A Boys	100 Yd. Dash (100m)	11:40 A Boys	100 Yd. Dash (100m)
11:10 AA Boys	100 Yd. Dash (100m)	11:45 AA Boys	100 Yd. Dash (100m)
11:20 A Girsl	880 Yd. Relay (800m)	11:50 A Girls	One Mile Run (1600m)
11:30 AA Girls	880 Yd. Relay (800m)	12:00 AA Girls	One Mile Run (1600m)
11:45 A Boys	880 Yd. Relay (800m)	12:10 A Boys	One Mile Run (1600m)
12:00 AA Boys	880 Yd. Relay (800m)	12:20 AA Boys	One Mile Run (1600m)
12:15 A Girls	440 Yd. Dash (400m)	12:30 A Girls	880 Yd. Relay (800m)
12:25 AA Girls	440 Yd. Dash (400m)	12:40 AA Girls	880 Yd. Relay (800m)
		12:50 A Boys	880 Yd. Relay (800m)
12:35 A Boys	440 Yd. Dash (400m)		
12:45 AA Boys	440 Yd. Dash (400m)	1:00 AA Boys	880 Yd. Relay (800m)
LUNCH	I BREAK	LUNCH BRE	CAK
1:15 A Girls	330 Yd. Low Hurdles (300m)	1:30 A Girls	440 Yd. Dash (400m)
		1:35 AA Girls	440 Yd. Dash (400m)
1:25 AA Girls	330 Yd. Low Hurdles (300m)		
1:35 A Boys	330 Yd. Low Hurdles (300m)	1:40 A Boys	440 Yd. Dash (400m)
1:45 AA Boys	330 Yd. Low Hurdles (300m)	1:45 AA Boys	440 Yd. Dash (400m)
1:55 A Girls	880 Yd. Medley Relay	1:50 A Girls	330 Yd. Low Hurdles (300m)
	(100, 100, 200, 400m)	1:55 AA Girls	330 Yd. Low Hurdles (300m)
2:05 AA Girls	880 Yd. Medley Relay	2:00 A Boys	330 Yd. Low Hurdles (300m)
	(100, 100, 200 400m)	2:05 AA Boys	330 Yd. Low Hurdles (300m)
2:15 A Boys	880 Yd. Run (800m)	2:10 A Girls	880 Yd. Medley Relay
2:25 AA Boys	880 Yd. Run (800m)		(100,100, 200, 400m)
2:35 A Girls	880 Yd. Run (800m)	2:20 AA Girls	880 Yd. Medley Relay
2:50 AA Girls	880 Yd. Run (800m)	2.20 AA 01113	(100, 100, 200, 400m)
		2.20 A Dave	
3:05 A Boys	220 Yd. Dash (200m)	2:30 A Boys	880 Yd. Run (800m)
3:15 AA Boys	220 Yd. Dash (200m)	2:35 AA Boys	880 Yd. Run (800m)
3:25 A Girls	220 Yd. Dash (200m)	2:45 A Girls	880 Yd. Run (800m)
3:35 AA Girls	220 Yd. Dash (200m)	2:55 AA Girls	880 Yd. Run (800m)
3:45 A Girls	Mile Relay (4x400m)	3:05 A Boys	220 Yd. Dash (200m)
4:00 AA Girls	Mile Relay (4x400m)	3:10 AA Boys	220 Yd. Dash (200m)
4:15 A Boys	Mile Relay (4x400m)	3.15 A Girls	220 Yd Dash (200m)
4:30 AA Boys	Mile Relay 4x400m)	3:20 AA Girls	220 Yd. Dash (200m)
4:40 A Girls	440 Yd. Relay (400m)	3:25 A Boys	Two Mile Run (3200m)
4:50 AA Girls	440 Yd. Relay (400m)	3:40 AA Boys	Two Mile Run (3200m)
	• • •	3:55 A Girls	Mile Relay (4x400m)
FIELD EVENTS – FINA	ALS – FRIDAY	4:05 AA Girls	Mile Relay (4x400m)
12:00			Mile Relay (4x400m)
Pole Vault – Boys AA	Final	4:15 A Boys	
Discus – Boys A	Final	4:25 AA Boys	Mile Relay (4x400m)
		4:35 A Girls	440 Yd. Relay (400m)
High Jump – Boys A	Final	4:40 AA Girls	440 Yd. Relay (400m)
Shot Put – Boys AA	Final	5:15 Team Awards Presenta	tion
Long Jump — Girls A	Final	FIELD EVENTS – FIN	ALC CATURDAY
2:30			
Discus – Girls AA	Final	12:00 P.M.	2:30 P.M.
High Jump – Girls AA	Final	Pole Vault – Boys A	Discus – Boys AA
Shot Put – Girls A	Final	Discus – Girls A	High Jump – Girls A
		High Jump – Boys AA	Shot Put – Girls AA
Long Jump – Boys A	Final	Shot Put $-$ Boys A	Long Jump – Boys AA
Triple Jump – Boys AA	Final	Long Jump P Čirls AA	Triple Jump – Boys A
(In Regional Meets the track	events should be run in this orde	r.) Long Jump I Onis AA	Tuble 2000h - Doys A

Page Four

WARREN EAST HIGH SCHOOL – SEMI-FINALIST 1979 STATE BASKETBALL TOURNAMENT



(Left to Right) Front Row: Jimmy Pillow, Todd Embry, Luther Gibbs, Steve Johnson, Ronnie Anthony, Blane Embry. Second Row: Coach Dallas Embry, Ronnie East, Tony Anthony, Jon Lawson, Fred Dunn, Robert Lewis, Dale Cherry, Mike Barrick, James Shobe.

FILMS

(Continued from Page Two)

WORLD SERIES of 1963, j-s-c-a, 4 reels (44 Min.), color, \$1.00

Shows highlights of games in which the Los Angeles Dodgers won the baseball championship by defeating the New York Yankees in four straight games.

WORLD SERIES of 1964, j-s-c-a, 4 reels (44 Min.), color, \$1.00

The St. Louis Cardinals topped the New York Yankees in the first game, 9-5, and went on to win the series to become the world's champions for 1965. Covers all the exciting plays in the games.

WORLD SERIES OF 1965, e-j-s-c-a, 4 reels, color, \$1.00

Shows highlights of the games in which the Minnesota Twins take the first two games at Minneapolis from Los Angeles and the Dodgers come back to win the next four games with Sandy Koufax pitching the seventh game for the world's champions. (KHSAA).

WORLD SERIES OF 1966, j-s-c-a, 4 reels, color, \$1.00

The Baltimore Orioles amazed the sports world as they defeated the Los Angeles Dodgers in four straight games to win the world championship. Even the great Sandy Koufax and Don Drysdale could not silence the bats of Frank Robinson and Brooks Robinson. Shows the action plays in all four games. (KHS AA).

WORLD SERIES OF 1967, e-j-s-c-a, 4 reels, color, \$1.00

The St. Louis Cardinals need the full seven games to win the championship over the Boston Red Sox. Harry Carey narrated the play as Jim Lonborg, aided by slugger Carl Yastremski, wins two games for the Sox but cannot match the three wins by Bob Gibson of the Cards. (KHSAA)

WORLD SERIES OF 1968, e-j-s-c-a, 4 reels (44 Min.), color, \$1.00.

The Detroit Tigers, playing in the World Series for the first time in twenty-three years, beat the St. Louis Cardinals by four games to three. The Cardinals took a 3 to 1 lead but the Tigers came back to win the series. Mickey Lolich won three games for the Tigers. Bob Gibson won two games for the Cardinals but was the loser in the final game. (KHSAA).

WORLD SERIES OF 1969, e-j-s-c-a, 4 reels, (44 Min.), color, \$1.00.

The New York Mets, National League Champions, defeated the American League winner, Baltimore, for the world championship. The Mets won four straight games after the Orioles took the first one at Baltimore. Shows dazzling defensive plays which highlighted the series. (KHSAA).

THE KENTUCKY HIGH SCHOOL ATHLETE FOR APRIL, 1979


Page Five

SACRED HEART ACADEMY – GIRLS' CHAMPION 1979 STATE SWIMMING MEET



(Left to Right) Front Row: Patsy O'Toole, Lynda Collins, Trina Reisert. Second Row: Jane Sullivan, Nancy Hennessy, Misty Parsons, Diane Morgan.

> ST. XAVIER HIGH SCHOOL – BOYS' CHAMPION 1979 STATE SWIMMING MEET



(Left to Right) Front Row: M. Meagher, A. Steiden, M. Mullins, B. Hillebrand, P. Schneider, Mr. Higgs, M. Gleason, T. Collar. Second Row: T. Curry, R. Schweitzer, J. Makin, D. Wise, D. Burchart, D. Probus, A. Kolb, S. Horrell. Third Row: R. Boland, S. Legler, J. Schleck, T. DeCamillis, G. Bennett, M. Ryan, J. Gleason, D. Carey. Fourth Row: J. Biedenbender, M. Johmann, J. Tierney, M. Dumstorf, M. Curley, S. Makk, M. Scheid. Fifth Row: Mgr. R. Fischer, P. Keline-Kracht, G. Guinn, H. Thobin, Mgr. B. Ballard.

1979 Kentucky State High School Swimming Meet

Plantation Country Club, Louisville, Kentucky, February 23-24, 1979

BOYS FINAL RESULTS

TEAM	200 Yard Medley Relay	200 Yard Freestyle	200 Yard Ind. Medley	50 Yard Freestyle	Fancy Diving	100 Yard Butterfly	100 Yard Freestyle	500 Yard Freestyle	100 Yard Backstroke	100 Yard Breaststroke	400 Yard Free- style Relay	Total Points
St. Xavier	32	17	7	5	17	0	11	20	30	2	22	163
Trinity	14	3	5	12	7	13	12	7	0	26	32	131
Covington Catholic	10	11	13	2	12	14	10	13	9	1	26	121
Model	26	5	4	16	10	7	20	2	1	7	0	98
Ballard	8	10	0	4	0	9	7	0	11	0	24	73
Atherton	22	0	0	13	0	5	0	0	23	0	0	63
Hopkinsville	24	0	0	12	0	4	0	0	7	12	0	59
Eastern	0	0	12	0	0	16	9	0	0	0	20	57
Tates Creek	20	13	1	0	0	0	0	13	0	4	0	51
Central	0	9	11	0	0	10	7	11	0	0	0	48
Kentucky Country Day	0	16	16	0	12	0	0	0	0	0	0	44
Model	0	0	13	0	0	0	0	0	0	13	14	40
Owensboro	18	0	0	1	0	0	0	0	5	12	0	36
Franklin County	6	0	0	7	0	0	0	0	0	0	18	31
Russell	0	0	0	0	27	1	0	0	0	0	0	28
Woodford County	4	7	0	0	0	0	0	0	0	16	0	27
Lafayette	0	0	0	11	0	0	13	0	0	0	0	24
Newport Catholic	0	2	0	0	0	0	3	0	0	0	10	15
Danville	0	0	2	0	0	0	0	5	4	0	2	13
Waggener	0	0	0	0	0	3	0	10	0	0	0	13

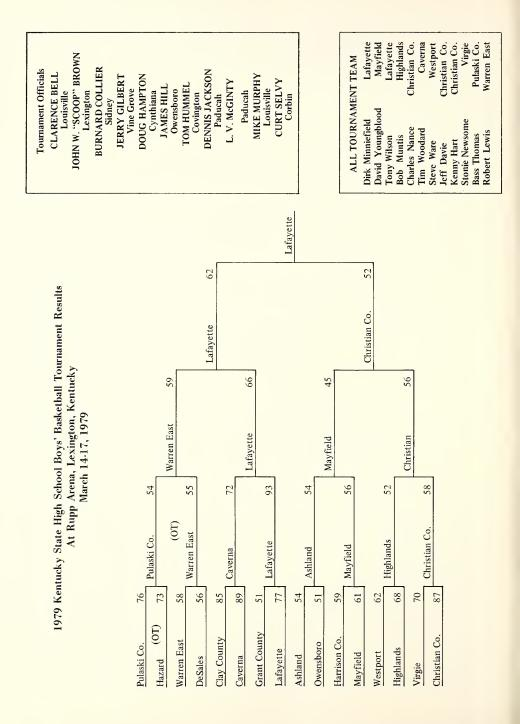
1. 200 Yard Medley Relay 1. St. Xavier 1:44.2 2. Model 1:44.9 3. Hopkinsville 1:46.8 4. Atherton 1:48.0 5. Tates Creek 1:48.3 6. Owensboro 1:48.7 2. 200 Yard Freestyle 1:44.4 1. Bruce Dorman, KCD 1:44.4 Mike Higgs, St. Xavier 1:46.5 3. Alan Hays, Tates Creek 1:50.7 5. David Lambert, Ballard 1:51.1 6. Todary, Central 1:51.8 Dorman set a new state record with 1:6 time of 1:44.4 3. 200 Yard Individual Medley 1: Bruce Dorman, KCD 2:01.1 2. Jarnie Barnett, Male 2:01.1 2:01.1	5. One Meter Diving 1. Dan Watson, Russell 481.65 2. Greg Bennett, St. Xavier 385.70 3. Woody Franklin, KCD 367.80 4. Robbie Cottrell, Russell 366.75 5. Brent Lichty, Model 309.80 6. Jay Whitle, Cov. Catholic 306.75 5. Bill Padgett, Trinity 54.9 3. David Rolf, Covington Cath. 55.0 5. Rick Willeman, Ballard 57.6 7. 100 Yard Freestyle 57.6 1. Scott Williams, Model 49.1 2. Garg Ballou, Central 56.3 7. 100 Yard Freestyle 1 1. Scott Williams, Model 49.1 2. Garg Barch, Largayette 50.1 3. Rick Pearson, Trinity 50.3 3. Barcery, St. Xavier 51.6	 9. 100 Yard Backstroke 1. Alan Steiden, St. Xavier 56.91 2. Bob Wynkoop, Atherton 56.99 3. David Buchart, St. Xavier 56.13 4. Rick Wileman, Ballard 57.57 6. Bob Kelly, Cov. Catholic 59.90 10. 100 Yard Breaststroke 1. Bobby Peck, Woodford Co. 1:02.7 2. Jamie Barnett, Male 1:02.8 3. Mark Brandt, Hopkinsville 1:02.8 3. Mark Brandt, Topkinsville 1:02.2 4. Bill Padgett, Trinity 1:03.2 4. Hank Wright, Trinity 1:04.2 6. Tom Mulliken, Owensboro 1:05.1
 Eddie Pantoja, Eastern 2:03.6 Greg Ballou, Central 2:04.1 Dave Rolf, Cov. Catholic 2:05.1 Craig Oney, Blazer Disa. 	5. B. Klaine, Cov. Catholic 51.6 6. Mark Ruck, Eastern 52.0 8. 500 Yard Freestyle 1. Mike Hizer 5. Yavies 446.0	
4. 50 Yard Freestyle 1. Scott Williams, Model 22.5 2. Bob Wynkoop, Atherton 22.6 3. Rick Pearson, Trinity 22.9 4. Gary Bunch, Lafayette 23.1 5. D. Schmidthuber, Eliz 23.2 6. Jim Jensen, Hopkinsville 23.6	 Mike Higgs, St. Xavier 4:46.0 Alan Hays, Tates Creek 4:56.2 Bill Hofarce, Cov. Catholic 4:56.8 Robin Wileman, Central 5:06.9 Don Livingston, Wagener 5:07.0 Jay Morrison, Seneca 5:13.5 Higgs set a new state record with his time of 4:46.0. 	11. 400 Yard Freestyle Relay 1. Trinity. 3:24.1 2. Covington Catholic 3:26.3 3. Ballard 3:27.3 4. St. Xavier 3:27.3 5. Eastern 3:33.7 6. Franklin County 3:35.5

1979 Kentucky State High School Swimming Meet

Plantation Country Club, Louisville, Kentucky, February 23-24, 1979

GIRLS FINAL RESULTS

ТЕАМ	200 Yard Medley Relay	200 Yard Freestyle	200 Yard Ind. Medley	50 Yard Freestyle	Fancy Diving	100 Yard Butterfly	100 Yard Freestyle	500 Yard Freestyle	100 Yard Backstroke	100 Yard Breaststroke	400 Yard Free- style Relay	Total Points
Sacred Heart	32	12	16	12	16	5	10	7	12	16	0	138
Henry Clay	0	10	23	0	0	0	0	23	11	0	26	93
Ky. Country Day	0	16	0	0	0	16	4	20	0	0	32	88
Tates Creek	24	0	13	12	0	3	1	11	13	0	6	83
Notre Dame Aca.	20	5	0	1	5	7	10	0	0	5	22	75
Highlands	22	0	0	11	0	0	9	0	4	5	24	75
Elizabethtown	18	9	2	0	0	0	13	0	0	17	10	69
Eastern	0	16	0	0	0	0	16	0	3	0	14	49
Beechwood	26	0	0	0	0	9	0	0	10	0	0	45
Waggener	0	7	5	0	16	0	0	5	0	12	0	45
Model	14	0	0	16	0	1	13	0	0	0	0	44
Conner	8	0	0	0	0	13	0	0	16	0	0	37
Henry Clay	10	0	10	0	0	12	0	0	0	0	0	32
Fort Campbell	0	13	0	0	0	0	0	12	0	0	4	29
Daviess County	6	0	0	13	0	0	0	0	9	0	0	28
Bowling Green	0	0	3	0	0	4	0	0	2	0	18	27
Danville	0	3	0	0	0	0	0	3	0	0	20	26
Paul Blazer	4	0	0	0	0	11	0	9	0	0	0	24
Westport	0	2	0	7	0	0	0	2	0	13	0	24
Atherton	0	0	0	10	0	0	12	0	0	1	0	23
1. 200 Yard Mediey Relay 1. Sacred Heart	 Sheri Ellen Becky Misty Gail V Caryn 	Parson /asterli i O'Cor	z, Wagg th, Mal , Dixie s, Shav ng, Apo inor, A	ener e Height vnee ollo ssumpt	37	3.10 0.40 8.15 8.75	 Kar Elle Nan S. H 	100 Ya en Turr n Finne cy Hen lebestre eidrich en Jaqu	ner, Con ey, Tate nessy, S et, Ball , Beech	nner . es Cree Shawn lard . wood.	k . ee .	1:00.4 1:02.6 1:02.9 1:03.0 1:05.3 1:07.3
 200 Faid Pressyle Carol Landry, Eastern 1:54.2 Ceci Clarke, Fort Campbell . 1:57.1 Nancy Hennessy, Shawnee 1:58.6 Donna Buese, KDC 2:00.6 Jan Nunn, Ballard 2:01.3 S. Carnes, Elizabethtown 2:02.0 Landry set a new state record with her time of 1:54.2 	 Lisa E K. Tu Laura Amy Caroli D. He 	Davis, l ine Tho idrich,	CD onner y, Hen Blazer ompson Beechv	ry Clay , Manu vood	1: 1: al. 1:	56.2 59.0 01.6 02.6 04.2 04.3	10. 1. Jan 2. Bec	Sulliv:	Yard B an, Sha hen, W	wnee.		1:09.3 1:09.6
 200 Yard Individual Medley Janc Sullivan, Shawnee 211.9 Denise Busan, Tates Creek 2113.8 Robin Browning, Ballard	 Carol Peggy Steph S. Car Diane B. Bai 	Saalfie anie Da nes, El Morga nkempe v set a	r, Easte Id, Mo vis, At izabeth n, Shav r, High new st	rn del herton town vnee		53.1 54.1 54.8 56.2 56.3 56.9 th	 Lisa K. I 	ky Kitc icia Mil Goodr Jynch, a Salmo	nan, Sh Elizabe	thtowr	0	1:09.9 1:13.5 1:14.4 1:14.5
4. 50 Yard Freestyle 1. Peggy Saalfield, Model 2. Karen Jaque, Davies 2. Karen Jaque, Davies 2.5.4 3. Diane Morgan, Shawnee 2.5.4 4. Beth Bankemper, Kighlands 25.6 5. Stephanie Davis, Atherton 25.6	1. Lisa E	n Brow Clarke, e Buba lunn, B	KCD /ning, H Ft. Car n, Tate allard	Ballard npbell s Creek	5	11.2 12.3 17.4 19.3	 Ball Higl Hot Not Dan 	tucky (ard . hlands re Dam ville .	e Acad	y Day		3:47.6 3:51.9 3:56.9 3:59.4 4:05.7 4:06.0



WINNERS	Short	Medium	Long	Field Ratio	Field Pct.	Foul Ratio	Foul Pct.	LOSERS	Short	Medium	Long	Field Ratio	Field Pct.	
1. Pulaksi Co.	29-17	39-16	0-0	68-33	48.5	14-10	71.4	Hazard	43-30	21-4		64-34	4	4 53.1
2. Warren East	30-16	30-8	0-0	60-24	40.0	22-10	45.5	DeSales	25-15	22-8	0-0	47-23		48.9
3. Caverna	54-26	22-6	1-0	77-32	44.0	32-25	65.0	Clay Co.	48-28	20-8	0-0	68-36		54.0
4. Lafayette	31-24	33-10	6-0-	64-34	53.1	13-9	73.0	Grant Co.	16-10	28-6	0-0	44-16		36.3
5. Paul Blazer	24-10	23-10	60	47-20	42.5	20-14	70.0	Owensboro	26-16	34-6	9-0 0-0	60-22		36.0
6. Mayfield	22-14	28-12	0-0	50-26	52.0	17-9	52.9	Harrison Co.	21-14	38-11	0-0	59-25		42.3
7. Highlands	23-12	29-14	1-0	53-26	49.0	23-16	69.0	Westport	21-13	38-14	1-0	60-27		45.0
8. ChristianCo.	32-19	45-20	6-0-	77-39	51.0	13-9	69.2	Virgie	24-12	36-13	3-1	63-26		41.0
9. Warren East	29-13	33-11	5	62-24	38.7	13-7	53.0	Pulaski Co.	23-9	33-14	1-0	57-23		40.0
10. Lafayette	40-24	30-12	1-0	71-36	50.7	33.21	63.0	Caverna	39-15	28-12	0-0	67-27		40.2
11. Mayfield	13-7	32-15	0-0	45-22	48.0	19.12	63.0	Paul Blazer	26-11	25-10	0-0	51-21		41.0
12. Christian Co.	21-7	31-12	1-1	53-20	37.0	24-18	75.0	Highlands	27-16	26-8	0-0	53-24		45.0
13. Lafayette	38-19	22-10	0-0	60-29	48.0	12-8	66.6	Warren East	17-10	35-12	0 -0	52-22		42.3
14. Christian Co.	19-8	32-15	2-0	53-23	43.0	21-10	47.0	Mayfield	22-8	40-12	1-0	63-20		31.0
15. Lafayette	30-18	19-7	1-0	50-25	50.0	17-12	69.0	Christian Co.	23-16	29-6	2-1	54-23		46.0
							,							

Summary of All Shots Taken in Boys' State Tournament

1979 BOYS' STATE TOURNAMENT BOX SCORE INFORMATION

	Sessi ulask				-Wi	llis	Sin	ipsoi	n
Player	min	fg	fga	ft	fta	reb	а	pf	tp
Begley		7		3	4		-	2	17
Cole	-	8	-	õ	Ó	-	-	3	13
Cox	-	1	-	0	0	-	-	0	13 2 0
Mounce	-	0		0	0	-	-	1	0
Thomas		13	-	5	8	-	-	2	31
Shadoan	-	5	-	5	-	-	-	÷.	-
Burkett	-	3	-	2	2	-	-	4	8
Furlong	-	1	-	0	0		-	3	2
Shadoan Brent	-	1	1	0	0	-	-	5	2
Faulkner			-		-		2	-	
Wallen	-	0	_	0	0	-	-	0	0
Totals		33	2	1ŏ	14	-	-	15 7	6
			No.	1					
Game No. 2 –	Sessi /arre:	on n F	INO.		illas	En	hr	<i>,</i>	
							a		tp
Player	min	fg	fga	ft	fta 0	reb	a	11	0 0
Cherry East	1	5 4	-	$\begin{array}{c} 0 \\ 0 \end{array}$	1	0	0	3	8
East	-	1	-	1	2	-	-	4	8 3 2
Lewis	1	1	2	Ô	õ	_		i	2
Barrick Anthony		ŝ	-	2	Š		-	2 1	2
Dunn	-	õ		2	2	-	-	1	2
Lawson	-	4	-	2 2 2	4	-	-	31	0
Anthony		-	2	-	-	-	-	-	1
Shobe	-	4	-	3	8	-	-	11	.1
Johnson	-	-	-	-	-	-	2	-	2
Pillow	-	-	-	:	2	-		-	-
Gibbs	-	24	2	10^{-1}	22	-	-	16 5	58
Totals					22	-		10.	0
Game No. 3 –	Sessi	on	No.	2					
(lay (mir 32	Cou	inty	ft	Bot) Ke	ith a	- 6	tp
Player	32	112	1ga		$\frac{11a}{2}$	reb 15	0	pf 4	28
Bishop	30	4	27	2 3	5	4	ŏ	5	11
Bowling Henson	16	2	á	õ	2	ō	ŏ	5	4
Little	16 32	6	17	3	5	10	2	5 5 2	15
Smith	32 7	6	4 17 7 3	ž	5 2 5 3 0	4	ĩ	3	15
Griffith	7	1	3	0	Ō	0	$\begin{array}{c} 1 \\ 0 \end{array}$	2	2
Ledford	10	4	4	2	4	4	0	4	10
Moore	-	0	0	0	0	0	0	0	0
Bowling, Lonnie	-	0	0	0	0	0	0	0	0
Corun Coffey	-	0	0	0	0	0	0	0	0
Coffey	-	0	$^{0}_{0}$	0	$\begin{array}{c} 0\\ 0\end{array}$	0	0 0	0 0	0 0
Smith, Bobby	-	0	0	0	0	0 3	0	0	0
Team Totals	160	36	68	13	21	37	3	25	85
							-		
Game No. 4 –	Sessi irant	on	NO.	2	C.	R. 1	Way	nder	oth
Player	min	fo	fga	ft	fta	reb	a	nf	tp
Simpson	24	ĩ	11	6	8	11	ō	pf 4	8
Kinsey	23	1 5	11	6 2	8 3	4	0	5 1	
Hubbard	14	0	0	0	0	$1 \\ 12$	0	0	0
Howe	32	4	11	8	10	12	1	3 1	16
Wright	30	0	1	1	3	- 2	0	0	1
Pfister	20	6	10	0	0	5	0	0 1	12
Welsh	1 12	0	1	0 0	0	2	0	2 0	0
Shipp	12	$^{0}_{0}$	$^{1}_{0}$	0	$^{1}_{0}$	0 2 1	0 0	0	0
Kenner Poore	1	0	ő	0	0	ô	0	Ő	ŏ
Hoover	î	ŏ	Ő	ŏ	ŏ		ŏ	ŏ	ŏ
Jones	1	Ō	1	2	4	1 3	0	0	2
Team						4			
Totals	160	16	47	19	29	46	1	14 5	51
Game No. 5 -	- Ses	sio	n 3						
- 1	shla	nd	Blaz	er	- P	aul	Pat	ters	on
Player McCauley	mi	n i	g fg 11	a f	t II) 1	a re	ba		f tp 10
McCanley	22		5 10	2			0	1 3	10
Smith Anders	22	-	2 7	(+ 6) () 11	0	$\frac{1}{2}$	4
Cobb	32	4144	3 7	j	1 2	1	. (5 1	4 7
Henderson	16 32 22 32 31	i	6		4	2	ì	ii	4
Tipton	10	1 4	17	1417	2 4	10) (ì	15
Withrow	16	() ()	- () () 2	: () 1	0
Anderson	1	() ()	(Ō) (() 1	0
Brown	-	() (() () ()	1 () ()	0
Haller	۰.	() ()				(0 0	0
Daniel	-	() ()	() (0	0) ()	0
Team Totals	160	2	0 48	14	4 20	4 041		5 12	54
1 Otals	100	21			, 21	1		. 14	54

Hazard	– Roger Kirby
Player Olinger Guess Mobelini Hagans Alexander McDaniel Miller Little Pulliam Hail Cornette Francis Totals	$ \begin{array}{cccccccccccccccccccccccccccccccccccc$
Player Schneider Allemang McCauley Eilers Worner White Brooks White Cozzens Hemming Brohm Karrer Totals	$\begin{array}{cccccccccccccccccccccccccccccccccccc$
Player Stinson Demetrius Woodard Page Ennis Weaver Woods Bunnell Bennett Riordan Team Totals	$\begin{array}{c} Caverna - Kim \ Shaw \\ min \ fg \ fga \ ff \ ftareb \ a \ pf \ tp \\ 25 \ 3 \ 13 \ 2 \ 2 \ 3 \ 1 \ 4 \ 8 \\ 24 \ 6 \ 13 \ 2 \ 3 \ 2 \ 0 \ 2 \ 14 \\ 32 \ 7 \ 17 \ 4 \ 5 \ 1 \ 2 \ 3 \ 12 \\ 32 \ 5 \ 4 \ 11 \ 4 \ 5 \ 1 \ 2 \ 3 \ 12 \\ 34 \ 20 \ 1 \ 4 \ 5 \ 1 \ 2 \ 3 \ 12 \\ 34 \ 20 \ 1 \ 4 \ 14 \ 5 \ 1 \ 2 \ 3 \ 12 \\ 34 \ 20 \ 1 \ 4 \ 14 \ 5 \ 1 \ 2 \ 3 \ 12 \\ 34 \ 20 \ 10 \ 3 \ 20 \ 3 \ 4 \ 20 \\ 20 \ 3 \ 9 \ 1 \ 5 \ 9 \ 0 \ 2 \ 7 \\ - \ 0 \ 0 \ 0 \ 0 \ 0 \ 0 \ 0 \ 0 \ 0 \\ 0 \ 0 \$
Player Stakeyn Rose Wilson Johnson Minntefield, D Minntefield, K Ely Parrett Giles Gorham Hatton Hatton Team Totals	$ \begin{array}{cccccccccccccccccccccccccccccccccccc$
Player Higgs Drake Griffin James Thompson Acquisto Greer McFarland Riley James Leak Leak Team Totals	$\begin{array}{c} Owensboro - Bobby Watson\\ min (g fga (t f fareb a p f t p) \\ 32 \ 612 \ 57 \ 612 \ 57 \ 612 \ 14 \ 17 \\ 26 \ 312 \ 0 \ 010 \ 1 \ 4 \ 62 \\ 18 \ 38 \ 1 \ 2 \ 2 \ 1 \ 2 \ 7 \\ 31 \ 38 \ 0 \ 0 \ 0 \ 0 \ 0 \ 0 \ 0 \\ 10 \ 0 \ 1 \ 0 \ 2 \ 1 \ 2 \ 1 \ 0 \ 0 \ 0 \\ 10 \ 0 \ 1 \ 0 \ 2 \ 1 \ 0 \ 0 \ 0 \ 0 \\ 10 \ 0 \ 0 \ 0 \ 0 \ 0 \ 0 \\ 10 \ 0 \ 0 \ 0 \ 0 \ 0 \ 0 \ 0 \\ 10 \ 0 \ 0 \ 0 \ 0 \ 0 \ 0 \ 0 \\ 10 \ 0 \ 0 \ 0 \ 0 \ 0 \ 0 \ 0 \ 0 \\ 10 \ 0 \ 0 \ 0 \ 0 \ 0 \ 0 \ 0 \ 0 \ 0 $

1979 BOYS' STATE TOURNAMENT BOX SCORE INFORMATION

Game No. 6	- Ses	sion	No 1 Cc	. 3					
	Harr	isor	ı Co	un	ty ~	- Vi	rgil	Jer	ikins
Player	mi	n fg	fga 10	۱ ft	fta	reb	а	pt	tp 14
Williams	22 19 32 32 32	5	10	4	4	7	1	- 4	14
Levi	19	3	9 7	02	0	8	2	2	6
Gross	32	4 2 7		2	2	13	0	2	10
Williams	32	2	9	0	0	0	0	4	4
Talbott	32	1	17	3	3	1	2	3	17
Ross	4	3	4	0	1	1	õ	Ő	6
Williams	-7	0	0	0	03	0	0	0	0
Reed	8		0 3	0	0	0 3	0	0	0
Crawford	-	$^{1}_{0}$	0	0	0	0	0	2 0	0 2 0
Gross Jenkins		ő	0	0	0	ő	0	0	ŏ
Custard	-	ő	ő	ő	0	ő	ő	ő	ő
Team		0	0	0	0	1	0	0	0
Totals	160	25	59	9	13	34	5	17	59
					15	54	5	1 /	57
Game No. 7	- Ses								
	West	por	t — I	Chi	ıck	Nale	eva	nko	
Player	mi	n fg	; fga 14	i ft	fta	reb	а	pí 1	tp 15
Edmonds	32	7	14	1	2	4	0	1	15
Ware	mi 32 31 32 32 29	13 1 3 3	23 7	3	2 3 0	15	0	5	29
Gibbs	32	1	7	0	0	8	0	4	2
Turner	32	- 3	7	0	0	2	0	3	6
Baker	29	- 3	8	4	4	3	3	4	10
Moran	1 3	0	0	0	0	1	0	0	0
Jones	3	0	1	0	Ó	1	0	0	0
Mayfield	-	0	0	0	0	0	0	0	0
Mangus	-	0	0	0	0	0	0	0	0
Tarter	-	0	0	0	0	0	0	0	0 0
Martin	-		0			0	0	0	ő
Franklin	-	0	0	0	0		0	0	0
Team	160	27	60	8	9	1 35	3	17	62
Totals	160	27	60	0	9	22	3	17	02
Game No. 8	- Ses	sion	No	. 4					
	Virg		Ro	hΩ	sbo	rne			
Player	mi	n fg 11	g fga 22	i ft	fta	. ret) a	pi	tp
Newsome	32	11	22	4	7	7	1	- 0	26
Newsome May, Mike	23	3	9	0	0	10	0	5	6
McPeek	mi 32 23 31 28 32	3 1	9 2	0	0	1	0	2	2
Kiser	28	2 7	- 8	4	6	4	2	5	8 17
Newsome	32	7	11	3	4	4	4	2 5 3 0	17
Bentley	3	0	1	3	0	0	0	0	0
Rowe		1	5	2	2	1	0	0	4
Bentley Rowe May, Todd Spears	22	1	2	5	- 6	4	0	1	4 7
May, Todd Spears	4	- 0	2	0	0	2	0	0	0
Hall	-	0	ō	0	0	0	0	0	0
Johnson	1	0	1	0	0	0	0	0	0
May, Randy	1	0	0	0	0	0	0	0	0
May, Randy Team						3			
Totals	160			18	25	36	7	16	70
Game No. 9 –	Coori.		10	-					
D		on r	٧U	5					
r	ulask	on ♪ i Co	ount	5 у-	- Da	wid	Fra	iley	
Plaver	Sessio ulask min	on P i Co fg 1	iga	ft i	fta 1		Fra	iley pf	tp
Player	ulask min 32	on M i Co fg 1 8 1	iga	ft i	fta 1	eb a 6	3	pf 51	tp 8
Player Begley	ulask min 32 28	fg 1 8 1 1	iga 16 4	ft 1 2 0	fta 1 2 0	eb a 6 : 3 (a : 3 : 0	pf 51	tp 8 2
Player Begley Cox	ulask min 32 28 34	fg 1 8 1 1	iga 16 4 20	ft 1 2 0	fta 1 2 0 4 1	eb a 6 3 6	a 3 0 3	pf 51 1 21	2 8
Player Begley Cox Thomas Burkett	ulask min 32 28 34 22	fg 1 8 1 1 8 2 3	iga 6 4 2D 7	ft 1 2 0 2 2	fta 1 2 0 4 1 3	eb : 6 3 (6 0	3	pf 51 121 4	2 8 8
Player Begley Cox Thomas Burkett	ulask min 32 28 34 22 27	fg 1 8 1 8 2 3 0	1ga 16 4 20 7 2	ft 1 2 0 2 2 0	fta 1 2 0 4 1 3 0	eb a 6 3 6 6 1 0 1 2 1	a : 3 3 3 3	pf 5 1 1 2 1 4 3	2 8 8 0
Player Begley Cox Thomas Burkett Shadoan Mounce	min 32 28 34 22 27	fg 1 8 1 8 2 3 0	iga 16 4 20 7 2 0	ft 1 2 0 2 2 0 0	fta 1 2 0 4 1 3 0	eb a 6 3 6 0 2 0	a : 3 3 3 3 0 0	pf 5 1 2 1 4 3 0	2 8 8 0 0
Player Begley Cox Thomas Burkett Shadoan Mounce Cole	min 32 28 34 22 27 31	tg 1 8 1 8 2 3 0 0 3	iga 16 4 20 7 2 0 8	ft 1 2 0 2 2 0 0 2	fta 1 2 0 4 1 3 0 2	eb : 6 : 6 : 6 : 0 : 2 : 0 : 5 :	a 3 3 3 3 0 1	pf 5 1 2 1 4 3 0 0	2 8 8 0 0 8
Player Begley Cox Thomas Burkett Shadoan Mounce Cole Wallen	min 32 28 34 22 27 31	tg 1 8 1 8 2 3 0 0 3 0 3 0	iga 16 4 20 7 2 0 8 0	ft 1 2 0 2 2 0 0 2 0 0 2 0	fta 1 2 0 4 1 3 0 2 0 2	eb a 6 3 6 0 2 6 0 5 0 5	a : 3 : 3 : 3 : 3 : 3 : 3 : 5	pf 5 1 2 1 4 3 0 0 0	2 8 8 0 0 8 0 8 0
Player Begley Cox Thomas Burkett Shadoan Mounce Cole Wallen Furlong	min 32 28 34 22 27 31	tg 1 8 1 8 2 0 0 3 0 0 0	iga 16 4 20 7 2 0 8 0 0	ft 1 2 0 2 0 0 2 0 0 2 0 0 0	fta 1 2 0 4 1 3 0 2 0 0 0	eb a 6 3 6 0 2 6 0 5 0 0	a : 3	pf 5 1 2 1 4 3 0 0 0 0 0	2 8 0 0 8 0 8 0 0 8 0 0
Player Begley Cox Thomas Burkett Shadoan Mounce Cole Wallen Furlong Furlong Faulkner	min 32 28 34 22 27 31 -	tg 1 8 1 8 2 0 0 3 0 0 0 0 0	iga 4 20 7 2 0 8 0 0 0	ft 1 2 0 2 2 0 0 2 0 0 0 0 0	fta 1 2 4 1 3 0 2 0 0 0 0 0 0	eb 6 3 6 0 2 0 5 0 0 0	a : 3 : 3 : 3 : 3 : 3 : 5	pf 5 1 2 1 4 3 0 0 0 0 0 0 0	2 8 0 0 8 0 0 8 0 0 0 0
Player Begley Cox Thomas Burkett Shadoan Mounce Cole Wallen Furlong Faulkner Brent	min 32 28 34 22 27 31	tg 1 8 1 8 3 0 0 3 0 0 0 0 0 0 0	ga 16 4 10 7 2 0 8 0 00 0	ft 1 2 0 2 2 0 0 2 0 0 0 0 0 0 0	fta 1 2 4 1 3 0 2 0 0 0 0 0 0 0 0 0 0	eb 6 3 6 0 2 0 5 0 0 0 0 0	a : 3	pf 5 1 2 1 4 3 0 0 0 0 0 0 0 0	2 8 8 0 0 8 0 0 8 0 0 0 0 0 0
Player Begley Cox Thomas Burkett Shadoan Mounce Cole Wallen Furlong Faulkner Brent Shadoan, Mike	min 32 28 34 22 27 31 -	tg 1 8 1 8 2 0 0 3 0 0 0 0 0	ga 16 4 10 7 2 0 8 0 00 0	ft 1 2 0 2 2 0 0 2 0 0 0 0 0	fta 1 2 4 1 3 0 2 0 0 0 0 0 0	eb 6 3 6 0 2 0 5 0 0 0 0 0 0 0	a : 3	pf 5 1 2 1 4 3 0 0 0 0 0 0 0	2 8 0 0 8 0 0 8 0 0 0 0
Player Begley Cox Thomas Burkett Shadoan Mounce Cole Wallen Furlong Faulkner Brent Shadoan, Mike Team	min 32 28 34 22 27 31	tg 1 8 1 8 3 0 0 3 0 0 0 0 0 0 0 0 0 0 0	ga 16 4 10 7 2 0 8 0 0 0 0 0 0	ft 1 2 0 2 2 0 0 2 0 0 0 0 0 0 0 0 0 0	fta 1 2 4 1 3 0 2 0 0 0 0 0 0 0 0 0	eb 6 3 6 0 2 0 5 0 0 0 0 0 0 0 0 0 0 0	a 3 3 3 3 3 3 3 0 0 1 0 0 0 0 0 0	pf 5 1 2 1 2 1 4 3 0 0 0 0 0 0 0 0	2 8 8 0 0 8 0 0 0 0 0 0 0 0 0
Player Begley Cox Thomas Burkett Shadoan Mounce Cole Wallen Furlong Faulkner Brent Shadoan, Mike	min 32 28 34 22 27 31 - -	tg 1 8 1 8 3 0 0 3 0 0 0 0 0 0 0 0 0 0 0	ga 16 4 10 7 2 0 8 0 00 0	ft 1 2 0 2 2 0 0 2 0 0 0 0 0 0 0 0 0 0	fta 1 2 4 1 3 0 2 0 0 0 0 0 0 0 0 0	eb 6 3 6 0 2 0 5 0 0 0 0 0 0 0 0 0 0 0	a 3 3 3 3 3 3 3 0 0 1 0 0 0 0 0 0	pf 5 1 2 1 2 1 4 3 0 0 0 0 0 0 0 0	2 8 8 0 0 8 0 0 8 0 0 0 0 0 0
Player Begley Cox Thomas Burkett Shadoan Mounce Cole Wallen Furlong Faulkner Brent Shadoan, Mike Team Totals	min 32 28 34 22 27 31 	fg 1 8 1 1 8 2 3 0 0 0 3 0 0 0 0 0 0 0 0 0 0 0 0 0 0 0	fga 66 420 7 2 0 8 0 0 0 0 0 0 0 57	ft 1 2 0 2 2 0 0 2 0 0 0 0 0 0 0 0 0 0 0 0	fta 1 2 4 1 3 0 2 0 0 0 0 0 0 0 0 0	eb 6 3 6 0 2 0 5 0 0 0 0 0 0 0 0 0 0 0	a 3 3 3 3 3 3 3 0 0 1 0 0 0 0 0 0	pf 5 1 2 1 2 1 4 3 0 0 0 0 0 0 0 0	2 8 8 0 0 8 0 0 0 0 0 0 0 0 0
Player Begley Cox Thomas Burkett Shadoan Mounce Cole Wallen Faulkner Brent Brent Shadoan, Mike Team Totals Garne No.10	min 32 28 34 22 27 31 	fg = 1 8 = 1 1 = 2 3 = 0 0 = 0	fga 642072080000 57 No. - K	ft 1 2 0 2 2 0 0 2 0 0 0 0 0 0 0 0 0 0 0 0	fta 1 2 0 4 1 3 0 0 2 0 0 0 0 0 0 0 0 0 0	eb : 6 : 0 : 2 : 0	a 3 3 3 3 3 3 3 0 0 1 0 0 0 0 0 0	pf 5 1 2 1 2 1 4 3 0 0 0 0 0 0 0 0	2 8 8 0 0 8 0 0 0 0 0 0 0 0 0
Player Begley Cox Thomas Burkett Shadoan Mounce Cole Wallen Faulkner Brent Brent Shadoan, Mike Team Totals Garne No.10	min 32 28 34 22 27 31 	fg = 1 8 = 1 1 = 2 3 = 0 0 = 0	fga 642072080000 57 No. - K	ft 1 2 0 2 2 0 0 2 0 0 0 0 0 0 0 0 0 0 0 0	fta 1 2 0 4 1 3 0 0 2 0 0 0 0 0 0 0 0 0 0 0 0 0 0 0 0	eb 3 6 3 0 2 0 0 5 0 0 0 0 0 0 0 0 0 0 0 0 0 0 0 0 0	a :: 33 33 33 00 10 00 00 00 10 00 00 00 00 00 00	pf 5 1 2 1 2 1 4 3 0 0 0 0 0 0 0 0 0 0 0 0 0 0 0 0 0 0 0	2 8 8 0 0 8 0 0 0 0 0 5 4
Player Begley Cox Thomas Burkett Shadoan Mounce Cole Wallen Furlong Faulkner Brent Shadoan, Mike Team Totals Garne No.10- Player	min 32 28 34 22 27 31 	fg = 1 8 = 1 1 = 2 3 = 0 0 = 0	fga 66 420 72 08 00 00 0 57 No. - K 11	ft 1 2 0 2 2 0 0 2 0 0 0 0 0 0 0 0 0 0 0 0	fta 1 2 0 4 1 3 0 0 2 0 0 0 0 0 0 0 0 0 0 0 0 0 0 0 0	eb : 6 : 0	a : 33 33 33 33 33 33 33 33 30 33 30 33 30 33 30 30	pf 5 1 2 1 4 3 0 0 0 0 0 0 0 0 5 5 5 5	2 8 8 0 0 8 0 0 0 0 0 0 5 4 tp 17
Player Begley Cox Thomas Burkett Shadoan Mounce Cole Wallen Furlong Faulkner Brent Shadoan, Mike Team Totals Game No.10 Player Stinson Eord	min 32 28 34 22 27 31 	fg = 1 8 = 1 1 = 2 3 = 0 0 = 0	fga 66 420 72 08 00 00 0 57 No. - K 11	ft 1 2 0 2 2 0 0 2 0 0 0 0 0 0 0 0 0 0 0 0	fta 1 2 0 4 1 3 0 0 2 0 0 0 0 0 0 0 0 0 0 0 0 0 0 0 0	eb : 6 : 0	a :: 33 :: 30 :: 33 :: 30 :: 33 :: 30 :: 31 :: 3	pf 5 1 2 1 4 3 0 0 0 0 0 0 5 5 4	2 8 8 0 0 8 0 0 0 0 0 0 5 4 tp 17 9
Player Begley Cox Thomas Burkett Shadoan Mounce Cole Wallen Furlong Faulkner Brent Shadoan, Mike Team Totals Garne No.10 Player Stinson Ford Woodard	min 32 28 34 22 27 31 	fg = 1 8 = 1 1 = 2 3 = 0 0 = 0	fga 66 420 7 2 0 8 0 0 0 0 57 No. - K fga 11 8 17	$\begin{array}{c} \text{ft} \\ 2\\ 2\\ 0\\ 2\\ 2\\ 0\\ 0\\ 0\\ 0\\ 0\\ 0\\ 0\\ 0\\ 0\\ 0\\ 0\\ 0\\ 0\\$	fta 1 2 0 4 1 3 0 0 2 0 0 0 0 0 0 0 0 0 0 0 0 0 0 0 0	eb : 6 : 6 : 6 : 0	a :: 33 :: 30 :: 33 :: 30 :: 33 :: 30 :: 31 :: 3	pf 5 1 2 1 2 1 4 3 0 0 0 0 0 0 0 0 0 0 0 0 5 5 4 4	2 8 8 0 0 8 0 0 0 0 0 0 0 5 4 tp 17 9 19
Player Begley Cox Thomas Burkett Shadoan Mounce Cole Wallen Furlong Faulkner Brent Shadoan, Mike Team Totals Garne No.10 Player Stinson Ford Woodard	min 32 28 34 22 27 31 	$ \begin{array}{c} \text{fg :} \\ 8 \\ 1 \\ 1 \\ 8 \\ 2 \\ 3 \\ 0 \\ 0 \\ 0 \\ 0 \\ 0 \\ 0 \\ 0 \\ 0 \\ 0$	fga 66 420 720800000 57 No. - fga 11 8 17 8	ft 1 20220020000 8 5 im ft 5 1110	$ \begin{array}{c} \text{fta I} \\ 2 \\ 0 \\ 4 \\ 1 \\ 3 \\ 0 \\ 0 \\ 2 \\ 0 \\ 0 \\ 0 \\ 0 \\ 0 \\ 0 \\ 0$	eb 3 6 3 6 0 2 4 0 5 0 0 0 5 0 0 0 0 0 6 88 1 5 17 4	a :: 33 :: 30 :: 33 :: 30 :: 33 :: 30 :: 31 :: 3	pf 5 1 2 1 2 1 4 3 0 0 0 0 0 0 0 0 0 0 0 0 5 5 4 4	2 8 8 0 0 8 0 0 0 0 0 0 0 5 4 tp 17 9 19
Player Begley Cox Thomas Burkett Shadoan Mounce Cole Wallen Fuulong Faulkner Brent Shadoan, Mike Team Totals Game No.10 Player Stinson Ford Woodard Peage	min 32 28 34 22 27 - - - - - - - - - - - - - - - - -	fg = 1 8 = 1 1 = 2 3 = 0 0 = 0 1 = 1 1 = 2 0 = 0 0 = 0 0 = 0 0 = 0 1 = 1 1 = 1	fga 66 420 720800000 57 No. - fga 11 8 17 8	ft 1 202200200000 8 5 im ft 5 11101	$ \begin{array}{c} \text{fta I} \\ 2 \\ 0 \\ 4 \\ 1 \\ 3 \\ 0 \\ 0 \\ 2 \\ 0 \\ 0 \\ 0 \\ 0 \\ 0 \\ 0 \\ 0$	eb : 6 : : : : : : : : : : : : : : : : : :	a : : : : : : : : : : : : : : : : : : :	pf = 1 = 1 = 1 = 1 = 1 = 1 = 1 = 1 = 1 =	2 8 8 0 0 8 0 0 0 0 0 0 0 5 4 tp 17 9 19
Player Begley Cox Thomas Burkett Shadoan Mounce Cole Wallen Furlong Faulkner Brent Shadoan, Mike Team Totals Game No.10 Player Stinson Ford Woodard Percel Page Ennis	min 32 28 34 22 27 - - - - - - - - - - - - - - - - -	$\begin{array}{c} \text{fg : } \\ \text{fg : } \\ 8 \end{array} \\ 1 \\ 2 \\ 3 \\ 0 \\ 0 \\ 3 \\ 0 \\ 0 \\ 0 \\ 0 \\ 0 \\ 0$	fga 66 4 20 7 2 0 8 0 0 0 0 0 0 0 5 7 No. K fga 11 8 17 8 20 2	ft 1 202200200000 8 5 im ft 5 11010	$ \begin{array}{c} \text{fta I} \\ 2 \\ 0 \\ 4 \\ 1 \\ 3 \\ 0 \\ 0 \\ 2 \\ 0 \\ 0 \\ 0 \\ 0 \\ 0 \\ 0 \\ 0$	$\begin{array}{c} \text{eb} & \\ 6 & \\ 6 & \\ 3 & \\ 0 & \\ 2 & \\ 0$	a : 33 33 33 00 10 00 00 00 00 00 00 00 00 00 10 00 0	$pf \\ 5 \\ 1 \\ 1 \\ 2 \\ 1 \\ 4 \\ 3 \\ 0 \\ 0 \\ 0 \\ 0 \\ 0 \\ 0 \\ 0 \\ 0 \\ 0$	2 8 8 0 0 0 0 0 0 0 0 0 0 0 0 0 0 0 0 0
Player Begley Cox Thomas Burkett Shadoan Mounce Cole Wallen Furlong Faulkner Brent Totals Game No.10 Player Stinson Ford Woodard Percel Prage Ennis Weaver	min 32 28 34 22 27 - - - - - - - - - - - - - - - - -	$\begin{array}{c} \text{fg : } \\ \text{fg : } \\ 8 \end{array} \\ 1 \\ 2 \\ 3 \\ 0 \\ 0 \\ 3 \\ 0 \\ 0 \\ 0 \\ 0 \\ 0 \\ 0$	fga 66 40 7 2 0 8 0 0 0 0 0 0 0 0 0 0 0 0 0 0 0 0 0	ft 1 20220020000 8 5 im ft 5 1 1 0 1 0 0	$ \begin{array}{c} \text{fta r} \\ 2 \\ 0 \\ 4 \\ 1 \\ 3 \\ 0 \\ 0 \\ 0 \\ 0 \\ 0 \\ 0 \\ 0 \\ 0 \\ 0$	$\begin{array}{c} \text{eb} & \\ 6 & \\ 6 & \\ 3 & \\ 0 & \\ 2 & \\ 0$	a : : : : : : : : : : : : : : : : : : :	$pf \\ 5 \\ 1 \\ 1 \\ 2 \\ 1 \\ 4 \\ 3 \\ 0 \\ 0 \\ 0 \\ 0 \\ 0 \\ 0 \\ 0 \\ 0 \\ 0$	2 8 8 0 0 0 8 0 0 0 0 0 6 4 tp 17 9 19 10 15 2 0
Player Begley Cox Thomas Burkett Shadoan Mounce Cole Gulten Furlong Faulknet Brent Brent Brent Totals Game No.10 Player Stinson Ford Woodard Percel Page Ennis Weaver Woods	min 32 28 34 22 27 - - - - - - - - - - - - - - - - -	$ \begin{array}{c} \text{fg} & \text{fg} \\ 8 & 1 \\ 1 & 2 \\ 3 \\ 0 \\ 0 \\ 0 \\ 0 \\ 0 \\ 0 \\ 0 \\ 0 \\ 0$	fga 66 420 72080000 57 No. - fga 11 87 820210	ft 1 20220020000 8 5 im ft 5 1 1 0 1 0 0 0	$ \begin{array}{c} \text{fta I} \\ 2 \\ 0 \\ 4 \\ 1 \\ 3 \\ 0 \\ 0 \\ 0 \\ 0 \\ 0 \\ 0 \\ 0 \\ 0 \\ 0$	$\begin{array}{c} \text{eb} & \\ 6 & \\ 6 & \\ 3 & 6 \\ 0 & \\ 2 & \\ 0 & \\ 5 & \\ 0 & \\$	a : : : : : : : : : : : : : : : : : : :	$pf \\ 5 \\ 1 \\ 1 \\ 2 \\ 1 \\ 4 \\ 3 \\ 0 \\ 0 \\ 0 \\ 0 \\ 0 \\ 0 \\ 0 \\ 0 \\ 0$	2 8 8 0 0 0 8 8 0 0 0 0 0 0 0 5 4 tp 17 9 19 10 15 2 0 0
Player Begley Cox Thomas Burkett Shadoan Mounce Cole Wallen Fuulong Faulkner Brent Shadoan, Mike Team Totals Game No.10 Player Stinson Ford Woodard Peage Ennis Weaver Woods Bunnell	min 32 28 34 22 27 31 - - - - - - - - - - - - - - - - - -	$ \begin{array}{c} fg \\ g \\ 8 \\ 1 \\ 2 \\ 3 \\ 0 \\ 0 \\ 0 \\ 0 \\ 0 \\ 0 \\ 0 \\ 0 \\ 0$	fga 664 20720800000 57 No. fga 11878 202100	ft 1 202220020000 8 5 im ft 5 1 11010000	$ \begin{array}{c} \text{fta r} \\ 2 \\ 0 \\ 4 \\ 1 \\ 3 \\ 0 \\ 0 \\ 2 \\ 0 \\ 0 \\ 0 \\ 0 \\ 0 \\ 0 \\ 0$	$\begin{array}{c} \text{eb} \\ 6 \\ 6 \\ 3 \\ 6 \\ 0 \\ 2 \\ 0 \\ 5 \\ 0 \\ 0 \\ 0 \\ 0 \\ 0 \\ 0 \\ 0 \\ 0$	a 300 3300 1000000 0 1 a 0 40211000	pf 1 1 2 1 1 2 1 4 3 0 0 0 0 0 0 5 5 9 0 0 0 0 0 0 0 0 0 0 0	2 8 8 0 0 8 0 0 0 0 0 0 5 4 tp 17 9 9 10 15 2 0 0 0
Player Begley Cox Thomas Burkett Shadoan Mounce Cole Wallen Furlong Faulkner Brent Shadoan, Mike Team Totals Game No.10 Player Stinson Ford Woodard Percel Page Ennis Weaver Weavet Woods Bunnell Bennett	min 32 28 34 22 27 31 - - - Sess Caver mii 22 29 31 29 31 29 31 12 2 2 1 12 1	$\begin{array}{c} \text{fg} \\ \text{fg} \\ \text{1} \\ \text{1} \\ \text{2} \\ \text{3} \\ 0 \\ 0 \\ 0 \\ 0 \\ 0 \\ 0 \\ 0 \\ 0 \\ 0 \\ $	fga 66 40 72080000 57 No.Ka 118 17820 21000	ft 1 202220020000 8 5 im ft 5 1 110100000	$ \begin{array}{c} \text{fta r} \\ 2 \\ 0 \\ 4 \\ 1 \\ 3 \\ 0 \\ 0 \\ 2 \\ 0 \\ 0 \\ 0 \\ 0 \\ 0 \\ 0 \\ 0$	$\begin{array}{c} \text{eb} \\ 6 \\ 6 \\ 0 \\ 2 \\ 0 \\ 0 \\ 0 \\ 0 \\ 0 \\ 0 \\ 0 \\ 0$	a 3000000000000000000000000000000000000	$\begin{array}{c} pf \\ 5 \\ 1 \\ 1 \\ 2 \\ 1 \\ 1$	2 8 8 0 0 0 8 0 0 0 0 0 0 0 0 0 0 0 0 0
Player Begley Cox Thomas Burkett Shadoan Mounce Cole Wallen Furlong Faulkner Brent Shadoan, Mike Team Totals Game No.10 Player Stinson Ford Game No.10 Player Stinson Ford Page Ennis Weaver Weaver Weaver Bunnell Bennett Riordan	min 32 28 34 22 27 31 - - - - - - - - - - - - - - - - - -	$ \begin{array}{c} fg \\ g \\ 8 \\ 1 \\ 2 \\ 3 \\ 0 \\ 0 \\ 0 \\ 0 \\ 0 \\ 0 \\ 0 \\ 0 \\ 0$	fga 664 20720800000 57 No. fga 11878 202100	ft 1 202220020000 8 5 im ft 5 1 11010000	$ \begin{array}{c} \text{fta r} \\ 2 \\ 0 \\ 4 \\ 1 \\ 3 \\ 0 \\ 0 \\ 2 \\ 0 \\ 0 \\ 0 \\ 0 \\ 0 \\ 0 \\ 0$	$ \begin{array}{c} \text{eb} \\ 6 \\ 6 \\ 0 \\ 2 \\ 0 \\ 0 \\ 0 \\ 0 \\ 0 \\ 0 \\ 0 \\ 0$	a 300 3300 1000000 0 1 a 0 40211000	$pf \\ 5 \\ 1 \\ 1 \\ 2 \\ 1 \\ 4 \\ 3 \\ 0 \\ 0 \\ 0 \\ 0 \\ 0 \\ 0 \\ 0 \\ 0 \\ 0$	2 8 8 0 0 8 0 0 0 0 0 0 5 4 tp 17 9 9 10 15 2 0 0 0
Player Begley Cox Thomas Burkett Shadoan Mounce Cole Wallen Furlong Faulkner Brent Brent Totals Game No.10 Player Player Player Stinson Ford Woodard Percel Page Ennis Weaver Weavet Woods Bunnell Bennett Riordan Team	min 32 28 34 22 27 31 - - - - - - - - - - - - - - - - - -	$ \begin{array}{c} fg \\ fg \\ 8 \\ 1 \\ 1 \\ 2 \\ 3 \\ 0 \\ 0 \\ 0 \\ 0 \\ 0 \\ 0 \\ 0 \\ 0 \\ 0$		ft 1 2022002200000 8 5 im ft 5 1 1 1 0 0 0 0 0 0 0 0 0 0 0 0 0 0 0 0	$ \begin{array}{c} \text{fta r} \\ 2 \\ 0 \\ 4 \\ 1 \\ 3 \\ 0 \\ 2 \\ 0 \\ 0 \\ 0 \\ 0 \\ 0 \\ 0 \\ 0 \\ 0$	$\begin{array}{c} \text{eb} \\ 6 \\ 6 \\ 0 \\ 0 \\ 0 \\ 0 \\ 0 \\ 0 \\ 0 \\ 0$	a 300 3300 00000000000000000000000000000	$ \begin{array}{c} \text{pf} \\ \text{5} \\ 1 \\ 1 \\ 2 \\ 1 \\ 4 \\ 3 \\ 0 \\ 0 \\ 0 \\ 0 \\ 0 \\ 0 \\ 0 \\ 0 \\ 0$	2 8 8 0 0 0 8 0 0 0 0 0 0 0 0 0 0 0 0 0
Player Begley Cox Thomas Burkett Shadoan Mounce Cole Wallen Furlong Faulkner Brent Shadoan, Mike Team Totals Game No.10 Player Stinson Ford Game No.10 Player Stinson Ford Page Ennis Weaver Weaver Weaver Bunnell Bennett Riordan	min 32 28 34 22 27 31 - - - Sess Caver mii 22 29 31 29 31 29 31 12 2 2 1 12 1	$\begin{array}{c} \text{fg} \\ \text{fg} \\ \text{1} \\ \text{1} \\ \text{2} \\ \text{3} \\ 0 \\ 0 \\ 0 \\ 0 \\ 0 \\ 0 \\ 0 \\ 0 \\ 0 \\ $	fga 66 40 72080000 57 No.Ka 118 17820 21000	ft 1 202220020000 8 5 im ft 5 1 110100000	$ \begin{array}{c} \text{fta r} \\ 2 \\ 0 \\ 4 \\ 1 \\ 3 \\ 0 \\ 2 \\ 0 \\ 0 \\ 0 \\ 0 \\ 0 \\ 0 \\ 0 \\ 0$	$ \begin{array}{c} \text{eb} \\ 6 \\ 6 \\ 0 \\ 2 \\ 0 \\ 0 \\ 0 \\ 0 \\ 0 \\ 0 \\ 0 \\ 0$	a 300 3300 00000000000000000000000000000	$ \begin{array}{c} \text{pf} \\ \text{5} \\ 1 \\ 1 \\ 2 \\ 1 \\ 4 \\ 3 \\ 0 \\ 0 \\ 0 \\ 0 \\ 0 \\ 0 \\ 0 \\ 0 \\ 0$	2 8 8 0 0 0 8 0 0 0 0 0 0 0 0 0 0 0 0 0

	N C II D EIII
Player Williams Boyd Youngblood Clymer Beale Wyatt Moss Pyle Parrott Biggers Flood Moss Team Totals	$\begin{array}{c c c c c c c c c c c c c c c c c c c $
Player Fischer Malone Muntis Sullivan Vories Malone Bowdy Dees Vogel Ling Contey Redmond Team Totals	$\begin{array}{c c c c c c c c c c c c c c c c c c c $
Player Hart Nance Young Barnett Davie Owen Jordan Morehead Evans Harris Dooley Maybray Team Totals	$\begin{array}{c} \mbox{Christian County} - Lyle Dunbar \\ \mbox{min } fg fga ft fta reb a $ $ $ $ $ $ $ $ $ $ $ $ $ $ $ $ $ $ $
Player Cherry Lewis Anthony, T Lawson Shobe East Barrick Dunn Anthony, R Embry, T Embry, B Gibbs Team Totals Player	$\begin{array}{c} \text{Warren East} - \text{Dallas Embry} \\ \min fg \ fga \ ft \ fta \ reb \ a \ pf \ tp \\ 26 \ 3 \ 10 \ 0 \ 0 \ 2 \ 3 \ 5 \ 5 \ 11 \ 2 \\ 35 \ 6 \ 11 \ 0 \ 3 \ 15 \ 5 \ 11 \ 2 \\ 35 \ 5 \ 8 \ 1 \ 1 \ 8 \ 2 \ 5 \ 11 \ 1 \\ 35 \ 3 \ 10 \ 2 \ 2 \ 7 \ 3 \ 2 \ 8 \\ 27 \ 7 \ 21 \ 2 \ 4 \ 5 \ 0 \ 1 \ 2 \ 1 \ 2 \ 1 \\ 20 \ 0 \ 3 \ 2 \ 3 \ 0 \ 0 \ 1 \ 2 \ 2 \ 7 \ 3 \ 2 \ 8 \\ 27 \ 7 \ 21 \ 2 \ 4 \ 5 \ 0 \ 0 \ 0 \ 0 \ 0 \ 0 \ 0 \ 0 \ 0$
Player Staketin Rose Wilson Johnson Minniefield,K Giles Ely Parrett Gorham Hatton Budzinski Team Totals	$\begin{array}{cccccccccccccccccccccccccccccccccccc$

1979 BOYS' STATE TOURNAMENT BOX SCORE INFORMATION

Game No. 11	- Session 6	
Playar	Ashland Blazer – Paul Patterson min fg fga ft fta reb a pf tp	
Player McCauley		
Smith	$\begin{array}{cccccccccccccccccccccccccccccccccccc$	
Anders	$\begin{array}{cccccccccccccccccccccccccccccccccccc$	
Cobb	24 1 8 2 2 3 3 3 4	
Henderson Tipton	$\begin{array}{cccccccccccccccccccccccccccccccccccc$	
Withrow	$\begin{array}{cccccccccccccccccccccccccccccccccccc$	
Anderson	4 0 0 0 0 0 1 1 0	
Brown	4 0 0 0 0 0 1 1 0 - 0 0 0 0 0 0 0 0 0	
Haller	- 0 0 0 0 0 0 0 0	
Daniel	- 0 0 0 0 0 0 0 0	
Team	4 160 21 51 12 13 29 12 18 54	
Totals		
Game No. 12	- Session 6	
Player	Highlands – Ken Shields min fg fga ft fta reb a pf tp	
Player Malone	min fg fga ft fta reb a pf tp 14 2 6 1 2 4 2 5 5	
Fisher	14 2 6 1 2 4 2 5 5 32 4 7 2 5 3 0 2 10	
Muntis	32 9 16 0 0 15 0 3 18	
Vories Sullivan	32 3 13 0 0 6 5 2 6 32 6 11 1 2 4 4 5 13	
Sullivan	$\begin{array}{cccccccccccccccccccccccccccccccccccc$	
Malone, D Vogel	$\begin{array}{cccccccccccccccccccccccccccccccccccc$	
Ling	- 0 0 0 0 0 0 0 0 0	
Dees	- 0 0 0 0 0 0 0 0	
Bowdy	13 0 0 0 0 0 0 0 0	
Redmond	- 0 0 0 0 0 0 0 0	
Conley	- 0 0 0 0 0 0 0 0 0 0 0 2	
Team Totals	160 24 53 4 9 34 11 17 52	
Game No. 13	Warran Fast - Dallas Embry	
Player	$\begin{array}{c} \text{min fg fga ft fta reb a } \text{pf tp} \\ 24 & 6 & 12 & 5 & 6 & 3 & 0 & 1 & 17 \\ 32 & 4 & 9 & 4 & 6 & 9 & 3 & 1 & 12 \\ \end{array}$	
Cherry	min fg fga ft fta reb a pf tp 24 6 12 5 6 3 0 1 17 32 4 9 4 6 9 3 1 12	
Lewis	$ \begin{array}{cccccccccccccccccccccccccccccccccccc$	
Anthony	24 4 5 1 3 5 0 4 9	
Lawson	$\begin{array}{cccccccccccccccccccccccccccccccccccc$	
Shobe Embry, T.	- 0 0 0 0 0 0 0 0 0	
East	$\begin{array}{cccccccccccccccccccccccccccccccccccc$	
Barrick	$\begin{array}{cccccccccccccccccccccccccccccccccccc$	
Barrick Dunn	8 2 2 1 3 2 0 1 5 8 1 3 0 0 2 0 0 2	
Barrick Dunn Johnson	$\begin{array}{cccccccccccccccccccccccccccccccccccc$	
Barrick Dunn Johnson Pillow	- 0 0 0 0 0 0 0 0	
Barrick Dunn Johnson Pillow Embry, B.	- 0 0 0 0 0 0 0 0 0 0 4	
Barrick Dunn Johnson Pillow Embry, B. Team	$ \begin{array}{cccccccccccccccccccccccccccccccccccc$	
Barrick Dunn Johnson Pillow Embry, B. Team Totals	$\begin{array}{cccccccccccccccccccccccccccccccccccc$	
Barrick Dunn Johnson Pillow Embry, B. Team Totals Game No. 14	- 0 0 0 0 0 0 0 0 0 0 160 22 57 15 25 33 5 13 59 - Session 7 Mayfield - Roger Fields	
Barrick Dunn Johnson Pillow Embry, B. Team Totals Game No. 14 Plaver	- 0 0 0 0 0 0 0 0 0 0 160 22 57 15 25 33 5 13 59 - Session 7 Mayfield - Roger Fields	
Barrick Dunn Johnson Pillow Embry, B. Team Totals Game No. 14 Player Williams	- 0 0 0 0 0 0 0 0 0 0 160 22 57 15 25 33 5 13 59 - Session 7 Mayfield - Roger Fields	
Barrick Dunn Johnson Pillow Embry, B. Team Totals Game No. 14 Player Williams Boyd	$\begin{array}{cccccccccccccccccccccccccccccccccccc$	
Barrick Dunn Johnson Pillow Embry, B. Team Totals Game No. 14 Player Williams Bovd Youngblood	- 0 0 0 0 0 0 0 0 0 0 4 160 22 57 15 25 33 5 13 59 - Session 7 Mayfield - Roger Fields min fg fga ff fta reb a pf tp 23 3 19 0 1 6 2 3 6 32 3 0 1 2 4 0 1 7	
Barrick Dunn Johnson Pillow Embry, B. Team Totals Game No. 14 Player Williams Bovd Youngblood Clymer Beale	- 0 0 0 0 0 0 0 0 0 0 4 160 22 57 15 25 33 5 13 59 - Session 7 Mayfield - Roger Fields min fg fga ff fta reb a pf tp 23 3 19 0 1 6 2 3 6 32 3 0 1 2 4 0 1 7	
Barrick Dunn Johnson Pillow Embry, B. Team Totals Game No. 14 Player Williams Bovd Youngblood Clymer Beale Wvatt	- 0 0 0 0 0 0 0 0 0 0 4 160 22 57 15 25 33 5 13 59 - Session 7 Mayfield - Roger Fields min fg fga ff fta reb a pf tp 23 3 19 0 1 6 2 3 6 32 3 0 1 2 4 0 1 7	
Barrick Dunn Johnson Pillow Embry, B. Team Totals Game No. 14 Player Williams Bovd Youngblood Clymer Beale Wyatt Moss	- 0 0 0 0 0 0 0 0 0 0 4 160 22 57 15 25 33 5 13 59 - Session 7 Mayfield - Roger Fields min fg fga ff fta reb a pf tp 23 3 19 0 1 6 2 3 6 32 3 0 1 2 4 0 1 7	
Barrick Dunn Johnson Pillow Embry, B. Team Totals Game No. 14 Player Williams Bood Youngblood Clymer Beale Wyatt Moss Pyele	- 0 0 0 0 0 0 0 0 0 0 4 160 22 57 15 25 33 5 13 59 - Session 7 Mayfield - Roger Fields min fg fga ff fta reb a pf tp 23 3 19 0 1 6 2 3 6 32 3 0 1 2 4 0 1 7	
Barrick Dunn Johnson Pillow Embry, B. Team Totals Game No. 14 Player Williams Bovd Youngblood Clymer Beale Wyatt Moss Pyle Parrott	$\begin{array}{cccccccccccccccccccccccccccccccccccc$	
Barrick Dunn Johnson Pillow Embry, B. Team Totals Game No. 14 Player Williams Bovd Youngblood Clymer Beale Wyatt Moss Pyle Parrott Biggers Flood	$\begin{array}{cccccccccccccccccccccccccccccccccccc$	
Barrick Dunn Johnson Pillow Embry, B. Team Totals Game No. 14 Player Williams Bovd Youngblood Clymer Beale Wyatt Moss Pyle Parrott Biggers Flood	$\begin{array}{cccccccccccccccccccccccccccccccccccc$	
Barrick Dunn Johnson Pillow Embry, B. Team Totals Game No. 14 Player Williams Bovd Youngblood Clymer Beale Wyatt Moss Pyle Parrott Biggers Flood Moss, T. Team	$\begin{array}{cccccccccccccccccccccccccccccccccccc$	
Barrick Dunn Johnson Pillow Embry, B. Team Totals Game No. 14 Player Williams Bovd Youngblood Clymer Beale Wyatt Moss Pyle Parrott Biggers Flood Moss, T. Team Totals	$\begin{array}{cccccccccccccccccccccccccccccccccccc$	
Barrick Dunn Johnson Pillow Embry, B. Game No. 14 Player Williams Bovd Youngblood Clymer Beale Wyatt Moss Pyle Parrott Biggers Flood Moss, T. Team Totals Game No. 15	$\begin{array}{cccccccccccccccccccccccccccccccccccc$	
Barrick Dunn Johnson Pillow Embry, B. Game No. 14 Player Williams Bovd Youngblood Clymer Beale Wyatt Moss Pyle Parrott Biggers Flood Moss, T. Team Totals Game No. 15	$\begin{array}{cccccccccccccccccccccccccccccccccccc$	
Barrick Dunn Johnson Pillow Embry, B. Team Totals Game No. 14 Player Williams Bovd Youngblood Clymer Beale Wyatt Moss Pyle Parrott Biggers Flood Moss, T. Team Totals Game No. 15 Player	$\begin{array}{cccccccccccccccccccccccccccccccccccc$	
Barrick Dunn Johnson Pillow Embry, B. Game No. 14 Player Williams Bovd Youngblood Clymer Beale Wyatt Moss Pyle Parrott Biggers Flood Moss, T. Team Totals Game No. 15 Player Stakelin Rose	$\begin{array}{cccccccccccccccccccccccccccccccccccc$	
Barrick Dunn Johnson Pillow Embry, B. Team Totals Game No. 14 Player Williams Bovd Youngblood Clymer Beale Wyatt Moss Pyle Parrott Biggers Flood Moss, T. Team Totals Game No. 15 Player Stakelin Rose Wilson	$\begin{array}{cccccccccccccccccccccccccccccccccccc$	
Barrick Dunn Johnson Pillow Embry, B. Team Totals Game No. 14 Player Williams Bovd Youngblood Clymer Beale Wyatt Moss Fyle Parrott Biggers Flood Moss, T. Team Totals Game No. 15 Player Stakelin Rose Wilson Johnson	$\begin{array}{cccccccccccccccccccccccccccccccccccc$	
Barrick Dunn Johnson Pillow Embry, B. Team Totals Game No. 14 Player Williams Bovd Youngblood Clymer Beale Wyatt Moss Pyle Parrott Biggers Flood Moss, T. Team Totals Game No. 15 Player Stakelin Rose Nison Johnson Minnifield, D.	$\begin{array}{cccccccccccccccccccccccccccccccccccc$	
Barrick Dunn Johnson Pillow Embry, B. Team Totals Game No. 14 Player Williams Bovd Youngblood Clymer Beale Wyatt Moss Fyle Partott Biggers Flood Moss, T. Team Totals Game No. 15 Player Stakelin Rose Wilson Johnson Minnifield, K	$\begin{array}{cccccccccccccccccccccccccccccccccccc$	
Barrick Dunn Johnson Pillow Embry, B. Game No. 14 Player Williams Bovd Youngblood Clymer Beale Wyatt Moss Flood Moss, T. Team Totals Game No. 15 Player Stakelin Rose Johnson Johnson Minnifield, D. Minnifield, D.	$\begin{array}{cccccccccccccccccccccccccccccccccccc$	
Barrick Dunn Johnson Pillow Embry, B. Team Totals Game No. 14 Player Williams Bovd Youngblood Clymer Beale Wyatt Moss Yle Parrott Biggers Flood Moss, T. Team Totals Game No. 15 Player Stakelin Rose Wilson Johnson Minnifield, D. Minnifield, D.	$\begin{array}{cccccccccccccccccccccccccccccccccccc$	
Barrick Dunn Johnson Pillow Embry, B. Team Totals Game No. 14 Player Williams Bovd Youngblood Clymer Beale Wyatt Moss Pyle Parrott Biggers Flood Moss, T. Team Totals Game No. 15 Player Stakelin Rose Wilson Johnson Minnifield, D. Minnifield, D. Minnifield, S.	$\begin{array}{cccccccccccccccccccccccccccccccccccc$	
Barrick Dunn Johnson Pillow Embry, B. Game No. 14 Player Williams Bovd Youngblood Clymer Beale Wyatt Moss Clymer Beale Wyatt Moss Flood Moss, T. Team Totals Game No. 15 Player Stakelin Rose Wilson Johnson Minnifield, D. Minnifield, K. Ely Parrett Gorham Giles Budzinski	$\begin{array}{cccccccccccccccccccccccccccccccccccc$	
Barrick Dunn Johnson Pillow Embry, B. Team Totals Game No. 14 Player Williams Bovd Youngblood Clymer Beale Wyatt Moss Pyle Parrott Biggers Flood Moss, T. Totals Game No. 15 Player Stakelin Rose Wilson Minnifield, D. Minnifield, D. Minnifield, D. Minnifield, D. Minnifield, D. Minnifield, S. Ely Parrett Gorham Giles Budzinski Hatton	$\begin{array}{cccccccccccccccccccccccccccccccccccc$	
Barrick Dunn Johnson Pillow Embry, B. Game No. 14 Player Williams Bovd Youngblood Clymer Beale Wyatt Moss Clymer Beale Wyatt Moss Flood Moss, T. Team Totals Game No. 15 Player Stakelin Rose Wilson Johnson Minnifield, D. Minnifield, K. Ely Parrett Gorham Giles Budzinski	$\begin{array}{cccccccccccccccccccccccccccccccccccc$	

)X	SCORE	INF	OR	MA	VT.	10	N				
			Mayf mir 26 30 29 32 32 32	ïeld	_	Rog	er I	Fiel 7 3 12 2 0 0 0 0 0 0 0 0 0 0	ds		
P	ayer		mi	n fg	fg	a ft	fta	ret	5 a	pi	f tp
w	illiams		26	4	13	0	1	7	4	2	8
B	oyd oungblood		30	ield n fg 4 1 10 4	fg 13 3 15 8	0	2	3	4	4	2
- I	oungelood		29	10	15	4	2	12	0	3	24
B	eale		32	3	4	0	2	2	3	1	6
Ŵ	oungblood lymer eale yatt oss yle arrott iggers lood oss Team Totals		11	ŏ	4 2 0 0 0	2	$\tilde{2}$	$\tilde{2}$	1 3 1	pi 2 4 3 0 1 2 0 0 0 0 0 0 0 0	f tp 8 24 14 6 2 0 0
Μ	oss		-	0	ō	ō	ō	ō	Ō	ō	ō
P	/le		-	0	0	0	0	0	0 0 0	0	0
- Pa	irrott		-	0	0	0	0	0	0	0	0
- Bi	lggers		-	0	0	0	0	0	0	0	0
M	oss			0000000	0000	0	ő	ő	0 0 0	0	0 0 0
	Team			0	0	0	0	6	0	U	0
	Totals		160	22	45	12	19	6 35	13	12	56
			Chris	tian	Co	unt	v 1	Lyle	D	inb	ar
P١	ayer		mir	ı fg	fga	ft	fta 2	reb	a	pf 3	tp
H	art		32	4	10	2	2	3	1	3	10
N	ance		mir 32 28 30 30 32 4	6 3 1	fga 10 15 10 10	4 4 5 3 0 0	4 6	6	1	4	16
Y n	oung		30	3	10	4	6	13	0	1	10
- D2	anett		32	6	8	3	8 4 0	4	0 3 0	1	15
0	wen		4	ŏ	8 0	ŏ	ö	ŏ	õ	ō	10
Jo	rdan		4	0	Ō	ŏ	ŏ	ŏ	ŏ	ŏ	ŏ
E	ans		-	0	0	0	0	0	0	0	0
M	orehead		-	0	0	0	0	0	0	0	0
H	arris		-	0 0	000000	0 0 0	0 0 0 0	0	0 0 0 0	4 1 2 1 0 0 0 0 0 0 0 0	0
	aypray		4 - - -	ŏ	ŏ	ŏ	0	reb 3 6 13 8 4 0 0 0 0 0 0 0 0 0 0 0 0 0 0 0 0 0 0	ő	ŏ	tp 10 16 10 7 15 0 0 0 0 0 0 0 0
D	oung arnett avie wen ordan vans orehead arris aypray ooley Team Totals			0	0	0	0	4	0	0	0
	Totals		160	20	53	18	24	38	5	11	58
			Lafay	/ett	e	In	• • •	uth	erla	and	
Pl	aver		mi	n fø	fg	aft	ft	1 7 23 0) a	nt	f tn
St	ayer akelin		mi: 8 23 32 10 32 24 9 22	n fg 0 2	fg: 10 13 3 15 11	a ft 0 2 1	0	1) a 0	p1 54235130000 0	f tp 0 6
R	ose		23	2	10	2	2	7	0	5	6
W	ose ilson ohnson		32	9 1	13	1	2	23	1	4	19
10	hnson		10	1	3	0	0	0	1 1 7	2	19 2 16 8 4 11 0 0 0 0
M	innifield, D. innifield, K. iles ly arrett orbom		32	6 4 2 5 0 0	15	4	4	6	4	5	10
G	iles		24	2	3	0	0	6 4	4 1	1	4
Ĕ	lv		22	5	3 7	ĩ	4	- 0	1	3	1İ
Pa	arrett		-	0	0	$ \begin{array}{c} 1 \\ 0 \\ 0 \end{array} $	0	0	0	0	0
G	orham		-	0	0	0	0	- 0	0	0	0
H	atton udzinski Team		-	0 0	0	0	4 0 4 0 0 0 0 0	0 0	0 0 0 0	0	0
в	Tearr		-	0	0	Ŏ	0	4	0	0	0
	Totals		160	29	63	8	12	51	15	24	66
	1 of allo		100		05	0			10	2.	
			Chris	tion	• C	ount	v -	I vl	e D	սոե	ar
Pl	ayer		mi	n fe	fg 5 16	a ft	fta	Lyl 1 ret	5 a	pi	fto
Ha	art ance		mi 31 25 25 28 31	n fg 2	5	0	fta 1 4 8 0	6 11 9	- 2	2	4
Na	ance		25	8	16	0	4	11	1 3 0	2	16
Y	oung		25	3	8	0	8	9	3	1	12
Ba	urnett		28	0	10	0	0	2	4	1	12
	ivie		51	0	8 10 12 0	7	Ô	6 2 0	1	0	10
Jo	rdan		12	ĭ	2	ŏ	ŏ	4	ŏ	Õ	2
E	ans		4	0	2 0	0	0	0	0	0	0
М	ance bung urnett avie wen ordan vans orehead arris avprav		-	8363010000	0000	0	8 0 0 0 0 0 0 0	0 0 0	0	0	f tp 4 16 12 12 10 0 2 0 0 0
Ha	arris		-	0	0	0	0	0	0	0	0
M	aypray		4 12 4 -	0	0	0 4 0 0 0 0 0 0 0 0 0	0	0	4 0 0 0 0 0 0 0 0 0	p1 22113000000000000000000000000000000000	0
D	aypray ooley Team Totals			0	0	0	0	0	0	0	0
	Totals		160	23	53	10	21	38	10	9	56
			. ·		~						
P1	01/07		Chris	uan	CC far	unt 1 ft	y -	Ly	le I) a	Dun	bar
rt H	ayer art		31	1 fg 6	13	10	1	100	0 a	4	12
N	ance		30	6	12	0 0 2	Ó	6	2	3	12 12
37			min 31 30 28 26 32 10 10	6 6 2 2 3 1	7	2	4	3	2	3	6
Ba	rnett		26	2	7	0	0	6	0	2	4
Da	avie		32	3	8	0 4 0 0 0	4	0	4	2	12
0	wen		10	1	4	0	0	1	0	1	2
F	ans		-	0	ő	0	0	0	0	0	0
M	orehead		2	ĭ	1	ŏ	Ő	Ő	ő	ĩ	2
M	oung arnett avie wen ordan /ans orehead ay pray boley arrie		-	$ \begin{array}{c} 1 \\ 0 \\ 1 \\ 0 \\ 0 \end{array} $	fga 13 12 7 7 8 4 2 0 1 0 0	ŏ	fta 1 0 4 0 4 0 0 0 0 0 0 0 0 0 0 0	0	040000000000000000000000000000000000000	pf 4 3 2 2 1 0 0 1 0 0	tp 12 12 6 4 12 2 0 2 0 0 0 0 0
D	ooley		-	0	0	0	0	0	0	0	0
H			-	0	0	0	0	0	0	0	0
	Team Totals		160	23	54	6	9	28 28	7	16	52
	TOTALS		100	25	54	0	'	20	'	10	52

ATHLETIC AND STUDENT ACCIDENT INSURANCE



Contact us to discuss your needs for football, athletic and student accident insurance.

SCHOLASTIC INSURORS

(615) 928-7381 P.O. BOX 3194 JOHNSON CITY, TENNESSEE 37601

THE SPORT SHOP *The official stopwatch used in State Meet



AMF Split 440-800

F-SH-ZG FACKLE

6 digit digital stopwatch, times to 59.59.99, single event and split cumulative timing functions, low battery indicator, 3 replaceable AA batteries, lanyard.

Special \$48.60 Net Price



-ROP I-HO

GUNS

AMF Single Event 440-840

6 digit digital stopwatch, times to 59.59.99 single event timing function, low battery indicator, lanyard.

Special *\$24.30 Net Price

Phone 1-502-651-5143 1-800-292-9420



POSTMASTER: Please send notice of un-S579 to: K.H.S.A.A., P.O. 106X Ver.M.S.A.A., P.O. Hox 7280, Lexington, Ken-tucky 40522.

CENTER