Eastern Kentucky University Encompass

The Athlete

Kentucky High School Athletic Association

6-1-1994

The Athlete, Final Results Issue 1993-94

Kentucky High School Athletic Association

Follow this and additional works at: http://encompass.eku.edu/athlete

Recommended Citation

Kentucky High School Athletic Association, "The Athlete, Final Results Issue 1993-94" (1994). *The Athlete*. Book 382. http://encompass.eku.edu/athlete/382


This Article is brought to you for free and open access by the Kentucky High School Athletic Association at Encompass. It has been accepted for inclusion in The Athlete by an authorized administrator of Encompass. For more information, please contact Linda.Sizemore@eku.edu.











1993-94 FINAL RESULTS ISSUE

2 ≇ ATHLETE



Corbin's baseball team puts on their rally caps during the 1994 State Baseball Championship game. Corbir which defeated hometown Apollo in the semifinals, jumped on Pleasure Ridge Park 6-0 in the first inning c the finals. But PRP proved to be too tough as the Panthers won their first state baseball championship 10in Owensboro.



Eastern's Jaynetta Saunders cleared 5'2" in the 1994 State Track & Field Championships at the University o Kentucky in May. Saunders' mark in the Class AAA competition was two inches higher than Molisa Morgar of Henry Clay and Zanae Humphries of Hopkinsville.

1994 KHSAA FINAL RESULTS

≝ ATHLETE

1993-94 KHSAA Championship Review

ASEBALL

BASKETBALL Girls' Boys'

ROSS COUNTRY

Firls A Individual A Team 2A Individual 2A Team **3A Individual** 3A Team Boys A Individual A Team 2A Individual 2A Team **3A Individual** 3A Team

Pleasure Ridge Park

M.C. Napier Fairdale

Mindy Martin (Walton Verona) St. Henry Anna Ryan (Scott County) Warren East Rachel Sanford (Southwestern Pulaski) **Daviess County** Houston Barber (Frankfort)

St. Henry Thomas Murley (Elizabethtown) South Oldham Charlie Moore (Daviess County) **Daviess County**

Beechwood Mavfield **Covington Catholic** Male

Heather Kraus Sacred Heart Bryce Walker St. Xavier

OCCER Girls' Boys'

OOTBALL Class A

SOLF

Class AA

Class AAA

Class AAAA

Girls' Team

Boys' Team

Girls' Individual

Boys' Individual

OFTBALL

WIMMING

Girls' Boys' Combined Notre Dame St. Xavier

ENNIS

Girls' Singles Girls' Doubles **Boys' Singles** Boys' Doubles

RACK

Class A Girls' Class AA Girls' Class A Boys' Class AA Boys' Class AAA Girls' Class AAA Boys' Providence Russell Harrodsburg Elizabethtown Valley Male

OLLEYBALL

VRESTLING

Sheldon Clark

Football All four state champions and scores from the entire postseason schedule.

Contents

Basketball

RICHMOND,

291994

Results of both Sweet

Sixteen Tournaments.

40475

Pictorial Exciting action shots from the different state tournaments in 1993-94.

頎

95

5p



Complete results from each class at the '94 meet.

On The Cover

Clockwise from top left: Beechwood runningback Jeff Lubrecht scored the Tigers' second touchdown in leading his team to their third consecutive state title (Tim Porco photo); Ashley Smith of Greenwood lined up this putt during the final round of the girls' championship. Heather Kraus, who won the title, shares a smile (Porco photo); Sophomore Jamie Walz threads the needle on this pass against Male during the '94 state finals (Greg Perry photo); PRP's Mike Gabhart upends Corbin catcher David Foley to score safely during the state baseball finals (Gary Emord-Netzley photo).

SUBSCRIPTION RATE \$10

FINAL RESULTS 1993-94

VOLUME LV, NO. 6

Published six times annually, on a bimonthly basis by the Kentucky High School Athletic Association, Office of Publication, 2280 Executive Dr., Lexington, KY 40505. Third-class postage paid at Richmond, KY. Acceptance for mailing at special rate of postage provided for in Section 1103. Act of Oct 3, 1917, authorized May 3, 1926. Publication No. 293080.

Publisher: Billy V. Wise Editor: Anne Wesley Mays Assistant: Larry Boucher Assistant: Louis Stout

Editor: Brooks Downing Assistant: Brigid DeVries Assistant: Julian Tackett

Please send notice of undelivered copies on form 3579 to KHSAA, 2280 Executive Drive, Lexington, KY 40505.

플ATHLETE (606) 299-KHSA

Assumption

Christian County

Male

Ballard

Ballard

Jackie Trail (Reidland) Nikki Edwards/Caroline Steele (Lone Oak) Robby Robertson (Lone Oak) Brad Hambrick/Austin Polston (St. Xavier)

4 ≝ATHLETE

Annual Report For 1994

There were 285 schools which joined the Association for the 1993-94 school year. Six of these schools enroll girls only while six have only boys. In 1991-92 and 1990-91 there were 285 schools.

There were 208 schools involved in Football. All four championship games were played at Cardinal Stadium in Louisville. Attendance was approximately 17,406 and ticket receipts were \$103,756. Expenses involved in conducting the state football playoffs were \$30,161. Sales of novelties totaled \$629.51; program sales were \$4437. The approximate gross receipts from Playoff Rounds 1-4 were \$559,839 with expenses of conducting these games reported as \$172,418. Paid attendance at the 120 games was approximately 144,035. All profits from the playoff games are divided among the participating schools.

The number of schools competing in Volleyball was 78. The KHSAA sanctioned tournament was held at Fairdale on Oct. 29-30, 1993. Expenses incurred were \$6,319 with receipts of \$10,796 (tickets), \$440 (programs) and \$283 (novelties).

In Cross Country, 211 boys' teams entered 18 regional meets. For girls, 205 teams entered all three classes in 18 regionals. The expenses incurred in sponsoring this sport were \$13,336 and the receipts were \$9500 (ticket sales), \$1630 (programs) and \$3241 (novelties). The championships were held in Lexington at the Kentucky Horse Park on Nov. 6, 1993.

There were 138 schools competing in Boys' Soccer and 68 schools participating in Girls' Soccer. The finals were held simultaneously in Versailles at Community Stadium on Nov. 13, 1993. The receipts for the boys were \$20,190 and \$10,772 for the girls. Expenses incurred to run the boys' tournament were \$7,723 compared to \$6,286 for the girls' tournament. Novelty sales totaled \$127.97.

There were 236 boys' teams competing in Golf, with the State Tournament being played at the Lincoln Trail Country Club in Vine Grove. There were 169 girls' teams competing and their State Tournament was held at the Elizabethtown Country Club. There is no admission charged at the State Golf Tournaments. Novelty sales totaled \$549.19 and expenses for the tournaments were \$8,363.

There were 60 schools competing in Wrestling in eight districts and four regions with the winner and runner-up in each weight class advancing to the state finals. The championships were held at Atherton on Feb. 18-19, 1994. The receipts were \$18,285; novelty sales were \$1,080; and expenses \$8,734.

In Swimming, 114 girls' teams and 113 boys' teams competed for the championships. The meets were held at the Lancaster Aquatic Center on the University of Kentucky campus Feb. 18-19, 1994. The receipts were \$7,307 and the expenses were \$7,764. Novelty sales totalled \$1,369.81.

The reported gross receipts from the boys' and girls' district Basketball tournaments were approximately \$655,304 with reported expenses of \$198,060, while the regional tournaments took in approximately \$567,189 with reported expenses of \$139,989. All profits from the Distict and Regional Basketball Tournaments are divided among the participating schools. Ticketed attendance at the Boys' Sweet 16 was approximately 84,278 as compared to 126,128 for last year. The gross ticket receipts this year for the tournament were \$700,280; expenditures -- \$182,322; and novelty sales -- \$19,232.74.

Attendance at the Girls' State Basketball Tournament was 28,796 compared to 32,398 for last year. The gross ticket receipts were \$141,624 with expenditures of approximately \$53,561. Novelty sales totaled \$4,387.44.

Spring sports participation was as follows: 268 Baseball teams competed in 64 districts and 16 regions; 259 Softball teams competed in 55 districts and 14 regions. There were 232 schools participating in boys' and girls' Track in eight regions in each classification -- A, AA, AAA.; 209 girls' and 214 boys' Tennis teams played in 14 regions. State championships in Baseball and Softball were held in Owensboro, and the State Tennis and Track Meets were held at the University of Kentucky.

The receipts and expenditures incurred during the 1993-94 spring sports season were as follows:

eceipts	<u>Expenditures</u>	Novelty Sales
1,630	\$4,622	\$ 212
5,938	17,135	1,148
0	13,311	373
18,838	30,577	2,425
	1,630 5,938 0	11,630 \$4,622 5,938 17,135 0 13,311

je

SPONSORS

The Kentucky High School Athletic Association and its member schools greatly appreciate its corporate sponsors. These individuals and businesses provide support to the KHSAA in many ways.

> COMFORT INN Lexington

TED COOK TIRE COMPANY London

> DAWAHARES Lexington

GATORADE Chicago

H & W SPORT SHOPS Mt. Sterling, Campbellsville, Monticello

> ERNIE HOUSE London

ISHMAEL CHEVROLET-GEO Mt. Sterling

> **McDONALDS** Lexington

MIKASA Irvine, California

PAYNE CHEVROLET, INC. Owenton

QUANTRELL CADILLAC Lexington

> SHONEY'S INN Lexington

SUPERAMERICA Lexington

WILSON SPORTING GOODS Cincinnati

Sponsorship information can be obtained by calling Ken Tippett at (606) 299-5472.

More,	ANNUAL	REPORT,	Pag
-------	--------	---------	-----

GAME GUY AWARD



RUSSELL KIDD 1994 Game Guy Award Winner

Each year, the Game Guy Award is given to a high school athlete who has overcome a physical handicap to compete in sports. The commissioner of the Kentucky High School Athletic Association, Billy V. Wise, is the chairman of the selection committee.

This year's winner is Russell Kidd, who just completed his junior year at Covington Latin. According to his mother, Sandi Kidd, Russell was born with a severe anomaly of his right eg, caused by a condition known as early amnion rupture in which a piece of the amnion sack tissue wrapped itself around his lower right leg about three months into his fetal development. As a result, he has little nerve development or circulatory development in his lower right leg. He had surgery to release the band around his leg three times before his third birthday.

Although the surgeries helped his mobility, he still has no sensation in his right foot which led to the eventual amputation of two toes. He has worn a leg brace on his right leg since he was a year old, and currently, his right leg is two and one-half inches shorter than his left leg. He has to wear a large lift on his right shoe so that he can lead an active life.

But Russell has overcome his handicap and just completed his third year as a member of the Covington Latin basketball team. The last two years he has started at point guard for the Trojans.

The KHSAA congratulates Russell Kidd on winning the 1994 Game Guy Award and encourages all students to overachieve both in the classroom and on the playing field, no matter the ability or handicap.

BASEBALL

PANTHER FIELD · KENTUCKY WESLEYAN · OWENSBORO

PLEASURE RIDGE PARK PANTHERS



Front Row: (L-R) Andre Montgomery, Eric Bishop, Jason McGinty, Eric Burdon, Brian Burnett, Eric Elzy, Brad Burns, Brad Zoeller, Cody Lankford, Ashley Vandgrift. Second Row: Russ Kline, Matt Page, Dave McGovern, Matt Jarboe, Mike Gabhart, Nathan Thompson, Chad Ballard, Willard Minter, Clarence Williams, Brad Williams, Troy Hilpp, Darrell Davis. Back Row: Jerry Smith, Rich Hawks, Jay Brown, Gillie Melton, Jeremy Tiesing, Jason Case, Scott Downs, Scott Hoover, Shawn Hoover, Bill Miller, Brian Scyphers, Charles Miller, Robby Strong, Jim Stokes, Sherm Blaszcyk, Donnie Vandgrift, Dennis Lankford.

SEMIFINALS Game 1 • June 9

PRP 3, Lexington Catholic 1

PRP					Lex. Cath	ollc			
	ab	r	h	ы		ab	r	ħ	ы
Burdon cf	Э	Т	2	0	Ratliff ss	3	0	0	0
Burns 3b	3	0	1	0	Williams 3t	3	0	2	0
Motgmry ss	. 4	0	1	0	Tichenor r	2	0	0	0
Gabhart rf	3	Т	1	0	Drden Ib	3	0	1	0
Thompson	#4	0	0	0	Plotts dh	2	0	0	0
Strong dh	L	0	0	0	Surkley 2b	3	0	0	0
Burnett Ib	3	0	1	1	Kruthoffer	ЮB	0	0	0
Mekon c	3	0	1	1	Ramos c	2	0	0	0
Elzy 2b	3	0	2	0	Lamb cf	2	0	0	0
Williams pr	0	Т	0	0	Carter pr	0	1	0	0
					Vndankr pr	0	0	0	0
Totals	27	3	9	2	Totals	23	1	3	1
PRP					000 002	I	3	9	1
					000 002 000 100 1		3	9	•
Lexington	C	th	olia	:)	ī	3	i
Lexington E-Montg	C:	ith ery	olic , PF	: (P; R	000 100) 1.th; !	ī DP	3 L(
Lexington E-Montg	Ca om 8, 1	ith ery	olic , PF	: (P; R	000 100 i Iamos, LexCa) 1.th; !	ī DP	3 L(- i - i.
Lexington EMontg LOB PRP	Ca om 8, 1	ith ery	olic , PF 8. 2	: (P; R	000 100 i Iamos, LexCa	0 ith; -PRI) DP P. 6	3 L(Jure	C i. don
Lexington EMontg LOB PRP	Ca om 8, 1	ith ery	olic , PF 8. 2	: (P; R BE	000 100 i lamos, LexCa Izy, PRP. SB-	0 ith; -PRI) DP P. 6	3 L(Jure	- i - i.
Lexington EMontg LOB PRP Montgome:	0 Ca 0 m 8, 1 79.	ith ery .C	olic , PF 8. 2	: (P; R BE	000 100 i lamos, LexCa Izy, PRP. SB-	0 ith; -PRI) DP P. 6	3 L(Jure	C i. don
Lexington EMontg LOB PRP Montgomes PRP	6, 1 79.	ith ery .C	olic , PF 8. 2	: \P; R BE IP 7	000 100 i amos, LexCa Izy, PRP. SB- H R	D ith; -PRI ER) DP P. 6	3 L(Jure	don SC
Lexington EMontg LOB PRP Montgomes PRP Stott Down	6, 1 77.	ith ery .C	olic , PF 8.2	: \P; R BE IP 7	000 100 i amos, LexCa Izy, PRP. SB- H R	D ith; -PRI ER) DP P. 6	3 L(Jure	1 C 1. don, SO
Lexington EMontg LOB PRP Montgome: PRP Stott Down Laxington	6, 1 7.	.C ∧	olic , PF 8.2	: {P; R BE iP 7	000 100 i lamos, LexCa Izy, PRP. SB- H R 3 I	0 ith; -PRI ER) DP P. 6	3 	50 15
Lexington EMontg LOB PRP Montgome: PRP Stott Down Laxington Richard My Rocky Rapi	6, 1 7.	th C	olic , PF 8. 2	: P; R BE IP 7 5 2	000 100 1 lamos, LexCs lay, PRP. SB- H R 3 1 4 0 5 3	0 eth; ! -PRI ER 1 0 2) DP P. 6	3 	50 15 3
Lexington EMontg LOB PRP Montgome: PRP Stott Down Laxington Richard My Rocky Rapi	n Ca jorn 18, 1 ry. 1 Ca ratt ier, rong		olic , PF 8, 2 olic RP;	: P; R BE IP 7 5 2	000 100 1 lamos, LexCa lzy, PRP. SB- H R 3 1 4 0	0 eth; ! -PRI ER 1 0 2) DP P. 6	3 	50 15 3

SEMIFINALS Game 2 • June 9

Corbin 5, Apollo 4

Jones 2b	ь	_			Corbin				
Jones 2b		-							
		•	h	ы		ab	r	h	ы
Foole 3h	4	0	1	1	McCowan	cf 2	2	0	1
10210 30	3	0	2	0	Parsons 3b	1	0	0	0
Lillpop rf	4	1	Т	0	Mouser #	2	I.	0	0
Wilkerson of	2	÷.	Т	1	Siler 2b	3	0	1	0
Lee Ib	2	0	Т	0	Fox rf	3	0	- 1	0
Meade ss	3	0	0	1	Angel ss	3	0	0	0
Wells c	4	0	0	0	Evans Ib	2	L	0	0
Poiles p	4	Т	2	0	Lankster di	h 2	L	L.	0
Bowen dh	4	÷.	0	0	Foley c	0	0	0	0
					Younce Ib	0	0	0	0
					Harris	1	0	0	0
Totals 3	0	4	8	3	Totals	19	5	3	1
Apollo	•••				010 120	0	4	8	4
Corbin					200 030	0	5	Э	5
E-Corbin	:	5ile	r, F	ox,	Angel, Evar	18 (2): /	Apo	llo:
Jones, Fogle (2)	, Mi	ead	a. Di	P – Apollo I.	LOE	} (Col	t in
2, Apollo 11.2	B	W	/ilke	:rso	n, Apollo: Lai	nkate	r, (Cor	bin.
SB-Lillpop (2	2);	м	¢C o	war	n, Mouser (2), F	ole	y. :	SF
McCowan, Ps	I	son	s, M	lous	er.				
			1	P	HR	ER	8	8	50
Apolio									
Chad Poiles,	L		!	5	24	1		2	З
Ben Stallings			:	2	1 1	0		Ι.	- 4
Corbin									
Kelvin Perry,	٧	V.		5	7 4	3		3	3
Jody Mouser			:	2	10	0		2	2
WP-Perry	(2).T	2:	30					

1994 CHAMPIONSHIP Game 3 • June 10

PRP 10, Corbin 8

Corbin					PRP					
	Ь	r	h	ы		ab	r	h	ы	
McCowan d	F4	2	ł	0	Burdon cf	2	T	0	0	
Parsons 3b	3	1	2	0	Burns 3b	3	2	1	0	
Mouser If	2	0	0	-t	Motgmry st	: 4	2	2	0	
Siler 2b	3	1	2	1	Gabhart rf	4	1	1	L.	
Fox rf	4	1	0	0	Thompson	¥ 3	2	1	3	
Angel ss	3	Т	1	0	Strong dh	3	0	0	Т	
Evans 1b	3	Т	1	0	Burnett Ib	2	1	2	1	
Lankster p	4	0	0	0	Meton c	2	0	0	1	
Creekmr dh	з	0	0	0	Etzy 2b	2	0	- 1	1	
Younce Ib	0	0	0	0	Minter pr	0	T.	0	0	
Meeks ph	0	- E	0	0	Hoover ph	1	0	0	0	
Willis H	0	0	0	0						
Howard pr	0	0	0	0						
C.Mouser pr	-0	0	0	0						
Totals 1	9	8	7	2		26	0	8	8	
Corbin						0	8	7	4	
PRP						0		8	5	
					ontgomery (2					
					DP - PRP. LC					
					C: Evans. SB-					
					I), Mouser, C	ree	km	ore	. s-	
Elzy, Mouser	r, P	ans								
				IP	HR	ER	B	B	50	
Corbin										
Lankster, L				2	79	7		1	1	
Angel				4	1 1	1		2	I.	
J Mouser				1	0 0	0		0	0	
PRP										
PRP Bishop, W				6	7 B 0 0	2		2	7	

Attendance: 865; T-2:15

1994 KHSAA FINAL RESULTS

BASEBALL

1994 ALL-TOURNAMENT TEAM



Photo by Gary Emord-Netzley

(L-R) Robby Strong (PRP), Eric Burdon (PRP), Brad Wilkerson (Apollo), Andre Montgomery (PRP), Bryan Burnett (PRP), Gillie Melton (PRP), Scott Downs (PRP), Jody Mouser (Corbin), Jason Siler (Corbin), Patrick McCowan (Corbin).

OWENSBORO -- Pleasure Ridge Park finally broke its string of bridesmaid finishes to take home the 1994 State Baseball Championship, defeating Corbin 10-8 at Kentucky Wesleyan College.

Last year, PRP made 11 errors and lost to Harrison County in the finals 6-0. This year, it looked as if PRP would finish second again, after committing four errors in the first inning to fall behind the scrappy Redhounds 6-0.

"It looked like another disappointment," an emotional PRP coach Bill Miller told the Herald-Leader following the game. "We could've quit there, but the kids showed a lot of character in coming back."

PRP finished as runner-ups in 1982, '85 and '93.

But the Panthers wouldn't be denied. In the bottom half of the first, they scored six runs off Corbin pitcher Jeremy Lankster, thanks to two errors by the Redhound defense.

"That was where the game was lost," Corbin coach Randall Sawyers said. "If we could have that inning back, we'd win. You would think that us getting six runs would settle us down, but it didn't." With new life, PRP then added three more runs in the second inning, thanks to a two-run single by Nate Thompson.

But give Corbin credit. The Redhounds, who were a surprise to the rest of the state this season, never quit.

After PRP picked up its 10th run on a sacrifice fly by Eric Elzy in the fifth inning, Corbin loaded the bases in the sixth with no outs. Jody Mouser's sacrifice fly cut the lead to 10-7. Jason Siler followed with a single to score Patrick McCowan and trim the lead to two.

Then, with one swing of the bat, the inning and the season for Sawyers came to an end. With runners at second and third, Marcus Fox drilled a line drive to third which PRP's Brad Burns snared. He then dove to third and doubled up David Parsons on a close play to end the inning.

Corbin's coaches disagreed with third base umpire Curtis Conn's call, and when the chalk dust settled, Sawyers and assistant Willard Farris were ejected from the game.

PRP finished its season at 36-6. Corbin ended '94 at 30-13.

PRP
Corbin
PRP
PRP
Corbin
PRP
Catholic
Corbin
Apollo
PRP
PRP

1994 All-Tournament Team

8 #ATHLETE

GIRLS' BASKETBALL

M.C. NAPIER LADY NAVAJOS



Front Row: (L-R) Kristie Combs, Paula Stidham; Second Row: Kelly Turner, Rena Combs, Beth Couch, Renee Adams, Dena Smith, Cheryl Elkins, Charlotte Combs, Jennifer Combs. Third Row: Asst. Kevin Whitman, Crystal Miller, Chrissy Flelds, Misty Eversole, Edith Begley, April Napier, Karen Godsey, Missy Lawson, Maxie Couch, Dorothy Stocking, Coach Randy Napier.

BOWLING GREEN -- Kristie Combs and herM.C. Napier teammates couldn't miss. From all over, the Lady Navajos blistered the nets en route to an 88-56 win over Highlands for the 1994 Girls' Sweet 16 Championship.

Combs, the tournament MVP, led her squad by scoring 26 points while Renee Adams pitched in 25 for the winners. The Lady Navajos shot 56.9 percent from the field in securing their first school championship in what was to be the last year for the school prior to consolidation.

"We can say we closed it out in style," Coach Randy Napier said. "I'm just so doggone proud of these girls. They were fantastic. It was an exhibition tonight."

More than anything, M.C. Napier was able to control perhaps the state's best player, Highlands' Jamie Walz. Walz, who set a tournament record for scoring with 121 points in the four games, was held to 11-24 shooting from the field and finished with 26 points. The sophomore broke Clemette Haskins' 1983 mark of 106 points. But that was not the only record to fall

in the tournament.

Combs set marks for most three-pointers in a championship (4) and most attempts from three-point land (5). M.C. Napier also set records for points in the first half (39), points in the second half (49), highest winning score (88), most field goals made (33), largest winning margin (32), and three-point field goal made (7). Highalnds set a mark for most points by a losing team (56).

Both teams combined to set records for most points (144), threes attempted (21) and tied the record for fouls (40).

CHAMPIONSHIP GAME

		High	land	s 56				
Player	min	fg-a	3fg-a	ft-a	rb	а	pf	tp
Arnzen	18	0-5	0-0	0-2	3	0	3	Ó
Eilerman	17	1-4	0-3	0-0	2	2	1	2
Warren	12	4-5	0-0	0-0	2	0	4	8
Lombardo	22	2-8	0-2	0-0	9	2	3	4
Walz	30	11-24	0-6	4-7	5	2	2	26
Van Sickle	18	1-2	0-0	1-3	0	1	1	3
Krger	5	1-2	0-0	0-2	2	1	3	2
Imhoff	15	3-7	1-3	0-0	1	0	0	7
Hoffmeister	7	0-3	0-0	1-2	2	0	3	1
McGraw	10	1-5	1-4	0-0	3	0	1	3
Duffy	2	0-2	0-2	0-1	1	0	0	0
McMahon	2	0-0	0-0	0-0	3	0	0	0
Mader	2	0-2	0-1	0-0	0	0	0	0
Team					6			
Totals	160	24-70	2-21	6-19	39	8	21	56
		M.C.	Napie	er 88				
Player	min	fg-a	3fg-a	ft-a	rb	8	pf	tp
Stidham	19	3-4	0-0	0-1	7	1	4	6
Eversole	23	4-7	2-3	0-3	4	0	3	10
Napier	18	4-6	0-0	1-1	3	3	4	9
K. Combs	26	8-18	4-6	6-7	3	3	3	26
Adams	26	9-13	1-4	6-7	4	- 4	1	25
Elkins	7	0-1	0-1	0-1	2	0	0	0
Lawson	12	1-2	0-0	2-3	6	1	1	4
M.Couch	12	1-1	0-0	0-0	4	2	3	2
Smith	9	2-5	0-2	0-0	1	0	0	4
Godsey	5	1-1	0-0	0-0	3	0	5	2
R. Combs	1	0-0	0-0	0-0	0	1	0	0
B. Couch	1	0-0	0-0	0-0	1	0	0	0
Begley	1	0-0	0-0	0-0	1	0	1	0
Team					6			
Totals	160	33-58	7-16	15-23	45	19	19	88
HIGHLANDS		13	8	19	18		5	6
MC NAPIER		19	20	30	19		8	8

FG Shooting: Highlands 34.3, MC Napler 56.9. FT Shooting: Highlands 35.3; MC Napler 85.2. Turnovers: Highlands 13 (Lombardo 5, Walz 3, Imhoff 2, Eilerman 1, Warren 1, Kruger 1); MC Napier 16 (Napler 3, Godsey 3, Adams 2, M. Couch 2, Smith 2, Stidham 1, Eversole 1, K. Combs 1, Elkins 1). Officials: Jay Asher Vickie Kafitan. Attendance -2,465.



KRISTIE COMBS M.C. Napier SWEET 16 MOST VALUABLE PLAYER **BOYS' BASKETBALL**

FAIRDALE BULLDOGS



Front row: (I-r) Asst. Greg Longacre, Mgr. Jimmy Croan, Keith Weathers, Tony Wales, Larry Thomas, Terrance Jones, Nathan Gardner, Theo Kenemore, Brent Hicks, Antwuan James, Anthony Wales, Mgr. Enc Withers, Asst. Ernest Smith. Second Row: Coach Lloyd Gardner, Rashawn Morris, Tony Hawkins, Bryan Strawter, William Anderson, Jimmy Kincaid, Eric Martin, BJ Davis, Troy Brown, Marty Bussey, Asst. Kent Able, stat John Smith.

LOUISVILLE -- Those 9,640 fans saw a game. Plain and simple, the folks that saw Fairdale squeak out a 59-56 win over Paul Dunbar were treated to one of the great championship games in Sweet 16 history.

Terrance Jones, Fairdales' 6-foot junior, nailed a three-pointer with 44 seconds remaining to erase a 56-54 Dunbar lead and give the hometown Bulldogs their third state title in five years. It also sent Dunbar home for the second straight year with a loss in the finals, and the fourth consecutive season that a Lexington team had lost in the finals.

Even though Jones' three gave Fairdale the lead, the fat lady had yet to appear from the hospitality room.

Trying to protect the one-point lead, Fairdale left Dunbar's Greg Jones open for a crib shot on the left side with 33 seconds left. Jones, apparently surprised of his sudden easy trip to the basket, couldn't get his shot to fall.

But the hometown Bulldogs couldn't put it away. Fairdale's Jones missed the front end of the bonus with 24.6 seconds remaining and then tearmate Anthony Wales did the same with nine seconds left.

Dunbar's Terrance Huguely missed two free throws with 3.4 seconds remaining which would have given Dunbar the lead again. After his second miss, Fairdale's Eric Martin was fouled on the rebound and hit two free throws to give his team a 59-56 lead.

Dunbar's Jeff Baker then missed a 30-foot desperation shot at the buzzer by inches, giving the win to Fairdale.

CHAMPIONSHIP GAME

		Pa	ul (Dun	ba	r 56				
Pleyer	min	fg	fga	π	fta	reb	to	а	př	τp
Travis	29	3	6	7	10	7	4	1	2	13
Jones	19	2	7	1	2	8	1	1	- 4	5
Byars	20	- 4	10	O	1	8	3	0	3	8
Baker	30	2	9	3	5	2	6	1	3	7
Mills	29	6	13	1	1	8	2	- 4	2	13
Huguely	13	5	7	0	2	9	2	0	4	10
Horn	18	0	1	0	0	6	4	0	1	0
Jackson	2	0	1	٥	0	1	0	0	0	0
Team						1	1			
Totals	160	22	54	12	21	50	23	7	19	56

	ird	lale	50	
- a	Ira	laie	23	

Player	min	fg	fga	Π.	fta	reb	to	a	pf	tp
T. Wales .	27	5	16	- 4	- 4	- 4	2	1	3	14
Strawtar .	13	1	5		3	- 4	1	0	1	2
Davis	5	O	0	0	1	3	1	0	0	0
A. Walas .	24	0	6	0	1	1	3	2	3	0
Morris	27	6	13	0	0	2	1	- 4	2	13
Martin	19	- 5	9	- 4	7	12	2	0	4	14
Jones	23	3	6	0	1	2	0	3	2	8
James	22	1	5	- 5	6	2	1	3	5	8
Tsam						- 4				
Totals	160	21	60	13	23	34	11	13	20	59

Shooting Pct. - Dunbar 40.7, Fairdale 35.0

Steala – Dunbar 6 (Travis 4, Byars 1, Baker 1); Fairdale 6 (T. Wales 4, Morris 1, Jones 1).

Blocked Shots – Dunbar 5 (Jones 2, Byars 1, Huguely 1, Horn 1). Fairdale 1 (Morris). Attendance – 9,640



RASHAWN MORRIS Fairdale SWEET 16 MOST VALUABLE PLAYER

10 # ATHLETE

BASKETBALL

Girls' Sweet 16. • Diddle Arena • Bowling Green, Kentucky • March 16-19, 1994



1994 KHSAA FINAL RESULTS

BASKETBALL



1994 All-Tournament Team Girls'

Front Row: (L-R) Stacy Shadburne (Male), Michelle Bennett (Male), Kristie Combs (MC Napier), Jamie Walz (Highlands), Vonda Jackson (Clay Co.). Back Row: Karen Flannery (Garrard Co.), Brandi Calhoun (Henderson Co.), Misty Geary (Ohio Co.), Kyra Elzy (Oldham Co.), Nicole Hay (Henderson Co.).

1994 All-Tournament Team Boys'

Front Row: (L-R) Thomas Jenkins (Allen Central), Joe Harney (Cov. Holy Cross), DeWayne Saulsberry (Muhlenberg North), Rashawn Morris (Fairdale), Patrick Saulsberry (Muhlenberg North). Back Row: Jason Martin (Allen Central), Louis Richardson (Moore), Brian Franklin (North Hardin), Eric Martin (Fairdale), Cameron Mills (Dunbar), Travis Byars (Dunbar).



1994 BOYS' ALL-TOURNAMENT TEAM

Rashawn Morris Eric Martin Brian Franklin Jason Martin Thomas Jenkins Louis Richardson Joe Harney Frank Lee Patrick Saulsberry DeWayne Saulsberry Cameron Mills Travis Byars Fairdale Fairdale North Hardin Allen Central Allen Central Moore Cov. Holy Cross Boyd Co. Muhlenberg North Muhlenberg North PL Dunbar PL Dunbar

1994 GIRLS' ALL-TOURNAMENT TEAM

Jamie Walz Kyra Elzy Nicole Hay Brandi Calhoun Misty Geary Kristie Combs Vonda Jackson Michelle Bennett Stacy Shadburne Karen Flannery Marcia Webb Marrita Porter

Oldham Co. Henderson Co. Henderson Co. Ohio Co. MC Napier Clay Co. Male Male Garrard Co. Bryan Station Butler

Highlands

1994 AWARD RECIPIENTS Girls

JB Mansfield Award Crystal Parker (Garrard Co.) Dawahares Scholarship Amanda Reid (Clay Co.) SuperAmerica Scholarship Misty Eversole (MC Napier) TransFinancial Bank Apryl Van Sickle (Highlands) Boys'

Ted Sanford Award Mark Jason Smith (Clay Co.) Dawahares' Scholarship Tim Flynn (University Heights) SuperAmerica Scholarship Paul Maglinger (Warren East)

12 [#] ATHLETE

GIRLS' CROSS COUNTRY

1993 Class A Champion

MINDY MARTIN Walton Verona



Mark Cornelison Ą Photos

1993 Class AA Champion

ANNA RYAN Scott



Ky. Horse Park - Nov. 6, 1994

Girls A

Giris A 4,000 Meters Team: 1 St. Henry 66; 2 Fort Knox 84; 3 Berea 143; 4 Dayton 148; 5 Hickman Co. 171; 6 Webster Co. 173; 7 St. Mary 184; 8 Owen Co. 187; 9 Caverna 201; 10 Walton-Verona 218; 11 Frankfort 240; 12 Oneida Baptist 252; 13 Danville 261; 14 Allen Central 344; 15 Painteville Paintsville

Individual: 1 Mindy Martin, Walton-Verona 15:16.9; 2 Belinda Byron, Trigg Co. 15:38.9; 3 Sara Ann Robinson, St. Camillus 15:40.3; 4 Kim Dinius, Fort Knox 15:50.0; 5 Holly Killmer, Kentucky Country Day 15:52.1; 6 Dana Gilreath, Williamsburg 15:56.2; 7 Hannah Jirak, Lexington Christian 15:59.2; 8 Megan Hoffman, Owsley Co. 15:59.2; 9 Tabatha Smith, Day-ton 16:01.0; 10 Erin Fields, Fort Knox 16:01.5; 11 Laura Bodde, St. Henry 16:03.9; 12 Ilene Kelly, Lloyd Memorial 16:04.3; 13 Aubrey Durbin, St. Mary 16:06.8; 14 Erica Horton, Caverna 16:08.1; 15 Jayme Clements, St. Henry 16:11.5; 16 Jennifer Garrett, Bellevue 16:17.6; 17 Stephanie Long, Frankfort 16:19.4; 18 Kristin Patton, Berea 16:23.8; 19 Erin Bryla, Fort Knox 16:27.5; 20 Brandi Cecil, Hancock Co. 16:30.8; 21 Tonya Herzner, Dayton 16:32.1; 22 Laura Brammell, Lexington Christian 16:34.6; 23 Paula Slown, Danville 16:35.1; 24 Kate Stanton, St. Henry 16:39.7; 25 Michelle Bodde, St. Henry 16:42.1

Girls AA 4,000 Meters Team: 1 Warren East 58; 2 Oldham Co. 85; 3 Notre Darne 127; 4 Western Hills 146; 5 Highlands 147; 6 Greenwood 149; 7 Russell 160; 8 South Oldham 181; 9 Owensboro 222; 10 Simon Kenton 266; 11 Paul Blazer 302; 12 Hart Co. 302; 13 Barren Co. 322; 14 Elizabethtown 370; 15 Madison Southern 393; 16 Fleming Co. 406; 17 Clay Co. 439

Individual: 1 Anna Ryan, Scott 14:50.7; 2 Catoyia Brown, Owensboro 14:58.8; 3 Julieanne Wilkening, Oldham Co. 15:01.1; 4 Lauren Edwards, Warren Easi 15:02.1; 5 Jenny Koch, Western Hills 15:02.5; 6 Leah Ashwill, Warren East 15:05.0; 7 Christi Johnston, Hart Co. 15:14.9; 8 Kerry Wilson, Oldham Co. 15:24.3; 9 Karen Lutes, Harrison Co. 15:34.5; 10 Pam Barnes, Greenwood 15:38.0; 11 Marci Logan, Allen Co. Scottsville 15:42.4; 12 Carmen Patrick, Fort Campbell 15:43.4; 13 Marie Perry, Western Hills 15:45.5; 14 Holly Higgins, Highlands 15:47.6; 15 Jessica Cockley, Western Hills 15:51.1; 16 Melanie Meeks, Warren East 15:55.1; 17 Missy Hoppius, Conner 16:03.9; 18 Laura Leeper, Greenwood 16:05.0; 19Leslie Meyrose, Notre Dame 16:06.1; 20 Belth Tanner, Simon Kenton Notre Dame 16:06.1; 20 Belh Tanner, Simon Kenton 16:06.1; 21 Kim Murphy, Oldham Co. 16:08.7; 22 Kellie Gussler, Paul Blazer 16:09.3; 23 Chašity Story, Warren East 16:10.9; 24 Carrie Auchter, Dixie Heights 16:11.5; 25 Carey Sondgerath, Notre Dame 16:14.4

Girls AAA 4,000 Meters Team: 1 Daviess Co. 48; 2 Apollo 97; 3 Sacred Hearl 106; 4 Henderson Co. 120; 5 Pulaski Co. 123; 6 Central Hardin 165; 7 Bell Co. 225; 8 Pulaski South-western 234; 9 Shelby Co. 242; 10 Seneca 266; 11 Campbell Co. 277; 12 Ballard 287; 13 Holmes 310; 14 Butler 332; 15 Southern 387; 16 Henry Clay 395; 17 Mercy 457 Mercy 457

Individual: 1 Rachel Sanford, Pulaski Southwestem 14:59.9; 2 Natalie Scruggs, Pulaski Co. 15:08.9; 3 Cassie Newton, Daviess Co. 15:16.7; 4 Christy Helton, Campbell Co. 15:29.9; 5 Allison Brock, Bell Co. 15:29.9; 6 Rachel Adams, Sheiby Co. 15:31.4; 7 Jennifer Hibbs, Daviess Co. 15:33.3; 8 Shanda Sloan, Daviess Co. 15:34.7; 9 Anna Adams, Daviess Co. 15:35.3; 10 Sara Grayhil, Apollo 15:37.5; 11 Sydney Coetz, Apollo 15:38.4; 12 Emily Burroughs, Apollo 15:39.4; 13 Meagan Hunler, Henderson Co. 15:47.8; 14 Sarah Hayden, Henderson Co. 15:47.8; 15 Brookley Longworth, Benristina Morris, Sacred Heart 15:51.6; 19 Colleen Guy, Sacred Heart 15:52.1; 20 Gretchen Sandefur, Pulaski Co. 15:54.3; 21 Tammy Howe, Daviess Co. 15:56.2; 22 Brynn Browder, Henderson Co. 15:56.7; 33 Shannon Yeand, Daviess Co. 15:56.2; 24 Brooke Nash, Central Hardin 15:57.2; 25 Camon Baker, Madison Central 15:58.4

1993 Class AAA Champion

RACHEL SANFORD **Pulaski Southwestern**



GIRLS' CROSS COUNTRY



CLASS A CHAMPIONS

ST. HENRY

₿ ATHLETE 13

Front Row: (L-R) Michelle Bodde, Kate Stanton, Lisa Bodde. Standing: Coach Rick Townsend, Nova Colbertson, Coach Sandy Padgett, Jayme Clements, Laura Bodde, Anna Finke, Raymonda Miller, Coach Billy Howard. Coach Scott Brauch.



CLASS AA CHAMPIONS

WARREN EAST

Front Row: (L-R) Melanie Meeks, Lauren Edwards, Leah Ashwill, Katie Thompson. Back Row: Coach Rob Bowers, Misty Fulcher, Jamie Barrick, Candi Harvey, Chasity Story, Melissa Glass.



Front Row: (L-R) Cassie Newton, Anna Adams.

DAVIESS COUNTY

CLASS AAA CHAMPIONS

Back Row: Jennifer Hibbs, Shanda Sloan, Shannon Yeand, Jennifer Peacock, Coach Will Pagan, Tammy Howe.

BOYS' CROSS COUNTRY

1993 Class A Champion

HOUSTON BARBER Frankfort



1993 Class AA Champion

THOMAS MURLEY Elizabethtown



1993 Class AAA Champion

CHARLIE MOORE Daviess County



1994 KHSAA FINAL RESULTS

Ky. Horse Park - Nov. 6, 1994

Boys A 6,000 Meters Team: 1 St. Henry 65; 2 Cordia 100; 3 Walton-Verona 139; 4 Fort Knox 140; 5 Bishop Brossart 161; 6 Frankfort 167; 7 Dayton 206; 8 Oneida Baptist 212; 5 Webster Co. 218; 10 Green Co. 27; 11 Evarts 290; 12 Portland Christian 291; 13 Danville 337; 14 Lee Co 376; 15 Butler Co. 377; 16 Hickman Co. 378; 17 Williamstown 384; 18 Owen Co. 406; 19 Riverside Christian 501

Individual: 1 Houston Barber, Frankfort 16:05.7; 2 Cory Barnett, Fort Knox 16:09.7; 3 Ryan Smith, Walton-Verona 16:14.2; 4 Keith Combs, Cordia 16:20.0; 5 Matt Ryan SI. Henry 16:26.7; 6 Will Hodges, Green Co. 16:27.9; 7 Kevin Ryan, St. Henry 16:36.7; 8 Jeff Vondehaar, SI. Henry 16:37.3; 9 Bo Alexander, Hickman Co. 16:39.7; 10 Ben Ochsner, Bishop Brossart 16:40.7; 11 Mike Sladelman, Bishop Brossart 16:41.0; 12 Justin West, Bellevue 16:44.8; 13 Adam Wiley, Webster Co. 16:46.6; 14 Jason Reece, Port-land Christian 16:49.9; 15 Dennis McDowell, Oneida Bantisi 16:51.2; 16 Terrence Cook Cordia 16:52.1; 17 land Christian 16:49.9; 15 Dennis McDowell, Oneida Baptisl 16:51.2; 16 Terence Cook, Cordia 16:52.1; 17 Steve Kennedy, Dayton 16:52.6; 18 Bryan Combs, Cordia 16:53.3; 19 Brandon Higdon, Webster Co. 16:53.9; 20 Ralph Huser, St. Henry 16:54.6; 21 David Hill, West Hopkins 16:55.6; 22 Jeremy Schroer, Walton-Verona 17:01.9; 23 Shannon Menning, Day-ton 17:08.0; 24 Russell Huffman, Danville 17:08.9; 25 Tony Harden Bishop Brossart 17:12.6

Boys AA 5,000 Meters

5,000 Meters Team: 1 South Oldham 80; 2 Greenwood 119; 3 Pendleton Co. 170; 4 Western Hills 177; 5 Warren East 204; 6 Elizabethtown 208; 7 Fleming Co. 209; 8 Dixie Heights 216; 9 Owensboro 225; 10 Oldham Co. 236; 11 Covington Catholic 252; 12 Marion Co. 297; 13 Allen Co.-Scottsville 314; 14 Paul Blazer 322; 15 Barren Co. 338; 16 Russell 361; 17 Breckinridge Co. 389; 18 Wayne Co. 390; 19 Adair Co. 466

Individual: 1 Thomas Murley, Elizabethlown 15:33.8; 2 Joe Galloway, Pendleton Co. 16:11.9; 3 Mike Ferguson, Western Hills 16:20.9; 4 Wesley Patlon, Owensboro 16:25.1; 5 Brandon McKinney, Warren East 16:27.0; 6 Nathan Calvert, South Oldham 16:28.3; 7 Adam Cross, Allen Co.-Scottsville 16:32.8; 8 Roy Jones, Allen Co.-Scottsville 16:34.1; 9 Jason Harp, Oldham Co. 16:36.8; 10 Brian Alderman, Fleming Co. 16:39.7; 11 Brandon Murley, Warren East 16:40.7; 12 Branl Beard, Greenwood 16:40.7; 13 Robbie Hartman, Ryle 16:41.4; 14 Matt Tabor, Greenwood 16:42.2; 15 Ben White, South Oldham 16:42.7; 16 Michael Brown, Wayne Co. 16:429; 17 Brian Henderson, Warren East 16:43.4; 18 John Spencer, Scott 16:47.1; 19 Jake Bent, South Oldham 16:51.3; 20 Stewarf Robinson, Presontsburg 16:54.1; 21 Clay Hunter, South Oldham 16:54.7; 22 Todd Felker, Elizabethlown 16:55.1; 23 Michael Terry, Greenwood 16:55.4; 24 Tony Art, Simon Kenton 16:58.2; 25 Jesse Self, Paducah Tilghman 16:59.4

Boys AAA 5,000 Meters Team: 1 Daviess Co. 73; 2 SI. Xavier 90; 3 Trinity 112; 4 North Hardin 152; 5 Campbell Co. 157; 6 Buller 174; 7 DeSales 180; 8 Male 183; 9 Pulaski Co. 190; 10 Marshall Co. 211; 11 Central Hardin 280; 12 Holy Cross 352; 13 Jessamine Co. 390; 14 Pulaski South western 396; 15 Boyd Co. 403; 16 Nelson Co. 404; 17 Ballard 493; 18 Seneca 507; 19 Tates Creek 576

Individual: 1 Charlie Moore, Daviess Co. 15:27.0; 2 Scott Thomas, Central Hardin 15:39.0; 3 Bryan Purvis, Butler 15:50.0; 4 Luke Baker, Madison Central 15:57.0; 5 Steve Bair, Daviess Co. 16:00.0; 6 Carl Morgan, Madisonville-North Hopkins 16:03.0; 7 Mike Lueke, Trinity 16:04.0; 8 Tony Brown, St. Xavier 16:13.0; 9 Brian Palmer, Marshall Co. 16:13.7; 10 Brian Lilly, Holy Cross 16:16.0; 11 Donnie Cames, Campbell Co. 6:22.0; 12 Ryan Knight, Male 16:24.0; 13 Josh Buffolino, Shelby Co. 16:25.0; 14 Marty Anderson, St. Xavier 16:25.9; 15 Ben Branley, Trinity 16:26.0; 16 Jon Kramer, DeSales 16:27.0; 17 Jason Filippazzo, Butler 16:30.0; 18 Tommy Noel, Male 16:32.0; 19 Greg Singleton, St. Xavier 16:33.0; 20 Jason Vanover, Shelby Co. 16:34.0; 21 Andy Dobelstein, Atherton 16:35.0; 22 Josh Helton, Campbell Co. 16:37.0; 23 Tony Duncan, North Hardin 16:38.0; 24Michael Koch, St. Xavier 16:38.7; 25 Aaron Harbolt, DeSales 16:39.0;

BOYS' CROSS COUNTRY



CLASS A CHAMPIONS

ST. HENRY

#ATHLETE 15

Front Row: (L-R) Ralph Huser, Matt Ryan, Brad Woodruff, Shawn Egan. Standing: Coach Sandy Padgett, Coach Rick Townsend, Steve Woodruff, Brad Casey, Kevin Ryan, Jeff Vonderhaar, Coach Billy Howard, Coach Scott Brauch.



1994 KHSAA FINAL RESULTS

CLASS AA CHAMPIONS

SOUTH OLDHAM

Front Row: (L-R) Nathan Calvert, Jake Bent, Ben White. Back Row: Clay Hunter, Kenny Tapp, Brent Gish, Sean Farrar, Mike Parker, Clay Lesak, Byrd Saylor, Mike Kronenberg.

CLASS AAA CHAMPIONS


DAVIESS COUNTY

Front Row: (L-R) Eurel Maddox, David Clark, Steve Bair, Charlie Moore, Jon Eriksen.

Back Row: Coach Tony Rowe, Jeremy Myers, Aaron Rice, Eddie Adams, Clint Heady, Brandon Swope, Derek Brown, Chris Lanham, Werner Gillium.

CLASS A FOOTBALL

BEECHWOOD TIGERS



First Row: Mgr. Derek Estep, NA, Todd Philippe, Andy Virol, Mgr. Andy Dietz, Brian Kelleher, Brian Biship, Jeff Schneider, Mgr. Matt Dietz. Second Row: Brent Dorsel, Shannon Huth, Kevin Ward, Ryan Redfield, Brian Keil, Brett Brockhoeft, Jake Gabbard, Bob Bell, Brian Driscoll. Third Row: Paul Wagner, Bob Burnett, Roy Lucas, Jim Procaccino, Mike Yeagle, John Murray, Louis Brockhoeft, Rob Stoll, Tom Hergott Jr. Fourth Row: Jamie Tobin, Mike Bergs, Seth Wentz, Aaron Steinhaus, Jason Bucklen, Dan Wainscott, Shane Bishop, Wasfi Bsisu. Fifth Row: Cam Demmerle, Tim Hagedorn, Kevin Hopkins, Ryan Smith, Josh Dearwater, Blake Berger, Matt Mangine. Sixth Row: Justin Long, Jeff Lubrecht, David Dungan, Brian Dietz, Chad Kinsella, Dustin Jones, Aaron Schachter, Chris Baxter. Seventh Row: David Burkhardt, Greg Hergott, Scott Zahler, Trey Tapke, Jim Eck, Chris Dreyer, Jason Steffen. Not pictured: Tom Massey.

Beechwood 13, Bardstown 12

LOUISVILLE -- The Beechwood Tigers slipped and slided their way to their third consecutive Class A state title by defeating Bardstown 13-12 to kick off the 1993 State Football Championships at Cardinal Stadium.

The Tigers from northern Kentucky became the first team to three-peat since Trinity accomplished the feat from 1988-90.

The game was also a rematch of last year's state final which Beechwood won 21-14.

With rain falling throughout much of the game, Beechwood coach Mike Yeagle held nothing back. The Tigers' offense started pouring it on from the beginning, as quarterback Greg Hergott hit receiver Jimmy Eck for a 46-yard pass completion.

Eight running plays later, the three-peat Tigers were on the board after a 7-yard touchdown scamper by Jeff

Lubrecht. He led all rushers for the game, finishing with 113 yards on 11 carries.

After a Shane Bishop extra point, the score remained 7-0 until Bardstown's William Redd scored on a trick play with :07 left in the half. From 21 yards out, quarterback Jeff Floyd hit Toine Calbert in the flat. Calbert then pitched the ball back to the streaking Redd who took the ball into the endzone untouched. However, Bardstown's extra point attempt went wide and Bardstown went to the lockerroom trailing by one.

Beechwood then stretched the lead to seven thanks to a Bardstown fumble. Brett Brockhoeft dived in from the 2-yard line with 5:48 left in the third quarter. Bishop, however, couldn't convert the PAT.

Bardstown wasted no time closing the gap. Beechwood fumbled the ball at its own 30, and eight plays later, Reggie Boggs ran in from the 6-yard line. The Tigers then went for the two-point conversion, but Redd was stopped at the three.

Beechwood	7	0	6	0 13			
Bardstown	0	6	6	0 - 12			
Jeff Lubrecht-BW	7 yd rui	n 3:01	(1)S	hane Bishor			
PAT: William Red	•		• •				
from 21 yd Jeff Floy							
Brockhoeft - BW	•••	•	,				
failed; Reggie Bogg	•		• • •				
Rushing	,	.,		(-)			
Beechwood: Lubrecht 11-113, Brockhoeft 17-43							
Zahler 6-23, Hergo		•					
				roung 19-70			
Boggs 10-33, Red	a 10-20).					
Passing							
Beechwood: Herge	ott 2-2-	0-68;	Bard	stown: Floyc			
13-8-1-54.							
Receiving							
Beechwood:Eck1-	46, Dea	rwate	r 1-22	2; Bardstown			
Boggs 3-18, Roby	4-35, C	albert	t 2-9.				
	Bard	stowi	n Bee	echwood			
First Downs		13	3	8			
Net Rushing	4	44-147	7	44-169			

	Bardstown Beechwood					
First Downs	13	8				
Net Rushing	44-147	44-169				
Net Passing	9-77	2-68				
Total Yards	224	237				
Fumbles-Lost	2-1	4-3				
Penalties	1-15	5-40				
Punts-Yards	3-88	2-80				
Posssession Time	25:55	22:05				

≝ ATHLETE 17


CLASS A FOOTBALL



18 #ATHLETE

CLASS AA FOOTBALL

MAYFIELD CARDINALS



First Row:Carson Gream, NA, Chris Watkins, Jay Hargrove, Travis Propes, Ronnie Coles, Chad Haley, Wade Dunn, Jeff Oliver, Jeremy Hughes, Craig Dick, Todd Stein. Second Row: Pat Fisher, NA, David Faulkner, Jaworski Cherry, Montez Benjamin, Manuel Thomas, Justin Walker, Jerry Gore, NA, Chris Cowger, Russell Whaley. Third Row: Jason Rust, Chris Morris, Shane Lassiter, Michael Kemp, Alonzo Daniel, Jeff Concentine, Mikey Bright, Dennis Hidalgo, Jeff Tucker, Ceaphus Tyler. Fourth Row: Joe Watson, Kyle Clark, Brian Youngblood, Coach Jon Shell, Coach Tim Schlosser, Coach Bob Counts, Head Coach Paul Leahy, Coach Ron Bernard, Coach Joe Morris, Coach David Morris. Not pictured: Coach Tony Franklin.

Mayfield 13, Prestonsburg 12

LOUISVILLE -- The third time was the charm. Two straight trips had yielded two straight disappointments for the Mayfield Tigers.

But the third time, with a new coach and no team named Danville to face, Mayfield rallied to defeat Prestonsburg 13-12 in the second game of a triple-header at Cardinal Stadium.

With the artificial turf completely soaked, Mayfield's Montez Benjamin scored on a 6-yard run with 4:38 left to propel the Tigers to their fifth state title.

"We wanted to even the score," Mayfield coach Paul Leahy told the Courier-Journal. "We had already won four and gone home runner-up five times. You have a great year, but you go home with that bad taste in your mouth and it stays with you all winter long. We wanted this one."

It seemed as if no one wanted this game in the first half. The scoreboard showed goose-eggs until 6:09 left in the third quarter when Seth Hyden put Prestonsburg up with a 7-yard run. After a missed PAT, the Blackcats led 6-0.

Thomas Ratliff then added a 13yard TD run to give the eastern Kentucky team a 12-0 lead with 8:32 remaining in the game. The conversion attempt failed.

Then, Mayfield woke up. Quarterback Russ Whaley immediately hit Benjamin for a 58-yard reception to the Prestonsburg 3yard line. Ceaphus Tyler scored on the next play and Carson Gream added the PAT to cut the lead to 12-7.

Prestonsburg then shot itself in the foot. A botched snap on a punt attempt from its own 21, gave the ball back to Mayfield on the Blackcats 6-yard line. Two plays later, Benjamin scored from four yards out to give Mayfield the lead 13-12 with 4:38 remaining. The conversion failed.

But Prestonsburg wouldn't quit. Hyden returned the ensuing kickoff 66 yards. Four plays later, Hyden jotted into the endzone from the four, but a holding penalty negated the score. After a incomplete pass, Ratliff then missed a 33-yard field goal with 1:42 remaining by inches to the left.

Prestonsburg	0	0	6	6 - 12
Mayfield	0	0	0	13 - 13

Seth Hyden-P 7 yd run 6:09 (3) John Stout PAT failed; Thomas Ratliff-P 13 yd run 8:32 (4) run failed; Ceaphus Tyler-M 3 yd run 7:42 (4) Carson Gream PAT; Montez Benjamin-M 4 yd run 4:38 (4) run failed.

Rushing

Mayfield: Benjamin 8-29, Haley 4-23, Bright 7-12; Pburg: Hyden 31-118, Cornette 9-51, Garza 14-43. Passing


Mayfield: Whaley 1-1-0-58; Prestonsburg: Ratliff 7-2-1-19.

Receiving

Mayfield: Benjamin 1-58; Pburg: Porter 1-10, Cornette 1-9.

	Mayfield	Pburg
First Downs	5	15
Net Rushing	26-72	57-182
Net Passing	1-58	2-19
Total Yards	130	201
Fumbles-Lost	4-3	3-0
Penalties	3-25	4-37
Punts-Yards	3-125	2-59
Posssession Time	16:01	31:59


CLASS AA FOOTBALL



20 ≝ATHLETE

CLASS AAA FOOTBALL

COVINGTON CATHOLIC COLONELS



First Row: Matt Davey, Andy Meier, Joe Schreiner. Second Row: Brian Ford, Galen Healey, Brian Anderson, C.R. Adams, Greg Good, Jason Selegman, David Suetholz, Brian Thoss, Glenn Beard, Drew Guenther. Third Row: Jake Beil, Larry Gripshover, Mike Harbaugh, Sean Aytes, Jeff Woeste, Rick Woolf, Dan Meirose, Matt Hummel, John Dailey. Fourth Row: Jeff Schumacher, Jeff Epplen, Jeremy Lenihan, Matt Foltz, Eric Ford, Don Haskell, Devin Overman, Adam Kallmeyer, Chris Blessing, Andy Zerhusen. Fifth Row: Matt Ernst, Joel Luckman, Andy Shields, Brad Folke, James Adams, Matt Lutz, Rob Farrell, Derek Bosse, Bob Hussey. Slxth Row: Chris Allen, Rob Neuhaus, Mike Schneider, Dustin Hicks, Mike Lutz, Michell Jobe, Terry Farro, Rob Campbell, Carl Veith, Chris Pfeiffer. Seventh Row: Kevin Kleen, Andy Halloran, Pele Wehrman, Joe Geraci, Eric McDavid, Ben Belbol, Brian Raybourne, Matt Rabe, Brian Isler. Eighth Row: Matt Hollenkamp, Kevin Brummer, Bryce Calvert, Marty Hammond, Sean Oliver, Michael Berger, Scott Summe, Nick Depenbrock, Scott Doellman, Matt Dusing. Ninth Row: Trainer Marc Brewer, coaches Bob Fey, Bill Blasingame, Tim Hobbs, Bob Noll, Lynn Ray, Bob Bruno, Gary Schrader, Tevis Gray, Ron Beard.

Covington Catholic 28, Lincoln Co. 13

LOUISVILLE -- His first run from scrimmage set the tone for Covington Catholic in the nightcap of a triple-header to decide the Class 3A Championship.

Mitchell Jobe scampered 56 yards within the first four minutes of the game -- and scored two more touchdowns later -- as his CovCath Colonels defeated Lincoln County 28-13.

Jobe's final marks of 18 carries for 199 yards also stole the spotlight from Lincoln County's Mr. Football selection, Jeremy Simpson.

Simpson, the state's leading rusher during the regular season, carried the ball 31 times for 127 yards and one TD. He finished the season with 3,044 yards.

Simpson's lone score came at the 5:08 mark of the first quarter, a 33yard run for his 46th TD of the year. His score and the PAT tied the game 7-7.

But that was as close as Lincoln

County would come to the Colonels the rest of the evening.

With just seconds left in the rainsoaked first quarter, CovCath quarterback Dustin Hicks picked up a fumble by Jobe and scored from 10-yards out.

The Colonels then washed out any chance the Patriots had of coming back in the second quarter.

Following a Simpson fumble of a punt at his own 5-yard line, Jobe scored his second touchdown with 8:28 left in the half. Then, with 2:53 left in the half, Jobe broke loose for another 56-yard run to give the Colonels the lead 28-7 while shutting the door on Lincoln County.

CovCath finished the season 14-1 -- losing only to powerful Cincinnati Moeller -- and added its third football state title to its trophy case.

Simpson, meanwhile, ended his high school career on the sidelines. With 2:58 left in the game, he was hit hard by Chris Blessing after catching a 7-yard pass from J Smith.

Cov. Catholic	14	14	0	0 28
Lincoln County	7	0	0	6 13

CC-Mitchell Jobe 56 yd run 8:31(1) Rob Farre PAT; LC-Jeremy Simpson 33 yd run 5:08 (1) Dave Francis PAT; CC-Dustin Hicks 10 yd fumble ret :09 (1) Farrell PAT; CC-Jobe 5 yd run 8:28 (2 Farrell PAT; CC-Jobe 56 yd run 2:53 (2) Farrel PAT; LC-Julian Gander 6 yd run 1:05 (4) pass failed.

Rushing

LC: Simpson 31-127-1; Smith 3-15; Lucas 5-14 Gander 5-13-1. CC: Jobe 18-199-3; Hicks 5-60-1 Dailey 3-24.

Passing

LC: Smith 9-5-1-49; CC: Hicks 12-5-0-45. Receiving

LC: Miracle 5-154; CC: Oliver 1-30, Jobe 1-10.

	Lincoin Co.	CovCath
First Downs	14	14
Net Rushing	48-176	28-287
Net Passing	5-49	5-45
Total Yards	225	332
Fumbles-Lost	3-1	1-0
Penalties	5-35	5-34
Punts-Yards	1-5	3-19
Posssession Time	30:56	17:04


CLASS AAA FOOTBALL



22 ≝ATHLETE

CLASS AAAA FOOTBALL

MALE BULLDOGS



First Row: Antuan Wordlow, Doug Carter, Joel Underwood, Juan Price, Clark Longhoffer, Tywone Grady, Chris Pointer, T.J. Lanier, Alvin Lloyd, Brian Martin, Ken Brinley, Scott Blar: Second Row: Matt Menefee, Ken Caldwell, Shane Harding, Ashley Sullivan, Roy Beeler, Da Juan Daugherty, Don Bibb, Danny Mosby, Woodrow Elliott, Charles Carter, Anthony White, Paul Teater. Third Row: Brian Dennison, Chris Fears, Jamie Mumford, Chris Redman, Ibn Green, Rashad Holman, Brent Byers, Ronnie Covington, Devin Peterson, Andre Franklin, Wilbur Hackett, Tim Bohn. Fourth Row: Todd Bradley, Steve Herron, Cary Settles, Jason Coffey, Joe Davis, William Addison, John Afford, Julian Dawson, Lamont Perry, Tracy Pike, Aaron Walter, Adam Burns. Fifth Row: Brian West, Korrey Mattingly, Matt Meehan, Kevin Chatman, La Kunta Farmer, Brent Hudson, Jeremy Mudd, Patrick Murphy, Dan Borsch, Jason Bigg, Stephen Butler. Sixth Row: Herbert Reese, Jason Duke, Mike Daniels, John Stammerman, Chris Vaughn, Shawn Phelps, Brian Duncan, Robert Walker, Jason Schmidt, Brian Evans, Tony Driver. Seventh Row: Coaches Jim Thompson, Danny White, Larry Williams, Alan Davis, Stats Al Bradley and Bill Swann, Coach Bob Redman, Fred Gerlach, Mgrs. Melanie Brown, Carrie Williams, Lauren Rogers, Shannon Thompson. Elghth Row: Mgrs. Keith Thompson, Doug Dawson, Coach Mike Stammerman, stat Bruce Jarboe.

Male 29, Shelby County 7

LOUISVILLE -- With just four and one-half minutes remaining, Shelby County was looking to tie the game. The Rockets were just one yard away. Male was just trying to play defense.

But when the Bulldogs' Dameon Wardlow found a fumble behind the line of scrimmage, and proceeded to scamper 96 yards for a touchdown, Male had all but sealed the victory and the state title.

The all-time winningest football program in Kentucky then turned open the faucet and flowed to a 29-6 win turning a tight ballgame into a washout.

Male won its fourth Class 4A state title and its first since 1964.

After a scoreless first half, the Bulldogs took a 14-0 lead on two Chris Redman scoring passes to Ibn Green. The first covered 23 yards with 10:36 left in the third quarter. The second TD pass came with just 4:33 left in the quarter and

covered 20 yards.

After the Rockets' Montas Allen scooped up a blocked punt and returned it 25 yards for a score with just :07 remaining in the third quarter, the lead was seven and the fireworks were about to begin.

Shelby County intercepted a Redman pass near midfield and drove the ball down to the Male 1-yard line. On fourth and goal from the one, Rocket quarterback Dwan McKnight dropped the ball in the backfield and Wardlow's scoop and scamper sealed the win. The twopoint conversion pass from Twyon Grady to Jason Schmitt made the lead 22-7. And just like that, Shelby County's chance for victory had ended.

Wardlow's fumble return marked the third week in a row Male had returned a fumble for a touchdown.

The Bulldogs added one more touchdown when Alvin Lloyd broke free on a 47-yard run with 2:24 left.

Male	0	0	14	15 29
Shelby County	0	0	7	0 7

M-Ibn Green 23 pass from Chris Redman 10:36 (3) Robert Walker PAT; M-Green 20 pass from Redman 4:33 (3) Walker PAT; SC-Montas Allen 25 yd blocked punt ret. :07(3) Brad Muuligan PAT; M-Dameon Wardlow 96 yd fumble return 4:33 (4) Twyon Grady pass from Jason Schmitt conversion; M-Alvin Lloyd 47 yd run 2:24 (4) Walker PAT.

Rushing

SC: McKnight 11-61; Wilson 7-27; Caldwell 6-24; Taylor 8-30. M: Lloyd 9-76; Bradley 13-33. Passing SC: Brooks 2-0-1-0; M: Redman 19-7-1-22. Receiving


M: Green 2-43-2; Wardlow 2-19

	Shelby Co.	Male
First Downs	7	7
Net Rushing	46-169	25-114
Net Passing	0-0	7-72
Total Yards	169	186
Fumbles-Lost	6-5	0-0
Penalties	1-5	2-10
Punts-Yards	1-25	2-16
Posssession Time	28:39	19:21

CLASS AAAA FOOTBALL



24 ² ATHLETE





10-YEAR-OLD CHAMP

Rachel Sanford, a fifth-grader at Southern Elementary in Somerset, crossed the finish line first to win the girls' Class 3A state title for Southwestern Pulaski in '93. Sanford, just 10-years-old, is in the Class of 2001. She is the youngest competitor to win a state title in modern-day KHSAA history.

GET UP

Male's Kendria Braxton (right) drives the lane for two against Clay County's Vonda Jackson during the 1994 Girls' Sweet 16.





SET TIME

Assumption's Anne Kordes (4), sets up Annie Filley (15) for a spike in the 1993 State Volleyball Championships. Kordes was named MVP for leading her team to its second consecutive state title.

SWEET #20

Dayton senior Adrienne Hundemer recorded her 20th state track title when she anchored her team's 1600-Meter Relay squad at the '94 Championships. Hundemer won four titles this year and set a state record in the 100-M High Hurdles (14.7).

1994 KHSAA FINAL RESULTS

≝ ATHLETE 25



OH, NO!

Paul Dunbar's Brad Jiulianti prepares for the pain of blocking this blast delivered by Ballard's Brien Baltzell (3) during the 1993 Boys' Soccer Championship. Baltzell and Co. also delivered a 1-0 victory to the defending state champs.



ANOTHER BLAST

After trailing by three strokes heading into the final round, Montgomery County's Bryce Walker shot a 76-71--147 to defeat defending champ Adam Grogan by four.



FATHER-SON

Vale head coach Bob Redman coach's his son -- junior quarterpack Chris Redman -- during the downpour of the 1993 Class 1A State Football Championship. Male defeated Shelby County 29-7 to win its first state title since 1964.



POWERFUL DRIBBLE

Covington Holy Cross junior Joe Harney heads up court against Muhlenberg North during the '94 Boys' Sweet 16. The ball appears deflated in the photo. Photo by Tim Porco

GIRLS' GOLF

October 12-13, 1993 • Elizabethtown Country Club



Girls Team Results

Sacred Heart	733
Franklin Co.	738
North Hardin	747
Somerset	776
Union Co.	794
Daviess Co.	803
Casey Co.	803
Greenwood	808
Madison Central	810
Murray	827
Mason Co.	829
Bowling Green	843
Johnson Central	846
Shelby Co.	856
Mayfield	863
Owen Co.	867
South Oldham	880
Paintsville	900

1993 GIRLS' TEAM CHAMPION SACRED HEART (L-R) Kristen Beystehner, Maggie Woods, Kennetta Diehlman, Heather Kraus

Individual Results (TOP 50)

Heather Kraus, Sacred Heart 77-80, 157; Sharon Park, Henry Clay 80-79, 159; Ashley Smith, Greenwood 81-80, 161; Jean Marie Lawson, Glasgow 84-81, 165; Brandi Stevenson, Logan Co. 83-83, 166; Amy Robinson, Somerset 85-82; Kellie Brown, North Hardin 84-84, 168; Jenny Righmyer, Daviess Co. 88-81, 169; Angel Manners, Conner 88-81, 169; Rebecca Burkhart, Madison Central 84-85, 169; Mary McCormick, Ballard 85-85, 170; Andria Beeler, Casey Co. 82-88, 170; Chris Falconer, Franklin Co. 91-83; Rachel Hazelett, Johnson Central 88-86; Jamie Hagedorn, Union Co. 87-88, 175; Angie Tyler, Franklin Co. 87-88, 175; Joy Roach, Murray 92-85, 177; Carrie Bryant, Franklin-Simpson 89-88, 177; Kelly Beth Simmons, Lexington Christian 88-90, 178; Kennetta Diehlman, Sacred Heart 88-90, 178; Julie Bourne, Somerset 87-91, 178; Mandy Cecil, North Hardin 88-92, 180; Jenny Thogmorton, Heath 86-94, 180; Sami Montgomery, Casey Co. 94-88, 182; Diana Camacho, Grant Co. 90-92. 182; Ashley Sanders, Boyle Co. 88-94, 182; Kari Duncan, Union Co. 89-97, 186; Sherri Eden, Madison Central 99-88, 187; Whitney Crutcher, North Hardin 91-96, 187; Johnna Massey, Heath 98-90, 188; Shannon Smither, Franklin Co. 96-92, 188; Lisa Wentworth, Dixie Heights 95-93, 188; Carrie Cornelius, Lincoln Co. 93-95, 188; Diane Gahafer, Assumption 98-91, 189; Kristen Beystehner, Sacred Heart 95-95, 190; Katie Kruer, Notre Dame 98-93, 191; Tia Rouse, Mayfield 97-94, 191; Tara Taylor, Western Hills 95-96, 191; Emily Scearce, Shelby Co. 93-98, 191; Kelly Green, Madisonville-NH 93-99, 192; Amy Crowder, Monroe Co. 94-98, 192; Kellie Chouinard, Mason Co. 99-94, 193; Jessica Zink, Marion Co. 97-96, 193; Mary Harris, Madison Central 97-96, 193; Brittany Henson, Graves Co. 98-97, 195; Jaime Wesley, Casey Co. 97-98, 195; Mandy Perry, Rowan Co. 94-101, 195; Sarah Allen, Hopkinsville 98-99, 197; Brandi Wilson, Pulaski SW 97-100, 197; Mary Ellen Leasure, Madisonville-NH 91-106, 197.



1993 GIRLS' INDIVIDUAL CHAMPION **HEATHER KRAUS** Sacred Heart



October 14-15, 1993 • Lincoln Trail Country Club • Vine Grove

Boys Team Results

St. Xavier
Daviess Co.
Middlesboro
Elizabethtown
Montgomery Co.
Glasgow
•
Somerset
Covington Catholic
Grant Co.
Larue Co.
Boyd Co.
Shelby Co.
Paducah Tilghman
Henderson Co.
Murray
DeSales
Casey Co.
Bowling Green
Mason Co.
Russell
Ryle
•



1993 BOYS' TEAM CHAMPION ST. XAVIER (L-R) Keith Hoard, Chris Mueller, Mickey Mattingly, Brad Hartfield, Coach Marty Donlon



1993 BOYS' INDIVIDUAL CHAMPION BRYCE WALKER Montgomery County

Individual Results (Top 50)

Bryce Walker, Montgomery Co. 76-71, 147; Adam Grogan, Murray 73-78, 151; Derrick Centers, Somerset 74-78, 152; Eric Mason, Owsley Co. 77-76, 153; Kevin Gordon, Middlesboro 78-77, 155; Mickey Mattingly, St. Xavier 78-77, 155; Chuck Givin, Grant Co. 79-76, 155; Tony Yager, Daviess Co. 77-78, 155; Brad Hartfield, St. Xavier 77-78, 155; Chris Ramey, Paducah Tilghman 76-79, 155; Kevin Childers, George Rogers Clark 79-77, 156; Andy Games, Elizabethtown 79-77, 156; Scott Penick, Ballard 77-79, 156; Elliott Waite, Louisville Collegiate 77-79, 156; E.P. Scherer, Ballard 75-81, 156; Derek Ford, Larue Co. 85-72, 157; Jesse Rooker, Calloway Co. 79-78, 157; Michael Ries, Covington Catholic 77-80, 157; Kris Maffet, Elizabethtown 82-76, 158; Jeremy Rincher, Daviess Co. 79-79, 158; Jimmie McKenzie, Boyd Co. 78-80, 158; Josh Price, Middlesboro 77-82, 159; John Lee, Cumberland Co.

84-76, 160; Jay Knight, Daviess Co. 80-80, 160; Wes Furnish, Harrison Co. 80-80, 160; Josh Lee, Boyle Co. 80-80, 160; Cory Kirk, Middlesboro 79-81, 160; Trey Schott, Oldham Co. 83-78, 161; Randy Lillard, Grant Co. 81-80, 161; Tim Steele, DeSales 80-81, 161; Ron Layman, Grayson Co. 79-82, 161; Cedric Hamilton, Casey Co. 78-83, 161; Chris Mueller, St. Xavier 76-85, 161; Jace Bugg, Henderson Co. 81-81, 162; Greg Arnett, Taylor Co. 81-81, 162; Travis Elam, Tates Creek 77-85; Jonathan Belcher, Glasgow 82-81, 163; Mike Guthrie, Heath 82-81; Major Gabbard, Hazard 81-82, 163; Scott Bolin, Garrard Co. 78-85, 163; Matt Hermann, Trinity 76-87, 163; Eric Stuart, Henderson Co. 83-81, 164; Casey Watkins, Middlesboro 85-79, 164; Keith Hoard, St. Xavier 82-82, 164; Willie Chadwell, Clay Co. 82-82, 164; Josh Hellman, Trinity 80-84, 164; Mason Guy, Montgomery Co. 84-81, 165; Benji Marrs, Glasgow 83-82, 165; Steve Oliver, Elizabethtown 82-83, 165; Mike Keown, Hancock Co. 82-83, 165.

28 # ATHLETE

SOCCER

November 13, 1994 • Woodford County Park • Versailles, Kentucky

MALE LADY BULLDOGS



Front Row: Kathy Donnenberg, Michelle Bennett. Kneeling: Jill Bowman, Kimi McDaniel, Laura Breeden, Mandie Powers, Sarah Kaiser, Alison Davis, Melissa Buck. Standing: Coach Rick Underwood, Meagan Powers, Emily Dausman, Tecia Timmel, Ashley Frick, Jennifer Davis, Lauren Hook, Carrie Allison, Andrea Johnson, Heather Burgin, statistician Rod Bennett. Not pictured: Asst. Kathy Wolfson.

GIRLS' SOCCER TOURNAMENT RESULTS

Regional Finals Henderson Co. 4, Marshall Co. 1 Male 3, DuPont Manual 0 Oldham Co. 4, Eastern 2 Boone Co. def. St. Henry Cov. Holy Cross 2, Notre Dame 1 Montgomery Co. 3, Pendleton Co. 1 Lexington Catholic def. Lafayette Tates Creek def. Henry Clay

Quarterfinals

Male 4, Henderson Co. 0 Boone Co. 3, Oldharn Co. 2 Holy Cross 2, Montgomery Co. 1 Lexington Catholic 1, Tates Creek 0

Semifinals Male 5, Boone Co. 2 Lexington Catholic 3, Cov. Holy Cross 2

Finals Male 3, Lexington Catholic 1

BOYS' SOCCER TOURNAMENT RESULTS Regional Finals

Paducah Tilghman 3, Madisonville 2 (OT) Elizabethtown 2, Central Hardin 1 Male 2, DuPont Manual 1 (OT) Ballard 2, Walden 0 South Oldham 2, Franklin Co. 0 Paul Dunbar 3, Henry Clay 1 Dixie Heights 4, Cov. Holy Cross 0 Montgomery Co. 1, Somerset 0

Quarterfinals Paducah Tilghman 1, Elizabethtown 0 Ballard 3, Male 2 Dunbar 2, South Oldham 0 Dixie Heights 3, Montgomery Co. 0

Semifinals Ballard 3, Paducah Tilghman 1 Dunbar 1, Dixie Heights 0

Finals Ballard 1, Dunbar 0

BALLARD BRUINS



First Row: (L-R) Brien Baltzell, John Alegnani, Derek Wright, Rob Heideman, Garrett Brown, Jason Cronan, Todd Yochim. Second Row: Brandon Panariello, Ben Crawford, Nash Owen, Franklin Fuchs, Jeff Hicks, Jon Baker. Third Row: John Southard, Mike Harnann, Jeff Karch, Shawn Wachsman, Paul Godwin. Fourth Row: Cooper Robertson, David Wright, Greg Willer, Coach Toby Wilcox.

1994 KHSAA FINAL RESULTS

SOFTBALL

June 2-4, 1994 • Jack Fisher Park • Owensboro, Kentucky

CHRISTIAN COUNTY LADY COLONELS



Front Row: Kristie Wadley, Lisa Dulin, Jennifer Shelton, Catasha Jordan. Second Row: Lee Ann Wade, Leigh Cansler, Jeri Lynn Adams, Mandy Mayton, Tara Pryor, Annie Austin. Third Row: Coach Amy Snead, Amy Pryor, Jaime Zwick, Stacy Kemp, Shaza Dulin, Kayce Fields, Kristy Zwick. Fourth Row: Coach Alicia Lancaster, Tammy Hayes, Laura Swinney, Stephanie Leawell, Tammy Hancock, Stephanie White, Jaime Stokes, Desiree White, Coach Jim Perrin.

WINNER'S BRACKET

First Round

Hickman Co. 4, Boone Co. 0 Breathitt Co. 7, Male 2 Warren East 4, Greenup Co. 1 Lou. Holy Cross 6, Bishop Brossart 1 Christian Co. 12, North Laurel 5 Green Co. 9, Shelby Co. 5 Jessamine Co. -- bye Owensboro Catholic -- bye

Seco*nd Round* Warren East 11, Hickman Co. 3 Christian Co. 4, Jessamine Co. 2 Green Co. 4, Holy Cross 2 Owensboro Catholic 8, Breathitt Co. 5

Se*mifinals* Christian Co. 4, Warren East 3 Owensboro Catholic 12, Green Co. 4

LOSER'S BRACKET

First Round Greenup Co. 1, Boone Co. 0 Shelby Co. 6, Bishop Brossart 5

Second Round Male 5, Hickman Co. 3 Lou. Holy Cross 5, North Laurel 4 Breathitt Co. 23, Greenup Co. 3 Jessamine Co. 9, Shelby Co. 1

Third Round Male 9, Jessamine Co. 6 Lou. Holy Cross 11, Breathitt Co. 2

Fourth Round Warren East 3, Holy Cross 2 Male 5, Green Co. 0

Semifinals Warren East 9, Male 4

FINAL ROUND

Winner's Bracket Final Christian Co. 8, Owensboro Cath. 3

Loser's Bracket Final Warren East 4, Owensboro Cath. 3

Final Christian Co. 5, Warren East 0

 Championship

 Christian Co.
 003
 020
 0 -- 5
 10
 1

 Warren East
 000
 000
 0 -- 0
 5
 2

 WP- Mandy Mayton.
 LP-Tricia Swindle.
 3B-LaTosha Jordan (CC).

 Records - Christian Co.
 37-6, Warren East
 43-5.

30 [≇] ATHLETE

TEAM SWIMMING

February 18-19, 1994 · Lancaster Aquatics Center · University of Kentucky

1994 RESULTS

Girl	s' Top 25	
1. 2. 3. 4. 5. 6. 7. 8. 9. 9. 1.<	Notre Dame Bowing Green Ballard Sacred Heart Scott Henry Clay Model Beechwood Highlands Daviess Co. Tates Creek DuPont Manual Paul Dunbar Male Scott Co. Dixie Heights Atherton Lexington Catholic Franklin Co. Lexington Christian Johnson Central Elizabethtown	281 206 192 173 171 160 133 118 89 74.5 63 63 63 63 50 50 49 49 36 33 23 21 20 17
1. 2. 3. 4. 5. 6. 7. 8. 9. 10. 11. 12. 13. 14. 15. 16. 18. 19.	Ballard Covington Catholic Bowling Green Model Danville Lafayette Shelby Co. Henry Clay Eastern Paul Dunbar Daviess Co. Scott Trinity Elizabethtown Madisonville-NH Woodford Co. Western Hills Hopkinsville Male Sayre	420 289 188 163 135 101 83 78 65 62 56 40 39 39 32 31 25 25 25 21 20 14
1. 2. 3. 4. 5. 6. 7. 8. 9. 10. 12. 13. 14. 15. 16. 18. 19.	Highlands Bowling Green Model Henry Clay Scott Daviess Co. Paul Dunbar Tates Creek Male Shelby Co. Dixie Heights Lexington Catholic Elizabethtown Madisonville-NH Western Hills Wvodford Co. Hopkinsville	381 378 268 230 227 151 128 94.5 88 88 64 62 60 41 34 34 34 30 17

ニシット

19.	Henderson Co
20.	Owensboro



NOTRE DAME -- 1994 Girls' Champions



ST. XAVIER -- 1994 Boys' Champions



BALLARD -- 1994 Combined Champions

INDIVIDUAL SWIMMING

Girl	s 200 R-Medley	1.0	Side 4 M Diving		Ciala 200 D. Essa	
			Sirls 1 M Diving		Girls 200 R-Free	
1	Bowing Green 1:53		Ruehl, Becky	467.80	1 Ballard	1:40.94
2	Scott 1:53	3.85 2	Leake, Beth	434.15	2 Beechwood	1:44.06
3	Henry Clay 1:54	1.77 3	Powers, Kim	423.80	3 Notre Dame	1:44.74
3 4	Sacred Heart 1:56			411.75		
5						1:45.27
				406.10	5 Model	1:45.89
6 7	Paul Dunbar 1:57			396.75	6 Highlands	1:47.40
7	Model 1:58	3.16 7	Snyder, Kimberly	396.55	7 Daviess County	1:48.96
8	Daviess County 1:58	3.69 8		386.15	8 Henry Clay	1:49.88
						1.40.00
0.1	s 200 IM					
			Sirls 100 Free		Girls 100 Breast	
1	Schroder, Michelle 2:03			52.88	1 Schroder, Michelle	1:02.91
2	Roberts, Diana 2:09	9.52 2	Berger, Shannon	53.33	2 Wagner, Ashley	1:05.86
3	Kell, Allison 2:12	.40 3	Zerhusen, Megan	53.56	3 Kell, Allison	1:08.39
4	Dexter, Andi 2:12	.92 4		53.77	4 Carter, Brooke	1:09.02
4 5 6 7 8	Wagner, Ashley 2:14			54.65	5 Tatman, Julie	1:09.21
č						
0	Carter, Brooke 2:14			55.28	6 Nageleisen, Noelle	1:10.55
1	Musk, Ellen 2:15	5.26 7	Carver, Loren	56.11	7 Civey, Jorgi	1:10.56
8	Parsons, Susan 2:16	5.29 8	Andriot, Meg	56.18	8 Cummins, Lisa	1:10.68
			· •		· ·	
Boy	s 200 R-Medley		ave 1 M Diving		Bours 200 P. Fran	
1			loys 1 M Diving	444.40	Boys 200 R-Free	4.00 571
				444.10	1 St. Xavier	1:26.571
1 2 3	Highlands 1:35.			434.95	2 Highlands	1:28.15
3	Cov. Catholic 1:39			417.20	3 Bowling Green	1:29.02
4	Danville 1:42	.88 4	Cunningham, Andy	416.55	4 Ballard	1:29.51
5	Lafayette 1:44			395.35	5 Model	1:30.24
6	Trinity 1:45			367.90	6 Shelby County	1:31.38
45678						
6	Henry Clay 1:46			333.60	7 Scott	1:34.72
8	Elizabethtown 1:49	.21 8	Walters, Robbie	325.60	8 Paul Dunbar	1:35.01
Bov	s 200 IM	B	loys 100 Free		Boys 100 Breast	
1	Schmelzer, Tom 1:55			45.51!	1 Vanepps, Scott	58.64
4				45.93!	2 Kling, Kevin	59.20
3	Hurst, Mark 1:55.			47.44	3 Yuen, Sherwood	59.71
234567	Page, Jeff 1:55.	5.99 4	Stegmann, Tim	48.89	4 Carey, Pete	1:00.17
5	Vanepps, Scott 1:57.	'.99 5	Gordon, Brent	49.21	5 Nofsinger Matt	1:00.96
6	Thomas Drew 1:58			49.22	6 Mayhugh, Kevin	1:02.48
ž	Satterly, Neal 2:02			49.26		1:02.49
1						
8	Downey, Andy 2:02.	.29 8	Moore, Jim	49.36	8 Northup, Kevin	1:03.05
8	2.02.	.29 0	Moore, Jim	49.36	8 Northup, Kevin	1.05.05
				49.36		1.03.05
Girl	s 200 Free	G	Birls 100 Fly		Girls 100 Back	
Girl	s 200 Free Bendel, Taylor 1:48.	.83! I	Birls 100 Fly Bendel, Talor	55.15!	Girls 100 Back 1 Dickerson, Melodie	59.92
Girl 1 2	s 200 Free Bendel, Taylor 1:48. Berger, Shannon 1:55.	.83! 1 i.07 2	Sirls 100 Fly Bendel, Talor Dickerson, Melodie	55.15! 58.89	Girls 100 Back 1 Dickerson, Melodie 2 Bresser, Emily	59.92 . 1:01.54
Girl 1 2	s 200 Free Bendel, Taylor 1:48. Berger, Shannon 1:55 Buntzman, Sarah 1:57.	.83! 1 5.07 2 7.56 3	Sirls 100 Fly Bendel, Talor Dickerson, Melodie Cummins, Lisa	55.15! 58.89 1:00.51	Girls 100 Back 1 Dickerson, Melodie 2 Bresser, Emily 3 Murphy, Colleen	59.92 1:01.54 1:01.59
Girl 1 2	s 200 Free Bendel, Taylor 1:48. Berger, Shannon 1:55.	.83! 1 5.07 2 7.56 3 9.16 4	Sirls 100 Fly Bendel, Talor Dickerson, Melodie Cummins, Lisa French, Jennifer	55.15! 58.89 1:00.51 1:00.61	Girls 100 Back 1 Dickerson, Melodie 2 Bresser, Emily 3 Murphy, Colleen 4 Beckwith, Brandi	59.92 1:01.54 1:01.59 1:01.64
Girl 1 2 3 4 5	s 200 Free Bendel, Taylor 1:48. Berger, Shannon 1:55 Buntzman, Sarah 1:57.	.83! 1 5.07 2 7.56 3 9.16 4	Sirls 100 Fly Bendel, Talor Dickerson, Melodie Cummins, Lisa French, Jennifer	55.15! 58.89 1:00.51	Girls 100 Back 1 Dickerson, Melodie 2 Bresser, Emily 3 Murphy, Colleen	59.92 1:01.54 1:01.59
Girl 1 2 3 4 5	s 200 Free Bendel, Taylor 1:48. Berger, Shannon 1:55. Buntzman, Sarah 1:57 Andriot, Meg 1:59. Annear, Karen 1:59.	.83! 1 5.07 2 7.56 3 9.16 4 9.69 5	Sirls 100 Fly Bendel, Talor Dickerson, Melodie Cummins, Lisa French, Jennifer Schroder, Susan	55.15! 58.89 1:00.51 1:00.61 1:02.23	Girls 100 Back 1 Dickerson, Melodie 2 Bresser, Emily 3 Murphy, Colleen 4 Beckwith, Brandi 5 Dossantos, Liane	59.92 1:01.54 1:01.59 1:01.64 1:02.35
Girl 1 2 3 4 5	200 Free Bendel, Taylor 1:48. Berger, Shannon 1:55. Buntzman, Sarah 1:57. Andriot, Meg 1:59. Annear, Karen 1:59. Radenheimer, R. 2:01.	83! 1 507 2 56 3 516 4 5.69 5 .52 6	Sirls 100 Fly Bendel, Talor Dickerson, Melodie Cummins, Lisa French, Jennifer Schroder, Susan Worland, Alice	55.15! 58.89 1:00.51 1:00.61 1:02.23 1:02.60	Girls 100 Back 1 Dickerson, Melodie 2 Bresser, Emily 3 Murphy, Colleen 4 Beckwith, Brandi 5 Dossantos, Liane 6 Parsons, Susan	59.92 1:01.54 1:01.59 1:01.64 1:02.35 1:02.93
Girl 1 2 3 4 5 6 7	s 200 Free Bendel, Taylor 1:48. Berger, Shannon 1:55 Buntzman, Sarah 1:57 Andriot, Meg 1:59 Annear, Karen 1:59 Radenheimer, R. 2:01 Harned, Lori 2:02	83! 1 5.07 2 5.56 3 5.16 4 5.69 5 .52 6 2.30 7	Sirls 100 Fly Bendel, Talor Dickerson, Melodie Cummins, Lisa French, Jennifer Schroder, Susan Worland, Alice Dingus, Alison	55.15! 58.89 1:00.51 1:00.61 1:02.23 1:02.60 1:02.91	Girls 100 Back 1 Dickerson, Melodie 2 Bresser, Emily 3 Murphy, Colleen 4 Beckwith, Brandi 5 Dossantos, Liane 6 Parsons, Susan 7 Radenheimer, R.	59.92 1:01.54 1:01.59 1:01.64 1:02.35 1:02.96
Girl 1 2 3 4 5	200 Free Bendel, Taylor 1:48. Berger, Shannon 1:55. Buntzman, Sarah 1:57. Andriot, Meg 1:59. Annear, Karen 1:59. Radenheimer, R. 2:01.	83! 1 5.07 2 5.56 3 5.16 4 5.69 5 .52 6 2.30 7	Sirls 100 Fly Bendel, Talor Dickerson, Melodie Cummins, Lisa French, Jennifer Schroder, Susan Worland, Alice Dingus, Alison	55.15! 58.89 1:00.51 1:00.61 1:02.23 1:02.60	Girls 100 Back 1 Dickerson, Melodie 2 Bresser, Emily 3 Murphy, Colleen 4 Beckwith, Brandi 5 Dossantos, Liane 6 Parsons, Susan	59.92 1:01.54 1:01.59 1:01.64 1:02.35 1:02.93
Girl 1 2 3 4 5 6 7 8	s 200 Free Bendel, Taylor 1:48.1 Berger, Shannon 1:55 Buntzman, Sarah 1:57 Andriot, Meg 1:59 Annear, Karen 1:59 Radenheimer, R. 2:01. Harned, Lori 2:02. Civey, Jorgi 2:03	83! 1 .07 2 .56 3 .16 4 .69 5 .52 6 .30 7 .01 8	Sirls 100 Fly Bendel, Talor Dickerson, Melodie Curmins, Lisa French, Jennifer Schroder, Susan Worland, Alice Dingus, Alison Koch, Tyler	55.15! 58.89 1:00.51 1:00.61 1:02.23 1:02.60 1:02.91	Girls 100 Back 1 Dickerson, Melodie 2 Bresser, Emily 3 Murphy, Colleen 4 Beckwith, Brandi 5 Dossantos, Liane 6 Parsons, Susan 7 Radenheimer, R. 8 Houlihan, Alison	59.92 1:01.54 1:01.59 1:01.64 1:02.35 1:02.96
Girl 1 2 3 4 5 6 7 8 Girl	s 200 Free Bendel, Taylor 1:48. Berger, Shannon 1:55 Buntzman, Sarah 1:57 Andriot, Meg 1:59 Annear, Karen 1:59 Radenheimer, R. 2:01 Harned, Lori 2:02 Civey, Jorgi 2:03 s 50 Free	83! 1 .07 2 .56 3 .16 4 .69 5 .52 6 .30 7 .01 8	Sirls 100 Fly Bendel, Talor Dickerson, Melodie Curmins, Lisa French, Jennifer Schroder, Susan Worland, Alice Dingus, Alison Koch, Tyler	55.15! 58.89 1:00.51 1:02.23 1:02.60 1:02.91 1:02.95	Girls 100 Back 1 Dickerson, Melodie 2 Bresser, Emily 3 Murphy, Colleen 4 Beckwith, Brandi 5 Dossantos, Liane 6 Parsons, Susan 7 Radenheimer, R. 8 Houlihan, Alison Girls 400 R-Free	59.92 1:01.54 1:01.59 1:01.64 1:02.35 1:02.93 1:02.96 1:04.22
Girl 1 2 3 4 5 6 7 8 Girl 1	s 200 Free Bendel, Taylor 1:48. Berger, Shannon 1:55 Buntzman, Sarah 1:57 Andriot, Meg 1:59 Annear, Karen 1:59 Radenheimer, R. 2:01 Harned, Lori 2:02 Civey, Jorgi 2:03 s 50 Free	83! 1 .07 2 .56 3 .16 4 .69 5 .52 6 .30 7 .01 8	Sirls 100 Fly Bendel, Talor Dickerson, Melodie Curmins, Lisa French, Jennifer Schroder, Susan Worland, Alice Dingus, Alison Koch, Tyler	55.15! 58.89 1:00.51 1:00.61 1:02.23 1:02.60 1:02.91	Girls 100 Back 1 Dickerson, Melodie 2 Bresser, Emily 3 Murphy, Colleen 4 Beckwith, Brandi 5 Dossantos, Liane 6 Parsons, Susan 7 Radenheimer, R. 8 Houlihan, Alison	59.92 1:01.54 1:01.59 1:01.64 1:02.35 1:02.96
Girl 1 2 3 4 5 6 7 8 Girl 1	s 200 Free Bendel, Taylor 1:48.1 Berger, Shannon 1:55 Buntzman, Sarah 1:57 Andriot, Meg 1:59 Annear, Karen 1:59 Radenheimer, R. 2:01 Harned, Lori 2:02 Civey, Jorgi 2:03 s 50 Free Mueller, Jamie 24	83! 1 .07 2 .56 3 .16 4 .69 5 .52 6 .30 7 .01 8	Sirls 100 Fly Bendel, Talor Dickerson, Melodie Cummins, Lisa French, Jennifer Schroder, Susan Worland, Alice Dingus, Alison Koch, Tyler Sirls 500 Free Dexter, Andi	55.15! 58.89 1:00.51 1:02.23 1:02.60 1:02.91 1:02.95	Girls 100 Back 1 Dickerson, Melodie 2 Bresser, Emily 3 Murphy, Colleen 4 Beckwith, Brandi 5 Dossantos, Liane 6 Parsons, Susan 7 Radenheimer, R. 8 Houlihan, Alison Girls 400 R-Free	59.92 1:01.54 1:01.59 1:01.64 1:02.35 1:02.93 1:02.96 1:04.22
Girl 1 2 3 4 5 6 7 8 Girl 1	s 200 Free Bendel, Taylor 1:48.1 Berger, Shannon 1:55 Buntzman, Sarah 1:57 Andriot, Meg 1:59 Annear, Karen 1:59 Radenheimer, R. 2:01. Harned, Lori 2:02. Civey, Jorgi 2:03. s 50 Free Mueller, Jamie 24 Mason, Catherine 24	83! 1 .07 2 .56 3 .16 4 .69 5 .52 6 .30 7 .01 8 .38 1 .79 2	Sirls 100 Fly Bendel, Talor Dickerson, Melodie Cummins, Lisa French, Jennifer Schroder, Susan Worland, Alice Dingus, Alison Koch, Tyler Sirls 500 Free Dexter, Andi Roberts, Diana	55.15! 58.89 1:00.51 1:02.23 1:02.60 1:02.91 1:02.95 5:02.79 5:08.67	Girls 100 Back 1 Dickerson, Melodie 2 Bresser, Emily 3 Murphy, Colleen 4 Beckwith, Brandi 5 Dossantos, Liane 6 Parsons, Susan 7 Radenheimer, R. 8 Houlihan, Alison Girls 400 R-Free 1 Ballard 2 Bowling Green	59.92 1:01.54 1:01.59 1:01.64 1:02.35 1:02.93 1:02.96 1:04.22 3:38.48 3:40.58
Girl 1 2 3 4 5 6 7 8 Girl 1 2 3	s 200 Free Bendel, Taylor 1:48.1 Berger, Shannon 1:55 Buntzman, Sarah 1:57. Andriot, Meg 1:59. Annear, Karen 1:59. Radenheimer, R. 2:01. Harned, Lori 2:02 Civey, Jorgi 2:03. s 50 Free Mueller, Jamie 24. Mason, Catherine 24. Zerhusen, Megan 25.	83! 1 56 3 56 3 56 3 52 6 52 6 30 7 52 3 50 7 20 7	Sirls 100 Fly Bendel, Talor Dickerson, Melodie Curmins, Lisa French, Jennifer Schroder, Susan Worland, Alice Dingus, Alison Koch, Tyler Sirls 500 Free Dexter, Andi Roberts, Diana Annear, Karen	55.15! 58.89 1:00.51 1:02.23 1:02.01 1:02.91 1:02.95 5:02.79 5:08.67 5:17.95	Girls 100 Back 1 Dickerson, Melodie 2 Bresser, Emily 3 Murphy, Colleen 4 Beckwith, Brandi 5 Dossantos, Liane 6 Parsons, Susan 7 Radenheimer, R. 8 Houlihan, Alison Girls 400 R-Free 1 Ballard 2 Bowling Green 3 Notre Dame	59.92 1:01.54 1:01.59 1:01.64 1:02.35 1:02.93 1:02.96 1:04.22 3:38.48 3:40.58 3:41.07
Girl 1 2 3 4 5 6 7 8 Girl 1 2 3 4	s 200 Free Bendel, Taylor 1:48.1 Berger, Shannon 1:55. Buntzman, Sarah 1:57. Andriot, Meg 1:59. Annear, Karen 1:59. Radenheimer, R. 2:01. Harned, Lori 2:02. Civey, Jorgi 2:03. s 50 Free Mueller, Jamie 24. Mason, Catherine 24. Zerhusen, Megan 25. Oliver, Dianne 25.	83! 1 .56 3 .16 4 .69 5 .52 6 .30 7 .01 8 .38 1 .79 2 .01 3 .01 4	Sirls 100 Fly Bendel, Talor Dickerson, Melodie Curmins, Lisa French, Jennifer Schroder, Susan Worland, Alice Dingus, Alison Koch, Tyler Sirls 500 Free Dexter, Andi Roberts, Diana Annear, Karen Musk, Ellen	55.15! 58.89 1:00.51 1:02.23 1:02.60 1:02.91 1:02.95 5:02.79 5:08.67 5:17.95 5:21.32	Girls 100 Back 1 Dickerson, Melodie 2 Bresser, Emily 3 Murphy, Colleen 4 Beckwith, Brandi 5 Dossantos, Liane 6 Parsons, Susan 7 Radenheimer, R. 8 Houlihan, Alison Girls 400 R-Free 1 Ballard 2 Bowling Green 3 Notre Dame 4 Henry Clay	59.92 1:01.54 1:01.59 1:01.64 1:02.35 1:02.93 1:02.96 1:04.22 3:38.48 3:40.58 3:41.07 3:46.83
Girl 1 2 3 4 5 6 7 8 Girl 1 2 3 4 5	s 200 Free Bendel, Taylor 1:48.1 Berger, Shannon 1:55 Buntzman, Sarah 1:57 Andriot, Meg 1:59 Annear, Karen 1:59 Radenheimer, R. 2:01 Harned, Lori 2:02 Civey, Jorgi 2:03 s 50 Free Mueller, Jamie 24 Mason, Catherine 24 Zerhusen, Megan 25 Oliver, Dianne 25 Oliver, Lindsay 25	83! 1 .07 2 .56 3 .16 4 .69 5 .52 6 .30 7 .01 8 .38 1 .79 2 .01 3 .11 4 .15 5	Sirls 100 Fly Bendel, Talor Dickerson, Melodie Curmins, Lisa French, Jennifer Schroder, Susan Worland, Alice Dingus, Alison Koch, Tyler Sirls 500 Free Dexter, Andi Roberts, Diana Annear, Karen Musk, Ellen Houlihan, Alison	55.15! 58.89 1:00.51 1:00.61 1:02.23 1:02.60 1:02.91 1:02.95 5:02.79 5:08.67 5:17.95 5:21.32 5:22.93	Girls 100 Back 1 Dickerson, Melodie 2 Bresser, Emily 3 Murphy, Colleen 4 Beckwith, Brandi 5 Dossantos, Liane 6 Parsons, Susan 7 Radenheimer, R. 8 Houlihan, Alison Girls 400 R-Free 1 Ballard 2 Bowling Green 3 Notre Dame 4 Henry Clay 5 Beechwood	59.92 1:01.54 1:01.59 1:01.64 1:02.95 1:02.96 1:04.22 3:38.48 3:40.58 3:41.07 3:46.83 3:47.61
Girl 1 2 3 4 5 6 7 8 Girl 1 2 3 4 5 6	s 200 Free Bendel, Taylor 1:48.1 Berger, Shannon 1:55 Buntzman, Sarah 1:57 Andriot, Meg 1:59 Annear, Karen 1:59 Radenheimer, R. 2:01 Harned, Lori 2:02 Civey, Jorgi 2:03 s 50 Free Mueller, Jamie 24 Mason, Catherine 24 Zerhusen, Megan 25 Oliver, Dianne 25 Oliver, Dianne 25 Lenen, Jessica 25	83! 1 .07 2 .56 3 .16 4 .69 5 .52 6 .30 7 .01 8 .38 1 .79 2 .01 3 .11 4 .15 5 .42 6	Sirls 100 Fly Bendel, Talor Dickerson, Melodie Curmins, Lisa French, Jennifer Schroder, Susan Worland, Alice Dingus, Alison Koch, Tyler Sirls 500 Free Dexter, Andi Roberts, Diana Annear, Karen Musk, Ellen Houlihan, Alison Rich, Helen	55.15! 58.89 1:00.51 1:02.61 1:02.91 1:02.95 5:02.79 5:08.67 5:17.95 5:21.32 5:22.93 5:26.48	Girls 100 Back 1 Dickerson, Melodie 2 Bresser, Emily 3 Murphy, Colleen 4 Beckwith, Brandi 5 Dossantos, Liane 6 Parsons, Susan 7 Radenheimer, R. 8 Houlihan, Alison Girls 400 R-Free 1 Ballard 2 Bowling Green 3 Notre Dame 4 Henry Clay 5 Beechwood 6 Tates Creek	59.92 1:01.54 1:01.59 1:02.35 1:02.96 1:04.22 3:38.48 3:40.58 3:41.07 3:46.83 3:47.61 3:48.66
Girl 12345678 Girl 234567	s 200 Free Bendel, Taylor 1:48.4 Berger, Shannon 1:55 Buntzman, Sarah 1:57. Andriot, Meg 1:59. Annear, Karen 1:59. Radenheimer, R. 2:01. Harned, Lori 2:02. Civey, Jorgi 2:03. s 50 Free Mueller, Jamie 24. Mason, Catherine 24. Zerhusen, Megan 25. Oliver, Dianne 25. Porter, Lindsay 25. Lenen, Jessica 25. Smith, Sara 25.	83! 1 507 2 56 3 0.16 4 0.69 5 .52 6 .30 7 .01 8 .38 1 .79 2 .01 3 .11 4 .15 5 .42 6 .42 6 .69 7	Sirls 100 Fly Bendel, Talor Dickerson, Melodie Cummins, Lisa French, Jennifer Schroder, Susan Worland, Alice Dingus, Alison Koch, Tyler Sirls 500 Free Dexter, Andi Roberts, Diana Annear, Karen Musk, Ellen Houlihan, Alison Rich, Helen Swanson, Erika	55.15! 58.89 1:00.51 1:02.60 1:02.91 1:02.95 5:02.79 5:08.67 5:17.95 5:21.32 5:22.33 5:26.48 5:29.25	Girls 100 Back 1 Dickerson, Melodie 2 Bresser, Emily 3 Murphy, Colleen 4 Beckwith, Brandi 5 Dossantos, Liane 6 Parsons, Susan 7 Radenheimer, R. 8 Houlihan, Alison Girls 400 R-Free 1 Ballard 2 Bowling Green 3 Notre Dame 4 Henry Clay 5 Beechwood 6 Tates Creek 7 Scott	59.92 1.01.54 1.01.59 1.01.64 1.02.93 1.02.93 1.02.96 1.04.22 3.38.48 3.40.58 3.41.07 3.46.83 3.47.61 3.48.66 3.49.32
Girl 1 2 3 4 5 6 7 8 Girl 1 2 3 4 5 6	s 200 Free Bendel, Taylor 1:48.4 Berger, Shannon 1:55 Buntzman, Sarah 1:57. Andriot, Meg 1:59. Annear, Karen 1:59. Radenheimer, R. 2:01. Harned, Lori 2:02. Civey, Jorgi 2:03. s 50 Free Mueller, Jamie 24. Mason, Catherine 24. Zerhusen, Megan 25. Oliver, Dianne 25. Porter, Lindsay 25. Lenen, Jessica 25. Smith, Sara 25.	83! 1 .07 2 .56 3 .16 4 .69 5 .52 6 .30 7 .01 8 .38 1 .79 2 .01 3 .11 4 .15 5 .42 6	Sirls 100 Fly Bendel, Talor Dickerson, Melodie Cummins, Lisa French, Jennifer Schroder, Susan Worland, Alice Dingus, Alison Koch, Tyler Sirls 500 Free Dexter, Andi Roberts, Diana Annear, Karen Musk, Ellen Houlihan, Alison Rich, Helen Swanson, Erika	55.15! 58.89 1:00.51 1:02.61 1:02.91 1:02.95 5:02.79 5:08.67 5:17.95 5:21.32 5:22.93 5:26.48	Girls 100 Back 1 Dickerson, Melodie 2 Bresser, Emily 3 Murphy, Colleen 4 Beckwith, Brandi 5 Dossantos, Liane 6 Parsons, Susan 7 Radenheimer, R. 8 Houlihan, Alison Girls 400 R-Free 1 Ballard 2 Bowling Green 3 Notre Dame 4 Henry Clay 5 Beechwood 6 Tates Creek	59.92 1:01.54 1:01.59 1:02.35 1:02.96 1:04.22 3:38.48 3:40.58 3:41.07 3:46.83 3:47.61 3:48.66
Girl 12345678 Girl 234567	s 200 Free Bendel, Taylor 1:48.4 Berger, Shannon 1:55 Buntzman, Sarah 1:57. Andriot, Meg 1:59. Annear, Karen 1:59. Radenheimer, R. 2:01. Harned, Lori 2:02. Civey, Jorgi 2:03. s 50 Free Mueller, Jamie 24. Mason, Catherine 24. Zerhusen, Megan 25. Oliver, Dianne 25. Porter, Lindsay 25. Lenen, Jessica 25. Smith, Sara 25.	83! 1 .07 2 .56 3 .16 4 .69 5 .30 7 .30 7 .30 7 .01 8 .79 2 .01 3 .11 4 .42 6 .69 7	Sirls 100 Fly Bendel, Talor Dickerson, Melodie Cummins, Lisa French, Jennifer Schroder, Susan Worland, Alice Dingus, Alison Koch, Tyler Sirls 500 Free Dexter, Andi Roberts, Diana Annear, Karen Musk, Ellen Houlihan, Alison Rich, Helen Swanson, Erika	55.15! 58.89 1:00.51 1:02.60 1:02.91 1:02.95 5:02.79 5:08.67 5:17.95 5:21.32 5:22.33 5:26.48 5:29.25	Girls 100 Back 1 Dickerson, Melodie 2 Bresser, Emily 3 Murphy, Colleen 4 Beckwith, Brandi 5 Dossantos, Liane 6 Parsons, Susan 7 Radenheimer, R. 8 Houlihan, Alison Girls 400 R-Free 1 Ballard 2 Bowling Green 3 Notre Dame 4 Henry Clay 5 Beechwood 6 Tates Creek 7 Scott	59.92 1.01.54 1.01.59 1.01.64 1.02.93 1.02.93 1.02.96 1.04.22 3.38.48 3.40.58 3.41.07 3.46.83 3.47.61 3.48.66 3.49.32
Girl 1 2 3 4 5 6 7 8 Girl 1 2 3 4 5 6 7 8 7 8 7 8	s 200 Free Bendel, Taylor 1:48.1 Berger, Shannon 1:55 Buntzman, Sarah 1:57 Andriot, Meg 1:59 Annear, Karen 1:59 Radenheimer, R. 2:01 Harned, Lori 2:02 Civey, Jorgi 2:03 s 50 Free Mueller, Jamie 24 Mason, Catherine 24 Zerhusen, Megan 25 Oliver, Dianne 25 Oliver, Dianne 25 Dotter, Lindsay 25 Lenen, Jessica 25 Smith, Sara 25 Meckler, Jenna 25	83! 1 .56 3 .16 4 .69 5 .52 6 .30 7 .01 8 .38 1 .79 2 .01 4 .15 5 .42 6 .69 7 .79 8	Sirls 100 Fly Bendel, Talor Dickerson, Melodie Curmins, Lisa French, Jennifer Schroder, Susan Worland, Alice Dingus, Alison Koch, Tyler Sirls 500 Free Dexter, Andi Roberts, Diana Annear, Karen Musk, Ellen Houlihan, Alison Rich, Helen Swanson, Erika Carmicle, Shannon	55.15! 58.89 1:00.51 1:02.60 1:02.91 1:02.95 5:02.79 5:08.67 5:17.95 5:21.32 5:22.33 5:26.48 5:29.25	Girls 100 Back 1 Dickerson, Melodie 2 Bresser, Emily 3 Murphy, Colleen 4 Beckwith, Brandi 5 Dossantos, Liane 6 Parsons, Susan 7 Radenheimer, R. 8 Houlihan, Alison Girls 400 R-Free 1 Ballard 2 Bowling Green 3 Notre Dame 4 Henry Clay 5 Beechwood 6 Tates Creek 7 Scott 8 Sacred Heart	59.92 1.01.54 1.01.59 1.01.64 1.02.93 1.02.93 1.02.96 1.04.22 3.38.48 3.40.58 3.41.07 3.46.83 3.47.61 3.48.66 3.49.32
Girl 1 2 3 4 5 6 7 8 Girl 2 3 4 5 6 7 8 Boy	s 200 Free Bendel, Taylor 1:48.1 Berger, Shannon 1:55 Buntzman, Sarah 1:57 Andriot, Meg 1:59 Annear, Karen 1:59 Radenheimer, R. 2:01 Harned, Lori 2:02 Civey, Jorgi 2:03 s 50 Free Mueller, Jamie 24. Mason, Catherine 24. Zerhusen, Megan 25 Oliver, Dianne 25. Oliver, Dianne 25. Lenen, Jessica 25. Smith, Sara 25. Meckler, Jenna 25.	83! 1 .07 2 .56 3 .16 4 .69 5 .30 7 .52 6 .30 7 .01 8 .38 1 .79 2 .01 3 .11 4 .42 6 .69 7 .79 8 .79 8	Sirls 100 Fly Bendel, Talor Dickerson, Melodie Curmins, Lisa French, Jennifer Schroder, Susan Worland, Alice Dingus, Alison Koch, Tyler Sirls 500 Free Dexter, Andi Roberts, Diana Annear, Karen Musk, Ellen Houlihan, Alison Rich, Helen Swanson, Erika Carmicle, Shannon	55.15! 58.89 1:00.51 1:00.61 1:02.60 1:02.91 1:02.95 5:02.79 5:08.67 5:17.95 5:21.32 5:22.93 5:26.48 5:29.25 5:32.91	Girls 100 Back 1 Dickerson, Melodie 2 Bresser, Emily 3 Murphy, Colleen 4 Beckwith, Brandi 5 Dossantos, Liane 6 Parsons, Susan 7 Radenheimer, R. 8 Houlihan, Alison Girls 400 R-Free 1 Ballard 2 Bowling Green 3 Notre Dame 4 Henry Clay 5 Beechwood 6 Tates Creek 7 Scott 8 Sacred Heart Boys 100 Back	59.92 1.01.54 1.01.59 1.01.64 1.02.35 1.02.96 1.04.22 3.38.48 3.40.58 3.41.07 3.46.83 3.47.61 3.48.66 3.49.32 3.54.16
Girl 1 2 3 4 5 6 7 8 Girl 1 2 3 4 5 6 7 8 8 7 8 8 9 9 1	s 200 Free Bendel, Taylor 1:48.1 Berger, Shannon 1:55 Buntzman, Sarah 1:57. Andriot, Meg 1:59 Annear, Karen 1:59. Radenheimer, R. 2:01. Harned, Lori 2:02. Civey, Jorgi 2:03. s 50 Free Mueller, Jamie 24. Mason, Catherine 24. Zerhusen, Megan 25. Oliver, Dianne 25. Porter, Lindsay 25. Smith, Sara 25. Smith, Sara 25. Smith, Sara 25. Smith, Sara 25. Secol Free Dusing, Nate 1:42.	83! 1 .07 2 .56 3 .16 4 .69 5 .30 7 .301 8 .38 1 .79 2 .01 3 .15 5 .42 6 .69 7 .79 8 .779 8 .75 1	Sirls 100 Fly Bendel, Talor Dickerson, Melodie Cummins, Lisa French, Jennifer Schroder, Susan Worland, Alice Dingus, Alison Koch, Tyler Sirls 500 Free Dexter, Andi Roberts, Diana Annear, Karen Musk, Ellen Houlihan, Alison Rich, Helen Swanson, Erika Carmicle, Shannon	55.15! 58.89 1:00.51 1:02.23 1:02.60 1:02.91 1:02.95 5:02.79 5:08.67 5:17.95 5:21.32 5:22.93 5:22.93 5:26.48 5:29.25 5:32.91	Girls 100 Back 1 Dickerson, Melodie 2 Bresser, Emily 3 Murphy, Colleen 4 Beckwith, Brandi 5 Dossantos, Liane 6 Parsons, Susan 7 Radenheimer, R. 8 Houlihan, Alison Girls 400 R-Free 1 Ballard 2 Bowling Green 3 Notre Dame 4 Henry Clay 5 Beechwood 6 Tates Creek 7 Scott 8 Sacred Heart Boys 100 Back 1 Crush, Chip	59.92 1:01.54 1:01.59 1:02.93 1:02.93 1:02.96 1:04.22 3:38.48 3:40.58 3:41.07 3:46.83 3:47.61 3:48.66 3:49.32 3:54.16
Girl 1 2 3 4 5 6 7 8 Girl 2 3 4 5 6 7 8 Boy 2	s 200 Free Bendel, Taylor 1:48.4 Berger, Shannon 1:55 Buntzman, Sarah 1:57. Andriot, Meg 1:59. Radenheimer, R. 2:01. Harned, Lori 2:02 Civey, Jorgi 2:03. s 50 Free Mueller, Jamie 24. Mason, Catherine 24. Zerhusen, Megan 25. Oliver, Dianne 25. Porter, Lindsay 25. Lenen, Jessica 25. Lenen, Jessica 25. Meckler, Jenna 25. Meckler, Jenna 25. Meckler, Jenna 25. Meckler, Jenna 25.	83! 1 .607 2 .56 3 .16 4 .69 5 .52 6 .30 7 .01 8 .79 2 .01 3 .11 4 .42 6 .69 7 .79 8 .75 1 .91 2	Sirls 100 Fly Bendel, Talor Dickerson, Melodie Curmins, Lisa French, Jennifer Schroder, Susan Worland, Alice Dingus, Alison Koch, Tyler Sirls 500 Free Dexter, Andi Roberts, Diana Annear, Karen Musk, Ellen Houlihan, Alison Rich, Helen Swanson, Erika Carmicle, Shannon	55.15! 58.89 1:00.51 1:02.23 1:02.260 1:02.91 1:02.95 5:02.79 5:08.67 5:17.95 5:21.32 5:22.93 5:22.48 5:29.25 5:32.91 51.95 52.01	Girls 100 Back 1 Dickerson, Melodie 2 Bresser, Emily 3 Murphy, Colleen 4 Beckwith, Brandi 5 Dossantos, Liane 6 Parsons, Susan 7 Radenheimer, R. 8 Houlihan, Alison Girls 400 R-Free 1 Ballard 2 Bowling Green 3 Notre Dame 4 Henry Clay 5 Beechwood 6 Tates Creek 7 Scott 8 Sacred Heart Boys 100 Back 1 Crush, Chip 2 Waldenmeyer, J.	59.92 1:01.54 1:01.59 1:01.64 1:02.93 1:02.93 1:02.96 1:04.22 3:38.48 3:40.58 3:41.07 3:46.63 3:47.61 3:48.66 3:49.32 3:54.16 49.20! 50.89!
Girl 1 2 3 4 5 6 7 8 Girl 2 3 4 5 6 7 8 Girl 2 3 4 5 6 7 8 Boy 1 2 3	s 200 Free Bendel, Taylor 1:48.1 Berger, Shannon 1:55 Buntzman, Sarah 1:57. Andriot, Meg 1:59 Annear, Karen 1:59. Radenheimer, R. 2:01. Harned, Lori 2:02. Civey, Jorgi 2:03. s 50 Free Mueller, Jamie 24. Mason, Catherine 24. Zerhusen, Megan 25. Oliver, Dianne 25. Porter, Lindsay 25. Smith, Sara 25. Smith, Sara 25. Smith, Sara 25. Smith, Sara 25. Secol Free Dusing, Nate 1:42.	83! 1 .607 2 .56 3 .16 4 .69 5 .52 6 .30 7 .01 8 .79 2 .01 3 .11 4 .42 6 .69 7 .79 8 .75 1 .91 2	Sirls 100 Fly Bendel, Talor Dickerson, Melodie Curmins, Lisa French, Jennifer Schroder, Susan Worland, Alice Dingus, Alison Koch, Tyler Sirls 500 Free Dexter, Andi Roberts, Diana Annear, Karen Musk, Ellen Houlihan, Alison Rich, Helen Swanson, Erika Carmicle, Shannon	55.15! 58.89 1:00.51 1:02.23 1:02.60 1:02.91 1:02.95 5:02.79 5:08.67 5:17.95 5:21.32 5:22.93 5:22.93 5:26.48 5:29.25 5:32.91	Girls 100 Back 1 Dickerson, Melodie 2 Bresser, Emily 3 Murphy, Colleen 4 Beckwith, Brandi 5 Dossantos, Liane 6 Parsons, Susan 7 Radenheimer, R. 8 Houlihan, Alison Girls 400 R-Free 1 Ballard 2 Bowling Green 3 Notre Dame 4 Henry Clay 5 Beechwood 6 Tates Creek 7 Scott 8 Sacred Heart Boys 100 Back 1 Crush, Chip	59.92 1:01.54 1:01.59 1:02.93 1:02.93 1:02.96 1:04.22 3:38.48 3:40.58 3:41.07 3:46.83 3:47.61 3:48.66 3:49.32 3:54.16
Girl 1 2 3 4 5 6 7 8 Girl 2 3 4 5 6 7 8 Girl 2 3 4 5 6 7 8 Boy 1 2 3	s 200 Free Bendel, Taylor 1:48.1 Berger, Shannon 1:55 Buntzman, Sarah 1:57. Andriot, Meg 1:59. Annear, Karen 1:59. Radenheimer, R. 2:01. Harned, Lori 2:02. Civey, Jorgi 2:03. s 50 Free Mueller, Jamie 24. Mason, Catherine 24. Zerhusen, Megan 25. Oliver, Dianne 25. Porter, Lindsay 25. Lenen, Jessica 25. Smith, Sara 25. Meckler, Jenna 25. Meckler, Jenna 25. S 200 Free Dusing, Nate 1:42. Kling, Kevin 1:45.	83! 1 .507 2 .56 3 .16 4 .69 5 .52 6 .30 7 .01 8 .38 1 .52 6 .69 5 .601 3 .11 4 .69 7 .691 7 .79 8 .75 1 .91 2 .07 3	Sirls 100 Fly Bendel, Talor Dickerson, Melodie Curmins, Lisa French, Jennifer Schroder, Susan Worland, Alice Dingus, Alison Koch, Tyler Sirls 500 Free Dexter, Andi Roberts, Diana Annear, Karen Musk, Ellen Houlihan, Alison Rich, Helen Swanson, Erika Carmicle, Shannon	55.15! 58.89 1:00.51 1:02.23 1:02.260 1:02.91 1:02.95 5:02.79 5:08.67 5:17.95 5:21.32 5:22.93 5:22.48 5:29.25 5:32.91 51.95 52.01	Girls 100 Back 1 Dickerson, Melodie 2 Bresser, Emily 3 Murphy, Colleen 4 Beckwith, Brandi 5 Dossantos, Liane 6 Parsons, Susan 7 Radenheimer, R. 8 Houlihan, Alison Girls 400 R-Free 1 Ballard 2 Bowling Green 3 Notre Dame 4 Henry Clay 5 Beechwood 6 Tates Creek 7 Scott 8 Sacred Heart Boys 100 Back 1 Crush, Chip 2 Waldenmeyer, J. 3 Irvin, Carter	59.92 1:01.54 1:01.59 1:01.64 1:02.93 1:02.93 1:02.96 1:04.22 3:38.48 3:40.58 3:41.07 3:46.63 3:47.61 3:48.66 3:49.32 3:54.16 49.20! 50.89!
Girl 2345678 G12345678 B1234 5678 B1234	s 200 Free Bendel, Taylor 1:48.1 Berger, Shannon 1:55 Buntzman, Sarah 1:57 Andriot, Meg 1:59 Annear, Karen 1:59 Annear, Karen 2:01 Harned, Lori 2:02 Civey, Jorgi 2:03 s 50 Free Mueller, Jamie 24. Mason, Catherine 24. Zerhusen, Megan 25. Oliver, Dianne 25. Oliver, Dianne 25. Sonith, Sara 25. Smith, Sara 25. Smith, Sara 25. Meckler, Jenna 25. Meckler, Jenna 25. Son Free Dusing, Nate 1:42. Fowler, Ben 1:42. Fowler, Ben 1:42.	83! 1 .07 2 .56 3 .16 4 .69 5 .30 7 .52 6 .30 7 .01 8 .38 1 .79 2 .01 3 .11 4 .69 7 .79 8 .75 1 .91 2 .07 3 .75 1 .91 2 .07 3 .07 3 .07 4	Sirls 100 Fly Bendel, Talor Dickerson, Melodie Curmins, Lisa French, Jennifer Schroder, Susan Worland, Alice Dingus, Alison Koch, Tyler Sirls 500 Free Dexter, Andi Roberts, Diana Annear, Karen Musk, Ellen Houlihan, Alison Rich, Helen Swanson, Erika Carmicle, Shannon	55.15! 58.89 1:00.51 1:00.61 1:02.60 1:02.91 1:02.95 5:02.79 5:08.67 5:17.95 5:21.32 5:22.93 5:26.48 5:29.25 5:32.91 51.95 5:201 52.89 53.27	Girls 100 Back 1 Dickerson, Melodie 2 Bresser, Emily 3 Murphy, Colleen 4 Beckwith, Brandi 5 Dossantos, Liane 6 Parsons, Susan 7 Radenheimer, R. 8 Houlihan, Alison Girls 400 R-Free 1 Ballard 2 Bowling Green 3 Notre Dame 4 Henry Clay 5 Beechwood 6 Tates Creek 7 Scott 8 Sacred Heart Boys 100 Back 1 Crush, Chip 2 Waldenmeyer, J. 3 Irvin, Catter 4 Thomas, Drew	59.92 1:01.54 1:01.59 1:01.64 1:02.93 1:02.96 1:04.22 3:38.48 3:40.58 3:41.07 3:46.83 3:47.61 3:48.66 3:49.32 3:54.16 49.20! 50.89! 53.30 54.09
Girl 2345678 Girl 2345678 B12345 509 Sy 812345	s 200 Free Bendel, Taylor 1:48.1 Berger, Shannon 1:55 Buntzman, Sarah 1:57. Andriot, Meg 1:59 Annear, Karen 1:59 Radenheimer, R. 2:01. Harned, Lori 2:02. Civey, Jorgi 2:03. s 50 Free Mueller, Jamie 24 Mason, Catherine 24 Zerhusen, Megan 25 Oliver, Dianne 25. Oliver, Dianne 25. Lenen, Jessica 25. Smith, Sara 25. Smith, Sara 25. Smith, Sara 25. Smith, Sara 25. Subeckler, Jenna 25. S 200 Free Dusing, Nate 1:42. Fowler, Ben 1:42. Kling, Kevin 1:45. Stark, Creighton 1:46. Rembrant, Randy 1:47.	83! 1 .07 2 .56 3 .16 4 .69 5 .30 7 .301 8 .38 1 .42 6 .69 7 .11 4 .42 6 .69 7 .79 8 .77 8 .75 1 .91 2 .07 3 .17 4 .60 5	Sirls 100 Fly Bendel, Talor Dickerson, Melodie Cummins, Lisa French, Jennifer Schroder, Susan Worland, Alice Dingus, Alison Koch, Tyler Sirls 500 Free Dexter, Andi Roberts, Diana Annear, Karen Musk, Ellen Houlihan, Alison Rich, Helen Swanson, Erika Carmicle, Shannon Soys 100 Fly Carter, Eric Schmelzer, Tom Gracey, Steve Moeller, Dennis Hurst, Mark	55.15! 58.89 1:00.51 1:02.23 1:02.60 1:02.91 1:02.95 5:02.79 5:08.67 5:17.95 5:21.32 5:22.93 5:26.48 5:29.25 5:32.91 51.95 52.01 52.89 53.27 53.81	Girls 100 Back 1 Dickerson, Melodie 2 Bresser, Emily 3 Murphy, Colleen 4 Beckwith, Brandi 5 Dossantos, Liane 6 Parsons, Susan 7 Radenheimer, R. 8 Houlihan, Alison Girls 400 R-Free 1 Ballard 2 Bowling Green 3 Notre Dame 4 Henry Clay 5 Beechwood 6 Tates Creek 7 Scott 8 Sacred Heart Boys 100 Back 1 Crush, Chip 2 Waldenmeyer, J. 3 Irvin, Carter 4 Thomas, Drew 5 Satterly, Neal	59.92 1:01.54 1:01.59 1:01.64 1:02.93 1:02.96 1:04.22 3:38.48 3:40.58 3:41.07 3:46.83 3:47.61 3:48.66 3:49.32 3:54.16 49.20! 50.89! 53.30 54.37
Girl 2345678 Girl 2345678 B12345 509 Sy 812345	s 200 Free Bendel, Taylor 1:48.4 Berger, Shannon 1:55 Buntzman, Sarah 1:57. Andriot, Meg 1:59. Annear, Karen 1:59. Radenheimer, R. 2:01. Harned, Lori 2:02. Civey, Jorgi 2:03. s 50 Free Mueller, Jamie 24. Mason, Catherine 24. Zerhusen, Megan 25. Oliver, Dianne 25. Porter, Lindsay 25. Lenen, Jessica 25. Smith, Sara 25. Meckler, Jenna 25. Meckler, Jenna 25. Somith, Sara 25. Meckler, Jenna 25. Somith, Sara 25. Meckler, Jenna 25. Somith, Sara 1:42. Fowler, Ben 1:42. Fowler, Ben 1:42. Kling, Kevin 1:45. Stark, Creighton 1:46. Rembrant, Randy 1:47. Mascenik, Ryan 1:48.	83! 1 .07 .56 3 .56 3 .69 .52 6 .69 .30 7 .30 .301 8 6 .38 1 .42 .69 7 .52 .01 3 .41 .42 6 .69 .7 .79 8 .42 6 .69 .7 .91 .2 .07 3 .11 .41 .42 6 .59 .7 .79 8	Sirls 100 Fly Bendel, Talor Dickerson, Melodie Cummins, Lisa French, Jennifer Schroder, Susan Worland, Alice Dingus, Alison Koch, Tyler Sirls 500 Free Dexter, Andi Roberts, Diana Annear, Karen Musk, Ellen Houlihan, Alison Rich, Helen Swanson, Erika Carmicle, Shannon Soys 100 Fly Carter, Eric Schmelzer, Tom Gracey, Steve Moeller, Dennis Hurst, Mark Howell, Jack	55.15! 58.89 1:00.51 1:02.23 1:02.60 1:02.91 1:02.95 5:02.79 5:08.67 5:17.95 5:21.32 5:22.32 5:22.33 5:26.48 5:29.25 5:32.91 51.95 52.01 52.89 53.27 53.81 54.04	Girls 100 Back 1 Dickerson, Melodie 2 Bresser, Emily 3 Murphy, Colleen 4 Beckwith, Brandi 5 Dossantos, Liane 6 Parsons, Susan 7 Radenheimer, R. 8 Houlihan, Alison Girls 400 R-Free 1 Ballard 2 Bowling Green 3 Notre Dame 4 Henry Clay 5 Beechwood 6 Tates Creek 7 Scott 8 Sacred Heart Boys 100 Back 1 Crush, Chip 2 Waldenmeyer, J. 3 Irvin, Carter 4 Thomas, Drew 5 Satterly, Neal 6 Moeller, Dennis	59.92 1:01.54 1:01.59 1:01.64 1:02.93 1:02.93 1:02.96 1:04.22 3:38.48 3:40.58 3:41.07 3:46.83 3:47.61 3:48.66 3:49.32 3:54.16 49.20! 50.89! 53.30 54.09 54.37 55.16
G12345678 G12345678 B1234567	s 200 Free Bendel, Taylor 1:48.1 Berger, Shannon 1:55 Buntzman, Sarah 1:57. Andriot, Meg 1:59. Annear, Karen 1:59. Radenheimer, R. 2:01. Harned, Lori 2:02 Civey, Jorgi 2:03. s 50 Free Mueller, Jamie 24. Mason, Catherine 24. Zerhusen, Megan 25. Oliver, Dianne 25. Porter, Lindsay 25. Lenen, Jessica 25. Meckler, Jenna 25. Meckler, Jenna 25. Meckler, Jenna 25. Meckler, Jenna 25. S 200 Free Dusing, Nate 1:42. Fowler, Ben 1:42. Kling, Kevin 1:45. Stark, Creighton 1:46. Rembrant, Randy 1:47. Mascenik, Ryan 1:48.	.83! 1 .56 3 .56 3 .16 4 .69 5 .52 6 .30 7 .30 7 .30 7 .31 4 .52 6 .60 3 .138 1 .79 8 .69 7 .691 2 .07 3 .17 4 .60 5 .17 4 .60 5 .17 4 .60 5 .17 4 .60 5 .17 4 .107 3 .11 4 .12 6 .13 .17 .14 .16 .15 .17 .160 .12 .17 .13 .17 .14 .17 .15 .17 <	Sirls 100 Fly Bendel, Talor Dickerson, Melodie Curmins, Lisa French, Jennifer Schroder, Susan Worland, Alice Dingus, Alison Koch, Tyler Sirls 500 Free Dexter, Andi Roberts, Diana Annear, Karen Musk, Ellen Houlihan, Alison Rich, Helen Swanson, Erika Carmicle, Shannon Soys 100 Fly Carter, Eric Schmelzer, Tom Gracey, Steve Moeller, Dennis Hurst, Mark Howell, Jack Rembrant, Randy	55.15! 58.89 1:00.51 1:02.23 1:02.26 1:02.91 1:02.95 5:02.79 5:08.67 5:17.95 5:21.32 5:22.93 5:26.48 5:29.25 5:32.91 51.95 52.01 52.89 53.27 53.81 54.04 54.19	Girls 100 Back 1 Dickerson, Melodie 2 Bresser, Emily 3 Murphy, Colleen 4 Beckwith, Brandi 5 Dossantos, Liane 6 Parsons, Susan 7 Radenheimer, R. 8 Houlihan, Alison Girls 400 R-Free 1 Ballard 2 Bowling Green 3 Notre Dame 4 Henry Clay 5 Beechwood 6 Tates Creek 7 Scott 8 Sacred Heart Boys 100 Back 1 Crush, Chip 2 Waldenmeyer, J. 3 Irvin, Carter 4 Thomas, Drew 5 Satterly, Neal 6 Moeller, Dennis 7 Stegmann, Tim	59.92 1:01.54 1:01.59 1:01.64 1:02.35 1:02.96 1:04.22 3:38.48 3:40.58 3:41.07 3:46.83 3:47.61 3:48.66 3:49.32 3:54.16 49.20! 50.89! 53.30 54.09 54.37 55.16
Girl 2345678 Girl 2345678 B12345 509 Sy 812345	s 200 Free Bendel, Taylor 1:48.4 Berger, Shannon 1:55 Buntzman, Sarah 1:57. Andriot, Meg 1:59. Annear, Karen 1:59. Radenheimer, R. 2:01. Harned, Lori 2:02. Civey, Jorgi 2:03. s 50 Free Mueller, Jamie 24. Mason, Catherine 24. Zerhusen, Megan 25. Oliver, Dianne 25. Porter, Lindsay 25. Lenen, Jessica 25. Smith, Sara 25. Meckler, Jenna 25. Meckler, Jenna 25. Somith, Sara 25. Meckler, Jenna 25. Somith, Sara 25. Meckler, Jenna 25. Somith, Sara 1:42. Fowler, Ben 1:42. Fowler, Ben 1:42. Kling, Kevin 1:45. Stark, Creighton 1:46. Rembrant, Randy 1:47. Mascenik, Ryan 1:48.	.83! 1 .56 3 .56 3 .16 4 .69 5 .52 6 .30 7 .30 7 .30 7 .31 4 .52 6 .60 3 .138 1 .79 8 .69 7 .691 2 .07 3 .17 4 .60 5 .17 4 .60 5 .17 4 .60 5 .17 4 .60 5 .17 4 .107 3 .11 4 .12 6 .13 .17 .14 .16 .15 .17 .160 .12 .17 .13 .17 .14 .17 .15 .17 <	Sirls 100 Fly Bendel, Talor Dickerson, Melodie Curmins, Lisa French, Jennifer Schroder, Susan Worland, Alice Dingus, Alison Koch, Tyler Sirls 500 Free Dexter, Andi Roberts, Diana Annear, Karen Musk, Ellen Houlihan, Alison Rich, Helen Swanson, Erika Carmicle, Shannon Soys 100 Fly Carter, Eric Schmelzer, Tom Gracey, Steve Moeller, Dennis Hurst, Mark Howell, Jack Rembrant, Randy	55.15! 58.89 1:00.51 1:02.23 1:02.60 1:02.91 1:02.95 5:02.79 5:08.67 5:17.95 5:21.32 5:22.32 5:22.33 5:26.48 5:29.25 5:32.91 51.95 52.01 52.89 53.27 53.81 54.04	Girls 100 Back 1 Dickerson, Melodie 2 Bresser, Emily 3 Murphy, Colleen 4 Beckwith, Brandi 5 Dossantos, Liane 6 Parsons, Susan 7 Radenheimer, R. 8 Houlihan, Alison Girls 400 R-Free 1 Ballard 2 Bowling Green 3 Notre Dame 4 Henry Clay 5 Beechwood 6 Tates Creek 7 Scott 8 Sacred Heart Boys 100 Back 1 Crush, Chip 2 Waldenmeyer, J. 3 Irvin, Carter 4 Thomas, Drew 5 Satterly, Neal 6 Moeller, Dennis	59.92 1.01.54 1.01.59 1.01.64 1.02.35 1.02.93 1.02.96 1.04.22 3.38.48 3.40.58 3.41.07 3.46.83 3.47.61 3.48.66 3.49.32 3.54.16 49.20! 50.89! 53.30 54.09 54.09 54.09 54.37 55.16
G12345678 G12345678 B12345678 y	s 200 Free Bendel, Taylor 1:48.1 Berger, Shannon 1:55 Buntzman, Sarah 1:57. Andriot, Meg 1:59 Annear, Karen 1:59. Radenheimer, R. 2:01. Harned, Lori 2:02. Civey, Jorgi 2:03. s 50 Free Mueller, Jamie 24. Mason, Catherine 24. Zerhusen, Megan 25. Oliver, Dianne 25. Porter, Lindsay 25. Lenen, Jessica 25. Smith, Sara 25. Smith, Sara 25. Smith, Sara 25. Smith, Sara 25. Smith, Sara 25. Stark, Creighton 1:42. Kling, Kevin 1:45. Kling, Kevin 1:45. Nascenik, Ryan 1:48. Voss, Mike 1:49.	83! 1 .07 2 .56 3 .16 4 .69 5 .30 7 .30 7 .30 7 .30 7 .30 7 .30 7 .41 4 .69 7 .11 4 .42 6 .69 7 .79 8 .77 8 .77 8 .79 8 .75 1 .91 2 .07 3 .17 4 .60 5 .12 6 .36 7 .09 8	Sirls 100 Fly Bendel, Talor Dickerson, Melodie Curmins, Lisa French, Jennifer Schroder, Susan Worland, Alice Dingus, Alison Koch, Tyler Sirls 500 Free Dexter, Andi Roberts, Diana Annear, Karen Musk, Ellen Houlihan, Alison Rich, Helen Swanson, Erika Carmicle, Shannon Soys 100 Fly Carter, Eric Schmelzer, Tom Gracey, Steve Moeller, Dennis Hurst, Mark Howell, Jack Rembrant, Randy Watson, Patrick	55.15! 58.89 1:00.51 1:02.23 1:02.26 1:02.91 1:02.95 5:02.79 5:08.67 5:17.95 5:21.32 5:22.93 5:26.48 5:29.25 5:32.91 51.95 52.01 52.89 53.27 53.81 54.04 54.19	Girls 100 Back 1 Dickerson, Melodie 2 Bresser, Emily 3 Murphy, Colleen 4 Beckwith, Brandi 5 Dossantos, Liane 6 Parsons, Susan 7 Radenheimer, R. 8 Houlihan, Alison Girls 400 R-Free 1 Ballard 2 Bowling Green 3 Notre Dame 4 Henry Clay 5 Beechwood 6 Tates Creek 7 Scott 8 Sacred Heart Boys 100 Back 1 Crush, Chip 2 Waldenmeyer, J. 3 Irvin, Carter 4 Thomas, Drew 5 Satterly, Neal 6 Moeller, Dennis 7 Stegmann, Tim 8 Thompson, Travis	59.92 1:01.54 1:01.59 1:01.64 1:02.35 1:02.96 1:04.22 3:38.48 3:40.58 3:41.07 3:46.83 3:47.61 3:48.66 3:49.32 3:54.16 49.20! 50.89! 53.30 54.09 54.37 55.16
G12345678 G12345678 B12345678 y	s 200 Free Bendel, Taylor 1:48.1 Berger, Shannon 1:55 Buntzman, Sarah 1:57. Andriot, Meg 1:59. Annear, Karen 1:59. Radenheimer, R. 2:01. Harned, Lori 2:02 Civey, Jorgi 2:03. s 50 Free Mueller, Jamie 24. Mason, Catherine 24. Zerhusen, Megan 25. Oliver, Dianne 25. Porter, Lindsay 25. Lenen, Jessica 25. Meckler, Jenna 25. Meckler, Jenna 25. Meckler, Jenna 25. Meckler, Jenna 25. S 200 Free Dusing, Nate 1:42. Fowler, Ben 1:42. Kling, Kevin 1:45. Stark, Creighton 1:46. Rembrant, Randy 1:47. Mascenik, Ryan 1:48.	83! 1 .07 2 .56 3 .16 4 .69 5 .30 7 .30 7 .30 7 .30 7 .30 7 .30 7 .41 4 .69 7 .11 4 .42 6 .69 7 .79 8 .77 8 .77 8 .79 8 .75 1 .91 2 .07 3 .17 4 .60 5 .12 6 .36 7 .09 8	Sirls 100 Fly Bendel, Talor Dickerson, Melodie Curmins, Lisa French, Jennifer Schroder, Susan Worland, Alice Dingus, Alison Koch, Tyler Sirls 500 Free Dexter, Andi Roberts, Diana Annear, Karen Musk, Ellen Houlihan, Alison Rich, Helen Swanson, Erika Carmicle, Shannon Soys 100 Fly Carter, Eric Schmelzer, Tom Gracey, Steve Moeller, Dennis Hurst, Mark Howell, Jack Rembrant, Randy	55.15! 58.89 1:00.51 1:02.23 1:02.26 1:02.91 1:02.95 5:02.79 5:08.67 5:17.95 5:21.32 5:22.93 5:26.48 5:29.25 5:32.91 51.95 52.01 52.89 53.27 53.81 54.04 54.19	Girls 100 Back 1 Dickerson, Melodie 2 Bresser, Emily 3 Murphy, Colleen 4 Beckwith, Brandi 5 Dossantos, Liane 6 Parsons, Susan 7 Radenheimer, R. 8 Houlihan, Alison Girls 400 R-Free 1 Ballard 2 Bowling Green 3 Notre Dame 4 Henry Clay 5 Beechwood 6 Tates Creek 7 Scott 8 Sacred Heart Boys 100 Back 1 Crush, Chip 2 Waldenmeyer, J. 3 Irvin, Carter 4 Thomas, Drew 5 Satterly, Neal 6 Moeller, Dennis 7 Stegmann, Tim	59.92 1:01.54 1:01.59 1:01.64 1:02.35 1:02.96 1:04.22 3:38.48 3:40.58 3:41.07 3:46.83 3:47.61 3:48.66 3:49.32 3:54.16 49.20! 50.89! 53.30 54.09 54.37 55.16
G12345678 G12345678 B12345678 B0y	s 200 Free Bendel, Taylor 1:48.4 Berger, Shannon 1:55 Buntzman, Sarah 1:57. Andriot, Meg 1:59 Annear, Karen 1:59. Radenheimer, R. 2:01. Harned, Lori 2:02. Civey, Jorgi 2:03. s 50 Free Mueller, Jamie 24 Mason, Catherine 24 Zerhusen, Megan 25. Oliver, Dianne 25. Porter, Lindsay 25. Meckler, Jenna 25. Smith, Sara 25. Smith, Sara 25. Meckler, Jenna 25. s 200 Free Dusing, Nate 1:42. Fowler, Ben 1:42. Fowler, Ben 1:42. Fowler, Ben 1:42. Fowler, Ben 1:42. Kling, Kevin 1:45. Stark, Creighton 1:46. Kembrant, Randy 1:47. Mascenik, Ryan 1:48. Voss, Mike 1:48.	83! 1 .07 3 .56 3 .52 6 .30 7 .30 7 .30 7 .30 7 .30 7 .30 7 .30 7 .30 7 .30 7 .30 7 .30 7 .30 7 .41 4 .69 7 .79 8 .75 1 .91 2 .07 3 .17 4 .60 5 .12 6 .36 7 .09 8	Sirls 100 Fly Bendel, Talor Dickerson, Melodie Cummins, Lisa French, Jennifer Schroder, Susan Worland, Alice Dingus, Alison Koch, Tyler Sirls 500 Free Dexter, Andi Roberts, Diana Annear, Karen Musk, Ellen Houlihan, Alison Rich, Helen Swanson, Erika Carmicle, Shannon Soys 100 Fly Carter, Eric Schmelzer, Tom Gracey, Steve Moeller, Dennis Hurst, Mark Howell, Jack Rembrant, Randy Watson, Patrick	55.15! 58.89 1:00.51 1:02.23 1:02.60 1:02.91 1:02.95 5:02.79 5:08.67 5:17.95 5:21.32 5:22.93 5:26.48 5:29.25 5:32.91 51.95 52.01 52.89 53.27 53.81 54.04 54.19 56.15	Girls 100 Back 1 Dickerson, Melodie 2 Bresser, Emily 3 Murphy, Colleen 4 Beckwith, Brandi 5 Dossantos, Liane 6 Parsons, Susan 7 Radenheimer, R. 8 Houlihan, Alison Girls 400 R-Free 1 Ballard 2 Bowling Green 3 Notre Dame 4 Henry Clay 5 Beechwood 6 Tates Creek 7 Scott 8 Sacred Heart Boys 100 Back 1 Crush, Chip 2 Waldenmeyer, J. 3 Irvin, Catter 4 Thomas, Drew 5 Satterly, Neal 6 Moeller, Dennis 7 Stegmann, Tim 8 Thompson, Travis Boys 400 R-Free	59.92 1:01.54 1:01.59 1:01.64 1:02.93 1:02.93 1:02.96 1:04.22 3:38.48 3:40.58 3:41.07 3:46.83 3:47.61 3:48.66 3:49.32 3:54.16 49.20! 50.89! 53.30 54.09 54.37 55.16 55.18 55.86
G12345678 G12345678 B12345678 B1	s 200 Free Bendel, Taylor 1:48.4 Berger, Shannon 1:55 Buntzman, Sarah 1:57. Andriot, Meg 1:59. Annear, Karen 1:59. Radenheimer, R. 2:01. Harned, Lori 2:02. Civey, Jorgi 2:03. s 50 Free Mueller, Jamie 24. Mason, Catherine 24. Zerhusen, Megan 25. Oliver, Dianne 25. Porter, Lindsay 25. Lenen, Jessica 25. Smith, Sara 25. Meckler, Jenna 25. Meckler, Jenna 25. Somith, Sara 25. Meckler, Jenna 25. Stark, Creighton 1:46. Rembrant, Randy 1:47. Mascenik, Ryan 1:48. Voss, Mike 1:49. s 50 Free Stratman, John 21.4	83! 1 .67 3 .56 3 .16 4 .69 5 .52 6 .30 7 .01 8 .38 1 .37 2 .01 3 .11 4 .42 6 .69 7 .79 8 .779 8 .75 1 .91 2 .07 3 .17 4 .60 5 .12 6 .136 7 .09 8 .81! 1	Sirls 100 Fly Bendel, Talor Dickerson, Melodie Curmins, Lisa French, Jennifer Schroder, Susan Worland, Alice Dingus, Alison Koch, Tyler Sirls 500 Free Dexter, Andi Roberts, Diana Annear, Karen Musk, Ellen Houlihan, Alison Rich, Helen Swanson, Erika Carmicle, Shannon Soys 100 Fly Carter, Eric Schmelzer, Tom Gracey, Steve Moeller, Dennis Hurst, Mark Howell, Jack Rembrant, Randy Watson, Patrick	55.15! 58.89 1:00.51 1:02.23 1:02.260 1:02.91 1:02.95 5:02.79 5:08.67 5:17.95 5:21.32 5:22.93 5:26.48 5:29.25 5:32.91 51.95 52.01 52.89 53.27 53.81 54.04 54.19 56.15	Girls 100 Back 1 Dickerson, Melodie 2 Bresser, Emily 3 Murphy, Colleen 4 Beckwith, Brandi 5 Dossantos, Liane 6 Parsons, Susan 7 Radenheimer, R. 8 Houlihan, Alison Girls 400 R-Free 1 Ballard 2 Bowling Green 3 Notre Dame 4 Henry Clay 5 Beechwood 6 Tates Creek 7 Scott 8 Sacred Heart Boys 100 Back 1 Crush, Chip 2 Waldenmeyer, J. 3 Irvin, Carter 4 Thomas, Drew 5 Satterly, Neal 6 Moeller, Dennis 7 Stegmann, Tim 8 Thompson, Travis Boys 400 R-Free 1 St. Xavier	59.92 1:01.54 1:01.59 1:01.64 1:02.35 1:02.96 1:04.22 3:38.48 3:40.58 3:41.07 3:46.83 3:47.61 3:48.66 3:49.32 3:54.16 49.20! 50.89! 53.30 54.09 54.37 55.18 55.18 55.18 55.86
G12345678 G12345678 B12345678 B12	s 200 Free Bendel, Taylor 1:48.1 Berger, Shannon 1:55 Buntzman, Sarah 1:57 Andriot, Meg 1:59 Annear, Karen 1:59 Annear, Karen 2:01 Harned, Lori 2:02 Civey, Jorgi 2:03 s 50 Free Mueller, Jamie 24 Mason, Catherine 24 Zerhusen, Megan 25 Oliver, Dianne 25 Oliver, Dianne 25 Oliver, Dianne 25 Somith, Sara 25 Meckler, Jenna 25 Somith, Sara 25 Meckler, Jenna 25 Som Free Dusing, Nate 1:42 Fowler, Ben 1:42 Fowler, Ben 1:42 Fowler, Ben 1:42 Fowler, Ben 1:42 Fowler, Ben 1:42 Sow Free Dusing, Nate 1:43 Stark, Creighton 1:46 Rembrant, Randy 1:47 Mascenik, Ryan 1:48 Vencill, Kicker 1:49 s 50 Free Stratman, John 21.4 Wallace, Reid 21	83! 1 .07 2 .56 3 .16 4 .69 5 .30 7 .52 6 .30 7 .52 6 .30 7 .52 6 .30 7 .52 6 .30 7 .11 4 .69 7 .79 8 .75 1 .91 2 .07 3 .17 4 .60 5 .12 6 .13 .17 .14 .60 .15 .52 .612 6 .603 .6 .14 .60 .15 .6 .17 4 .60 .5 .12 .6 .13 .7 .14 .60 .15 .6 .17 <t< td=""><td>Sirls 100 Fly Bendel, Talor Dickerson, Melodie Curmins, Lisa French, Jennifer Schroder, Susan Worland, Alice Dingus, Alison Koch, Tyler Sirls 500 Free Dexter, Andi Roberts, Diana Annear, Karen Musk, Ellen Houlihan, Alison Rich, Helen Swanson, Erika Carmicle, Shannon Soys 100 Fly Carter, Eric Schmelzer, Tom Gracey, Steve Moeller, Dennis Hurst, Mark Howell, Jack Rembrant, Randy Watson, Patrick</td><td>55.15! 58.89 1:00.51 1:00.61 1:02.60 1:02.91 1:02.95 5:08.67 5:17.95 5:21.32 5:22.93 5:26.48 5:29.25 5:32.91 51.95 52.01 52.01 52.89 53.27 53.81 54.04 54.19 56.15</td><td>Girls 100 Back 1 Dickerson, Melodie 2 Bresser, Emily 3 Murphy, Colleen 4 Beckwith, Brandi 5 Dossantos, Liane 6 Parsons, Susan 7 Radenheimer, R. 8 Houlihan, Alison Girls 400 R-Free 1 Ballard 2 Bowling Green 3 Notre Dame 4 Henry Clay 5 Beechwood 6 Tates Creek 7 Scott 8 Sacred Heart Boys 100 Back 1 Crush, Chip 2 Waldenmeyer, J. 3 Irvin, Carter 4 Thomas, Drew 5 Satterly, Neal 6 Moeller, Dennis 7 Stegmann, Tim 8 Thompson, Travis Boys 400 R-Free 1 St. Xavier 2 Highlands</td><td>59.92 1:01.54 1:01.59 1:01.64 1:02.93 1:02.96 1:04.22 3:38.48 3:40.58 3:41.07 3:46.83 3:47.61 3:48.66 3:49.32 3:54.16 49.20! 50.89! 53.30 54.09 54.37 55.16 55.16 55.86 3:07.99! 3:12.87</td></t<>	Sirls 100 Fly Bendel, Talor Dickerson, Melodie Curmins, Lisa French, Jennifer Schroder, Susan Worland, Alice Dingus, Alison Koch, Tyler Sirls 500 Free Dexter, Andi Roberts, Diana Annear, Karen Musk, Ellen Houlihan, Alison Rich, Helen Swanson, Erika Carmicle, Shannon Soys 100 Fly Carter, Eric Schmelzer, Tom Gracey, Steve Moeller, Dennis Hurst, Mark Howell, Jack Rembrant, Randy Watson, Patrick	55.15! 58.89 1:00.51 1:00.61 1:02.60 1:02.91 1:02.95 5:08.67 5:17.95 5:21.32 5:22.93 5:26.48 5:29.25 5:32.91 51.95 52.01 52.01 52.89 53.27 53.81 54.04 54.19 56.15	Girls 100 Back 1 Dickerson, Melodie 2 Bresser, Emily 3 Murphy, Colleen 4 Beckwith, Brandi 5 Dossantos, Liane 6 Parsons, Susan 7 Radenheimer, R. 8 Houlihan, Alison Girls 400 R-Free 1 Ballard 2 Bowling Green 3 Notre Dame 4 Henry Clay 5 Beechwood 6 Tates Creek 7 Scott 8 Sacred Heart Boys 100 Back 1 Crush, Chip 2 Waldenmeyer, J. 3 Irvin, Carter 4 Thomas, Drew 5 Satterly, Neal 6 Moeller, Dennis 7 Stegmann, Tim 8 Thompson, Travis Boys 400 R-Free 1 St. Xavier 2 Highlands	59.92 1:01.54 1:01.59 1:01.64 1:02.93 1:02.96 1:04.22 3:38.48 3:40.58 3:41.07 3:46.83 3:47.61 3:48.66 3:49.32 3:54.16 49.20! 50.89! 53.30 54.09 54.37 55.16 55.16 55.86 3:07.99! 3:12.87
G12345678 G12345678 B12345678 B123	s 200 Free Bendel, Taylor 1:48.1 Berger, Shannon 1:55 Buntzman, Sarah 1:57, Andriot, Meg 1:59 Annear, Karen 1:59 Annear, Karen 2:01 Harned, Lori 2:02 Civey, Jorgi 2:03 s 50 Free Mueller, Jamie 24. Mason, Catherine 24. Zerhusen, Megan 25 Oliver, Dianne 25. Oliver, Dianne 25. Coliver, Jenna 25. Lenen, Jessica 25. Smith, Sara 25. Meckler, Jenna 25. s 200 Free Dusing, Nate 1:42. Kling, Kevin 1:45. Kling, Kevin 1:45. Kling, Kevin 1:45. Stark, Creighton 1:46. Rembrant, Randy 1:47. Mascenik, Ryan 1:48. Voss, Mike 1:48. Vencill, Kicker 1:49. s 50 Free Stratman, John 21.1. Vallace, Reid 21. Carter, Eric 21.	83! 1 .07 2 .56 3 .16 4 .69 5 .30 7 .52 6 .30 7 .01 8 .38 1 .79 2 .01 3 .15 5 .42 6 .69 7 .79 8 .79 8 .79 8 .79 8 .79 8 .79 8 .79 8 .79 8 .79 8 .79 8 .71 4 .60 5 .12 6 .37 2 .57 3	Sirls 100 Fly Bendel, Talor Dickerson, Melodie Curmins, Lisa French, Jennifer Schroder, Susan Worland, Alice Dingus, Alison Koch, Tyler Sirls 500 Free Dexter, Andi Roberts, Diana Annear, Karen Musk, Ellen Houlihan, Alison Rich, Helen Swanson, Erika Carmicle, Shannon Gracey, Steve Moeller, Dennis Hurst, Mark Howell, Jack Rembrant, Randy Watson, Patrick	55.15! 58.89 1:00.51 1:02.23 1:02.60 1:02.91 1:02.95 5:02.79 5:08.67 5:17.95 5:21.32 5:22.93 5:26.48 5:29.25 5:32.91 51.95 52.01 52.89 53.27 53.81 54.04 54.19 56.15	Girls 100 Back 1 Dickerson, Melodie 2 Bresser, Emily 3 Murphy, Colleen 4 Beckwith, Brandi 5 Dossantos, Liane 6 Parsons, Susan 7 Radenheimer, R. 8 Houlihan, Alison Girls 400 R-Free 1 Ballard 2 Bowling Green 3 Notre Dame 4 Henry Clay 5 Beechwood 6 Tates Creek 7 Scott 8 Sacred Heart Boys 100 Back 1 Crush, Chip 2 Waldenmeyer, J. 3 Irvin, Carter 4 Thomas, Drew 5 Satterly, Neal 6 Moeller, Dennis 7 Stegmann, Tim 8 Thompson, Travis Boys 400 R-Free 1 St. Xavier 2 Highlands 3 Cov. Catholic	59.92 1:01.54 1:01.59 1:01.64 1:02.93 1:02.96 1:04.22 3:38.48 3:40.58 3:41.07 3:46.83 3:47.61 3:48.66 3:49.32 3:54.16 49.20! 50.89! 53.30 54.09 54.37 55.16 55.18 55.86 3:07.99! 3:12.87 3:13.61
G12345678 G12345678 B12345678 B1234	s 200 Free Bendel, Taylor 1:48.4 Berger, Shannon 1:55 Buntzman, Sarah 1:57. Andriot, Meg 1:59 Annear, Karen 1:59. Radenheimer, R. 2:01. Harned, Lori 2:02. Civey, Jorgi 2:03. s 50 Free Mueller, Jamie 24. Mason, Catherine 24. Zerhusen, Megan 25. Oliver, Dianne 25. Porter, Lindsay 25. Meckler, Jenna 25. Smith, Sara 25. Smith, Sara 25. Smith, Sara 25. Smith, Sara 25. Smith, Sara 25. Smith, Sara 25. Stark, Creighton 1:42. Kling, Kevin 1:45. Stark, Creighton 1:46. Rembrant, Randy 1:47. Mascenik, Ryan 1:48. Voss, Mike 1:48. Vencill, Kicker 1:49. s 50 Free Stratman, John 21.4 Wallace, Reid 21. Storey, Ray 22.	83! 1 .07 3 .56 3 .52 6 .30 7 .301 8 .38 1 .301 8 .38 1 .41 4 .52 6 .69 7 .01 3 .11 4 .15 5 .42 6 .69 7 .79 8 .75 1 .91 2 .07 3 .160 5 .12 6 .36 7 .09 8 .81! 1 .37 2 .37 2 .32 4	Sirls 100 Fly Bendel, Talor Dickerson, Melodie Cummins, Lisa French, Jennifer Schroder, Susan Worland, Alice Dingus, Alison Koch, Tyler Sirls 500 Free Dexter, Andi Roberts, Diana Annear, Karen Musk, Ellen Houlihan, Alison Rich, Helen Swanson, Erika Carmicle, Shannon Soys 100 Fly Carter, Eric Schmelzer, Tom Gracey, Steve Moeller, Dennis Hurst, Mark Howell, Jack Rembrant, Randy Watson, Patrick	55.15! 58.89 1:00.51 1:02.23 1:02.60 1:02.91 1:02.95 5:02.79 5:08.67 5:17.95 5:21.32 5:22.93 5:26.48 5:29.25 5:32.91 51.95 52.01 52.89 53.27 53.81 54.04 54.19 56.15 4:39.31 4:42.77 4:44.92 4:47.73	Girls 100 Back 1 Dickerson, Melodie 2 Bresser, Emily 3 Murphy, Colleen 4 Beckwith, Brandi 5 Dossantos, Liane 6 Parsons, Susan 7 Radenheimer, R. 8 Houlihan, Alison Girls 400 R-Free 1 Ballard 2 Bowling Green 3 Notre Dame 4 Henry Clay 5 Beechwood 6 Tates Creek 7 Scott 8 Sacred Heart Boys 100 Back 1 Crush, Chip 2 Waldenmeyer, J. 3 Irvin, Catter 4 Thomas, Drew 5 Satterly, Neal 6 Moeller, Dennis 7 Stegmann, Tim 8 Thompson, Travis Boys 400 R-Free 1 St. Xavier 2 Highlands 3 Cov. Catholic 4 Bowling Green	59.92 1:01.54 1:01.59 1:01.64 1:02.93 1:02.96 1:04.22 3:38.48 3:40.58 3:41.07 3:46.83 3:47.61 3:48.66 3:49.32 3:54.16 49.20! 50.89! 53.30 54.09 54.37 55.16 55.18 55.86 3:07.99! 3:12.87 3:13.61 3:16.34
G12345678 G12345678 B12345678 B123	s 200 Free Bendel, Taylor 1:48.4 Berger, Shannon 1:55 Buntzman, Sarah 1:57. Andriot, Meg 1:59 Annear, Karen 1:59. Radenheimer, R. 2:01. Harned, Lori 2:02. Civey, Jorgi 2:03. s 50 Free Mueller, Jamie 24 Mason, Catherine 24 Zerhusen, Megan 25. Oliver, Dianne 25. Porter, Lindsay 25. Smith, Sara 25. Stark, Creighton 1:42. Fowler, Ben 1:42. Fowler, Ben 1:42. Fowler, Ben 1:42. Fowler, Ben 1:43. Stark, Creighton 1:46. Rembrant, Randy 1:47. Mascenik, Ryan 1:48. Voss, Mike 1:48. Vencill, Kicker 1:49. s 50 Free Stratman, John 21.4 Wallace, Reid 21. Storey, Ray 22.	83! 1 .07 2 .56 3 .16 4 .69 5 .30 7 .52 6 .30 7 .01 8 .38 1 .79 2 .01 3 .15 5 .42 6 .69 7 .79 8 .79 8 .79 8 .79 8 .79 8 .79 8 .79 8 .79 8 .79 8 .79 8 .71 4 .60 5 .12 6 .37 2 .57 3	Sirls 100 Fly Bendel, Talor Dickerson, Melodie Cummins, Lisa French, Jennifer Schroder, Susan Worland, Alice Dingus, Alison Koch, Tyler Sirls 500 Free Dexter, Andi Roberts, Diana Annear, Karen Musk, Ellen Houlihan, Alison Rich, Helen Swanson, Erika Carmicle, Shannon Soys 100 Fly Carter, Eric Schmelzer, Tom Gracey, Steve Moeller, Dennis Hurst, Mark Howell, Jack Rembrant, Randy Watson, Patrick	55.15! 58.89 1:00.51 1:02.23 1:02.60 1:02.91 1:02.95 5:02.79 5:08.67 5:17.95 5:21.32 5:22.93 5:26.48 5:29.25 5:32.91 51.95 52.01 52.89 53.27 53.81 54.04 54.19 56.15	Girls 100 Back 1 Dickerson, Melodie 2 Bresser, Emily 3 Murphy, Colleen 4 Beckwith, Brandi 5 Dossantos, Liane 6 Parsons, Susan 7 Radenheimer, R. 8 Houlihan, Alison Girls 400 R-Free 1 Ballard 2 Bowling Green 3 Notre Dame 4 Henry Clay 5 Beechwood 6 Tates Creek 7 Scott 8 Sacred Heart Boys 100 Back 1 Crush, Chip 2 Waldenmeyer, J. 3 Irvin, Carter 4 Thomas, Drew 5 Satterly, Neal 6 Moeller, Dennis 7 Stegmann, Tim 8 Thompson, Travis Boys 400 R-Free 1 St. Xavier 2 Highlands 3 Cov. Catholic	59.92 1:01.54 1:01.59 1:01.64 1:02.93 1:02.96 1:04.22 3:38.48 3:40.58 3:41.07 3:46.83 3:47.61 3:48.66 3:49.32 3:54.16 49.20! 50.89! 53.30 54.09 54.37 55.16 55.18 55.86 3:07.99! 3:12.87 3:13.61
G12345678 G12345678 B12345678 B1234	5 200 Free Bendel, Taylor 1:48./ Berger, Shannon 1:55 Buntzman, Sarah 1:57 Andriot, Meg 1:59 Andriot, Meg 1:59 Radenheimer, R. 2:01 Karen 1:29 Radenheimer, R. 2:01 Civey, Jorgi 2:03 s 50 Free Mueller, Jamie Mueller, Jamie 24 Mason, Catherine 24 Zerhusen, Megan 25 Oliver, Dianne 25 Porter, Lindsay 25 Lenen, Jessica 25 Smith, Sara 25 Sourg, Nate 1:42 Fowler, Ben 1:42 Fowler, Ben 1:42 Kling, Kevin 1:45 Stark, Creighton 1:46 Wasse, Mike 1:48 Voss, Mike 1:48 Vencill, Kicker 1:49 s 50 Free 1:49 Startman, John 21.1 Wallace, Reid 21.1 Carter, Eric 21.1 Storey, R	83! 1 .67 3 .56 3 .52 6 .52 6 .30 7 .30 7 .30 7 .31 4 .52 6 .69 7 .01 8 .38 1 .42 6 .69 7 .79 8 .79 8 .79 8 .79 8 .79 8 .75 1 .91 2 .07 3 .60 5 .60 5 .36 7 .09 8 .81! 1 .37 2 .37 2 .37 2 .37 2 .37 3 .32 4 .34 5	Sirls 100 Fly Bendel, Talor Dickerson, Melodie Cummins, Lisa French, Jennifer Schroder, Susan Worland, Alice Dingus, Alison Koch, Tyler Sirls 500 Free Dexter, Andi Roberts, Diana Annear, Karen Musk, Ellen Houlihan, Alison Rich, Helen Swanson, Erika Carmicle, Shannon Soys 100 Fly Carter, Eric Schmelzer, Tom Gracey, Steve Moeller, Dennis Hurst, Mark Howell, Jack Rembrant, Randy Watson, Patrick Soys 500 Free Fowler, Ben Dusing, Nate Thomas, Chris Mascenik, Ryan Vencill, Kicker	55.15! 58.89 1:00.51 1:02.23 1:02.60 1:02.91 1:02.95 5:02.79 5:08.67 5:17.95 5:21.32 5:22.93 5:26.48 5:29.25 5:32.91 51.95 52.01 52.89 53.27 53.81 54.04 54.19 56.15 4:39.31 4:42.77 4:44.92 4:47.73	Girls 100 Back 1 Dickerson, Melodie 2 Bresser, Emily 3 Murphy, Colleen 4 Beckwith, Brandi 5 Dossantos, Liane 6 Parsons, Susan 7 Radenheimer, R. 8 Houlihan, Alison Girls 400 R-Free 1 Ballard 2 Bowling Green 3 Notre Dame 4 Henry Clay 5 Beechwood 6 Tates Creek 7 Scott 8 Sacred Heart Boys 100 Back 1 Crush, Chip 2 Waldenmeyer, J. 3 Irvin, Catter 4 Thomas, Drew 5 Satterly, Neal 6 Moeller, Dennis 7 Stegmann, Tim 8 Thompson, Travis Boys 400 R-Free 1 St. Xavier 2 Highlands 3 Cov. Catholic 4 Bowling Green	59.92 1:01.54 1:01.59 1:01.64 1:02.93 1:02.96 1:04.22 3:38.48 3:40.58 3:41.07 3:46.83 3:47.61 3:48.66 3:49.32 3:54.16 49.20! 50.89! 53.30 54.09 54.37 55.16 55.18 55.86 3:07.99! 3:12.87 3:13.61 3:16.34
G12345678 G12345678 B12345678 B123456 y	s 200 Free Bendel, Taylor 1:48.1 Berger, Shannon 1:55 Buntzman, Sarah 1:57 Andriot, Meg 1:59 Annear, Karen 1:59 Annear, Karen 2:01 Harned, Lori 2:02 Civey, Jorgi 2:03 s 50 Free Mueller, Jamie 24 Mason, Catherine 24 Zerhusen, Megan 25 Oliver, Dianne 25 Oliver, Dianne 25 Oliver, Dianne 25 Smith, Sara 25 Meckler, Jenna 25 s 200 Free Dusing, Nate 1:42 Fowler, Ben 1:42 Fowler, Ben 1:42 Fowler, Ben 1:42 Fowler, Ben 1:42 Fowler, Ben 1:42 Fowler, Ben 1:45 Stark, Creighton 1:46 Rembrant, Randy 1:47 Mascenik, Ryan 1:48 Vencill, Kicker 1:49 s 50 Free Stratman, John 21.4 Wallace, Reid 21 Catter, Eric 21 Storey, Ray 22 Scarborough, Greg 22	83! 1 .07 2 .56 3 .16 4 .69 5 .30 7 .52 6 .30 7 .52 6 .30 7 .52 6 .30 7 .52 6 .30 7 .11 4 .69 7 .79 8 .75 1 .91 2 .07 3 .17 4 .60 5 .12 6 .36 7 .37 2 .37 2 .37 2 .34 5 .34 5 .36 6	Sirls 100 Fly Bendel, Talor Dickerson, Melodie Curmins, Lisa French, Jennifer Schroder, Susan Worland, Alice Dingus, Alison Koch, Tyler Sirls 500 Free Dexter, Andi Roberts, Diana Annear, Karen Musk, Ellen Houlihan, Alison Rich, Helen Swanson, Erika Carmicle, Shannon Gracey, Steve Moeller, Dennis Hurst, Mark Howell, Jack Rembrant, Randy Watson, Patrick	55.15! 58.89 1:00.51 1:02.61 1:02.91 1:02.95 5:02.79 5:08.67 5:17.95 5:21.32 5:22.93 5:26.48 5:29.25 5:32.91 51.95 52.01 52.89 53.27 53.81 54.04 54.19 56.15 4:39.31 4:42.77 4:44.92 4:57.06	Girls 100 Back 1 Dickerson, Melodie 2 Bresser, Emily 3 Murphy, Colleen 4 Beckwith, Brandi 5 Dossantos, Liane 6 Parsons, Susan 7 Radenheimer, R. 8 Houlihan, Alison Girls 400 R-Free 1 Ballard 2 Bowling Green 3 Notre Dame 4 Henry Clay 5 Beechwood 6 Tates Creek 7 Scott 8 Sacred Heart Boys 100 Back 1 Crush, Chip 2 Waldenmeyer, J. 3 Irvin, Carter 4 Thomas, Drew 5 Satterly, Neal 6 Moeller, Dennis 7 Stegmann, Tim 8 Thompson, Travis Boys 400 R-Free 1 St. Xavier 2 Highlands 3 Cov. Catholic 4 Bowling Green 5 Ballard 6 Model	59.92 1:01.54 1:01.59 1:01.64 1:02.93 1:02.96 1:04.22 3:38.48 3:40.58 3:41.07 3:46.83 3:47.61 3:48.66 3:49.32 3:54.16 49.20! 50.89! 53.30 54.09 54.37 55.16 55.18 55.16 55.18 55.18 55.16 3:07.99! 3:12.87 3:13.61 3:16.64 3:19.17
G12345678 G12345678 B12345678 B1234567 y	s 200 Free 1:48.1 Bendel, Taylor 1:48.1 Berger, Shannon 1:55 Buntzman, Sarah 1:57 Andriot, Meg 1:59 Annear, Karen 1:59 Annear, Karen 1:59 Radenheimer, R. 2:01 Harned, Lori 2:02 Civey, Jorgi 2:03 s 50 Free 24 Mason, Catherine 24 Zerhusen, Megan 25 Oliver, Dianne 25 Porter, Lindsay 25 Lenen, Jessica 25 Smith, Sara 25 Soug, Nate 1:42 Fowler, Ben 1:42 Fowler, Ben 1:42 Kling, Kevin 1:45 Stark, Creighton 1:46 Rembrant, Randy 1:47 Mascenik, Ryan 1:48 Voss, Mike 1:48 Vencill, Kicker 1:49 s 50 Free 50 Stratman, John 21.1 Vallace, Reid 21.1 Vallace, Reid 21.1	83! 1 .07 2 .56 3 .16 4 .69 5 .30 7 .52 6 .30 7 .01 8 .38 1 .79 2 .01 3 .15 5 .42 6 .69 7 .79 8 .79 8 .79 8 .79 8 .79 8 .79 8 .79 8 .71 4 .60 5 .12 6 .312 6 .32 4 .334 57 .32 4 .334 5 .32 4 .334 5 .345 7	Sirls 100 Fly Bendel, Talor Dickerson, Melodie Curmins, Lisa French, Jennifer Schroder, Susan Worland, Alice Dingus, Alison Koch, Tyler Sirls 500 Free Dexter, Andi Roberts, Diana Annear, Karen Musk, Ellen Houlihan, Alison Rich, Helen Swanson, Erika Carmicle, Shannon Soys 100 Fly Carter, Eric Schmelzer, Tom Gracey, Steve Moeller, Dennis Hurst, Mark Howell, Jack Rembrant, Randy Watson, Patrick Soys 500 Free Fowler, Ben Dusing, Nate Thomas, Chris Mascenik, Ryan Vencill, Kicker Hornbeck, Jason Blankenship, S.	$\begin{array}{c} 55.15!\\ 58.89\\ 1:00.51\\ 1:00.61\\ 1:02.60\\ 1:02.91\\ 1:02.95\\ \hline\\ 5:02.79\\ 5:08.67\\ 5:17.95\\ 5:21.32\\ 5:22.93\\ 5:26.48\\ 5:29.25\\ 5:32.91\\ \hline\\ 51.95\\ 52.01\\ 52.89\\ 53.27\\ 53.81\\ 54.04\\ 54.19\\ 56.15\\ \hline\\ 4:39.31\\ 4:42.77\\ 4:44.92\\ 4:47.73\\ 4:51.29\\ 4:52.06\\ 4:54.10\\ \hline\end{array}$	Girls 100 Back 1 Dickerson, Melodie 2 Bresser, Emily 3 Murphy, Colleen 4 Beckwith, Brandi 5 Dossantos, Liane 6 Parsons, Susan 7 Radenheimer, R. 8 Houlihan, Alison Girls 400 R-Free 1 Ballard 2 Bowling Green 3 Notre Dame 4 Henry Clay 5 Beechwood 6 Tates Creek 7 Scott 8 Sacred Heart Boys 100 Back 1 Crush, Chip 2 Waldenmeyer, J. 3 Irvin, Carter 4 Thomas, Drew 5 Satterly, Neal 6 Moeller, Dennis 7 Stegmann, Tim 8 Thompson, Travis Boys 400 R-Free 1 St. Xavier 2 Highlands 3 Cov. Catholic 4 Bowling Green 5 Ballard 6 Model 7 Danville	59.92 1:01.54 1:01.59 1:01.64 1:02.93 1:02.96 1:04.22 3:38.48 3:40.58 3:41.07 3:46.83 3:47.61 3:48.66 3:49.32 3:54.16 49.20! 50.89! 53.30 54.09 54.37 55.16 55.18 55.86 3:07.99! 3:12.87 3:13.61 3:16.34 3:16.74 3:22.88
G12345678 G12345678 B12345678 B123456 y	s 200 Free 1:48.1 Bendel, Taylor 1:48.1 Berger, Shannon 1:55 Buntzman, Sarah 1:57 Andriot, Meg 1:59 Annear, Karen 1:59 Annear, Karen 1:59 Radenheimer, R. 2:01 Harned, Lori 2:02 Civey, Jorgi 2:03 s 50 Free 24 Mason, Catherine 24 Zerhusen, Megan 25 Oliver, Dianne 25 Porter, Lindsay 25 Lenen, Jessica 25 Smith, Sara 25 Soug, Nate 1:42 Fowler, Ben 1:42 Fowler, Ben 1:42 Kling, Kevin 1:45 Stark, Creighton 1:46 Rembrant, Randy 1:47 Mascenik, Ryan 1:48 Voss, Mike 1:48 Vencill, Kicker 1:49 s 50 Free 50 Strattman, John 21.1 Vallace, Reid 21.1 Vallace, Reid 21.1 <tr< td=""><td>83! 1 .07 2 .56 3 .16 4 .69 5 .30 7 .52 6 .30 7 .52 6 .30 7 .52 6 .30 7 .52 6 .30 7 .11 4 .69 7 .79 8 .75 1 .91 2 .07 3 .17 4 .60 5 .12 6 .36 7 .37 2 .37 2 .37 2 .34 5 .34 5 .36 6</td><td>Sirls 100 Fly Bendel, Talor Dickerson, Melodie Curmins, Lisa French, Jennifer Schroder, Susan Worland, Alice Dingus, Alison Koch, Tyler Sirls 500 Free Dexter, Andi Roberts, Diana Annear, Karen Musk, Ellen Houlihan, Alison Rich, Helen Swanson, Erika Carmicle, Shannon Soys 100 Fly Carter, Eric Schmelzer, Tom Gracey, Steve Moeller, Dennis Hurst, Mark Howell, Jack Rembrant, Randy Watson, Patrick Soys 500 Free Fowler, Ben Dusing, Nate Thomas, Chris Mascenik, Ryan Vencill, Kicker Hornbeck, Jason Blankenship, S.</td><td>55.15! 58.89 1:00.51 1:02.61 1:02.91 1:02.95 5:02.79 5:08.67 5:17.95 5:21.32 5:22.93 5:26.48 5:29.25 5:32.91 51.95 52.01 52.89 53.27 53.81 54.04 54.19 56.15 4:39.31 4:42.77 4:44.92 4:57.06</td><td>Girls 100 Back 1 Dickerson, Melodie 2 Bresser, Emily 3 Murphy, Colleen 4 Beckwith, Brandi 5 Dossantos, Liane 6 Parsons, Susan 7 Radenheimer, R. 8 Houlihan, Alison Girls 400 R-Free 1 Ballard 2 Bowling Green 3 Notre Dame 4 Henry Clay 5 Beechwood 6 Tates Creek 7 Scott 8 Sacred Heart Boys 100 Back 1 Crush, Chip 2 Waldenmeyer, J. 3 Irvin, Carter 4 Thomas, Drew 5 Satterly, Neal 6 Moeller, Dennis 7 Stegmann, Tim 8 Thompson, Travis Boys 400 R-Free 1 St. Xavier 2 Highlands 3 Cov. Catholic 4 Bowling Green 5 Ballard 6 Model</td><td>59.92 1:01.54 1:01.59 1:01.64 1:02.93 1:02.96 1:04.22 3:38.48 3:40.58 3:41.07 3:46.83 3:47.61 3:48.66 3:49.32 3:54.16 49.20! 50.89! 53.30 54.09 54.37 55.16 55.18 55.16 55.18 55.18 55.16 3:07.99! 3:12.87 3:13.61 3:16.64 3:19.17</td></tr<>	83! 1 .07 2 .56 3 .16 4 .69 5 .30 7 .52 6 .30 7 .52 6 .30 7 .52 6 .30 7 .52 6 .30 7 .11 4 .69 7 .79 8 .75 1 .91 2 .07 3 .17 4 .60 5 .12 6 .36 7 .37 2 .37 2 .37 2 .34 5 .34 5 .36 6	Sirls 100 Fly Bendel, Talor Dickerson, Melodie Curmins, Lisa French, Jennifer Schroder, Susan Worland, Alice Dingus, Alison Koch, Tyler Sirls 500 Free Dexter, Andi Roberts, Diana Annear, Karen Musk, Ellen Houlihan, Alison Rich, Helen Swanson, Erika Carmicle, Shannon Soys 100 Fly Carter, Eric Schmelzer, Tom Gracey, Steve Moeller, Dennis Hurst, Mark Howell, Jack Rembrant, Randy Watson, Patrick Soys 500 Free Fowler, Ben Dusing, Nate Thomas, Chris Mascenik, Ryan Vencill, Kicker Hornbeck, Jason Blankenship, S.	55.15! 58.89 1:00.51 1:02.61 1:02.91 1:02.95 5:02.79 5:08.67 5:17.95 5:21.32 5:22.93 5:26.48 5:29.25 5:32.91 51.95 52.01 52.89 53.27 53.81 54.04 54.19 56.15 4:39.31 4:42.77 4:44.92 4:57.06	Girls 100 Back 1 Dickerson, Melodie 2 Bresser, Emily 3 Murphy, Colleen 4 Beckwith, Brandi 5 Dossantos, Liane 6 Parsons, Susan 7 Radenheimer, R. 8 Houlihan, Alison Girls 400 R-Free 1 Ballard 2 Bowling Green 3 Notre Dame 4 Henry Clay 5 Beechwood 6 Tates Creek 7 Scott 8 Sacred Heart Boys 100 Back 1 Crush, Chip 2 Waldenmeyer, J. 3 Irvin, Carter 4 Thomas, Drew 5 Satterly, Neal 6 Moeller, Dennis 7 Stegmann, Tim 8 Thompson, Travis Boys 400 R-Free 1 St. Xavier 2 Highlands 3 Cov. Catholic 4 Bowling Green 5 Ballard 6 Model	59.92 1:01.54 1:01.59 1:01.64 1:02.93 1:02.96 1:04.22 3:38.48 3:40.58 3:41.07 3:46.83 3:47.61 3:48.66 3:49.32 3:54.16 49.20! 50.89! 53.30 54.09 54.37 55.16 55.18 55.16 55.18 55.18 55.16 3:07.99! 3:12.87 3:13.61 3:16.64 3:19.17

! New State Record

TENNIS

June 2-4, 1994 • University of Kentucky • Lexington, Kentucky



1994 Girls' Champions -- LONE OAK Jamie O'Hara, Rebecca Holland, Nicki Edwards, Caroline Steele, Abby Brazzell, Dana Swann



1994 Boys' Champions -- ST. XAVIER Coach Joe Kroh, Andy Moorman, Wes Hyland, Chris Gorman, Clayton Hall, Austin Polston, Brad Hambrick, Asst. Chris Bohnert

Girls' Te

12

7

7

6

6

5

5

5

4

4

4

4

3

3

3

3

з

2

2

2

Lone Oak
Apollo
Morgan Co.
Reidland
Henry Clay
Glasgow
Sacred Heart
Russell
Notre Dame
Beechwood
Henderson Co.
Male
Lawrence Co.
Elizabethtown
Ballard
Knox Central
S. Laurel
St. Camillus
Owensboro Catholic
Metcalfe Co.

eam Scores		
	Butler Co.	
	Assumption	
	Collegiate	
	Model	
	Ashland	
	Boone Co.	
	Montgomery Co.	
	Bourbon Co.	
	Bowling Green	
	Paducah Tilghman	
	Central Hardin	
	L. Holy Cross	
	Southern	
	Butler	
	Sayre	
	Lex, Christian	
	Madison Central	
	Garrard Co.	

Clay Co.

St. Xavier
Lone Oak
Ky. Country Day
Ballard
Daviess Co.
PL Dunbar
Lawrence Co.
Henderson Co.
Tates Creek
Cov. Catholic
Montgomery co.
Murray
Russsell
Dixie Heights
Elizabethtown
Grayson co.
Trinity
DeSales

Corbin

Jessamine Co.

2

22

2

2

2

1

1

0

0

0

000

0

0

0

0

0

0

1994 KHSAA FINAL RESULTS

GIRLS ALL-STATE

Manisha Patel Susan Bryant Angela Brooks Kelly-Marie Miller Jackie Trail Whitney Hammons Knox Central Caroline Kirk Katie Kerr Erin Eggers Jodi Stacy Kara Moloney Virginia Ruchka Allison Rowe Jenny Ditty Nikki Edwards Caroline Steele Abby Brazzell Dana Swann Caroline Pitt Amanda Harlow

Apollo Glasgow Male Male Reidland Henry Clay Henry Clay Collegiate Morgan Co. Notre Dame Mad. Central Russell Russell Lone Oak Lone Oak Lone Oak Lone Oak Sacred Heart Sacred Heart

21

1 <u>1971</u>

2

1013

2

10-1

here's

k

2

<u>k</u>___

<u>1014</u>

2

m

na na

<u>tro'</u>

<u>ei</u>

2

100

<u>b</u>____

T a. <u>10-4</u>

<u>n</u>

<u>b_</u>

<u>r /</u>

100

m


BOYS ALL-STATE

Ryan Holder Dunbar Kevin Moreman Elizabethtown Chris Hayden Henderson Co. Ben Schreiber Cov. Catholic Jarrett Lindon Montgomery Co. Lee Cundiff Jessamine Co. Tates Creek Daigo Numaga Tates Creek Genki Numaga Miller Brice KCD **Robby Robertson** Lone Oak Jeff McRae Triity Andy Moorman St. Xavier Auston Polston St. Xavier **Brad Hambrick** St. Xavier St. Xavier Clayton Hall

*Chosen by the KTCA

Boys' Team Scores 14 Madison Central Meade Co. 12 8 Pad. Tilghman Knott Co. Central 5 5 **Bowling Green** 5 North Hardin 5 5 Scott Co. Berea 5 Bethlehem 4 Butler 4 Butler Co. Harrodsburg 4 4 Lewis Co. З Middlesboro Paris 3 St. Camillus З Simon Kenton 3 Somerset 2 South Oldham 2 Western 2

GIRLS' SINGLES TENNIS



34 ≇ ATHLETE GIRLS' DOUBLES TENNIS

23

D

1

話し

11

d'

1

Party

Birthy David

12

<u>Li</u>

Ł

STA IN

检

1


Ľ

6

Ł

日本日

100



1

ş

≇ ATHLETE 35

BOYS' SINGLES TENNIS




1994 KHSAA FINAL RESULTS

36 ≝ATHLETE

2

5

BOYS' DOUBLE TENNIS



1994 KHSAA FINAL RESULTS



QUIET PLEASE

Tennis official Randy Coble surveys the action during the boys' final of the '94 Tennis Championships.

Annual Report

(Continued from Page 4)

A total of 3,015 officials registered with the Officials' Division of the Association as of June 13, 1994, and the number of approved and certified officials in each sport are as follows:

	REGISTERED	APPROVED	CERTIFIED	TOTAL
Baseball	292	195	165	652
Basketball	604	374	566	1544
Football	147	210	425	782
Soccer	154	94	86	334
Softball	245	169	56	470
Track & Field	58	2	2	62
Voileyball	56	40	27	123
Wrestling	27	4	7	38

Bus. Affairs Dir. Julian Tackett conducted 14 clinics in Football. Asst. Comm. Larry Boucher conducted 20 clinics in Basketball. Asst. Comm. Brigid DeVries conducted nine Track clinics and four volleyball clinics. Exec. Asst. Louis Stout conducted 10 baseball and softball clinics for officials and coaches.

The Board of Control and Staff of your Association are grateful for the cooperation the superintendents, principals, athletic directors and coaches have given us in running the programs of the Association.



LISTEN UP MEN L.V. McGinty gives instructions prior to the coin toss of Class 4A State Ecotball Final between Male and Shelb

L.V. McGinty gives instructions prior to the coin toss of the 1993 Class 4A State Football Final between Male and Shelby County. McGinty, who also works college football, lives in Paducah.



Y'ER OUTTA HERE

Home plate umpire Curtis Conn had the unenviable position of tossing Corbin coaches Willard Farris (center) and Randall Sawyers during the title game with PRP.

38 # ATHLETE

TRACK & FIELD

CLASS A GIRLS

Girls' 100 Meter High Hurdles

- 1. Adrienne Hundemer, Dayton, 14.70 *
- 2. Stacey Wikle, Bellevue, 15.00 3. Tori Tillman, Danville, 16.01

- 4. Kenyalta Starks, Providence, 16.18 5. Jennie Bell, Murray, 16.81 6. Latasha Alexander, Campbellsville, 16.95
- Girls' 100 Meter Dash
- 1. Shannon Horan, Bishop Brossart, 12.44
- 2. Terica Hathaway, Providence, 12.90

- Jatoya Keene, Bardstown, 12.98
 Amy Courtney, Hickman County, 13.00
 Nicki Schild, St. Henry, 13.09
 Erika Black, Kentucky Country Day, 13.11

Girls' 800 Meter Relay 1. Providence, 1:49.96

- Newport Central Catholic, 1:50.59 2
- Bishop Brossart, 1:51.66 3.
- 4. Russellville, 1:53.17
- 5. Evarts, 1:54.94
- 6. Harrodsburg, 1:55.61

- Girls' 1600 Meter Run 1. Christy Schmidt, Walton-Verona, 5:19.07 2. Mindy Martin, Walton-Verona, 5:23.31 3. Aubrey Durbin, S1. Mary, 5:32.18 Observed Science 5:22.5

 - 4. Hannah Jirak, Lexington Christian, 5:33.58
 - 5 Emily Lanier, Ballard Memorial, 5:37.59
- 6. Lea Issac, Fleming-Neon, 5:43.29

- Girls' 400 Meter Relay 1. Campbellsville, 52.69 2. Newport Central Catholic, 53.07
- 3. Russellville, 53.56
- 4. Dayton, 53.80
- 5. Evarts, 53.87
- 6. Caverna, 54.27

Girls' 400 Meter Dash

- 1. Adrienne Hundemer, Dayton, 0:58.63

- 2. Vickie Thies, Newport Catholic, 1:00.67 3. Michelle Chapman, Williamsburg, 1:01.00 4. Terica Hathaway, Providence, 1:01.50 5. Sara Robinson, St. Camillus, 1:04.50
- 6. Emaline Gray, Frankfort, 1:05.20

Girls' 300 Meter Low Hurdles

- 1. Adrienne Hunderner, Dayton, 45.94
- 2. Kenyatta Starks, Providence, 46.04
- 3. Tori Tillman, Danville, 47.24
- Jennie Bell, Murray, 49.81 4
- 5. Ashley Cawood, Harlan, 50.54
- 6. Amy Courtney, Hickman County, 51.14
- Girls' 800 Meter Run 1. Christy Schmidt, Walton-Verona, 2:20.64 2. Nicki Schild, St. Henry, 2:22.72 3. Sara Robinson, St. Camillus, 2:26.04

 - Tamela Hall, Providence, 2:26.99
 - 5 Kara Collins, Kentucky Country Day, 2:31.79
- 6. Belinda Byron, Trigg County, 2:32.02
- Girls' 200 Meter Dash
- 1. Shannon Horan, Bishop Brossart, 25.69
- 2
- Kenyalta Starks, Providence, 26.32 Erika Black, Kentucky Country Day, 26.71 Terica Hathaway, Providence, 26.86 Veronica Duka, Campbellsville, 27.13 3

- 6. Carman Caycee, Mayfield, 27.26

- Girls^{1,}3200 Meter Run 1. Mindy Martin, Walton-Verona, 12:06.50 2. Laura Bohannon, St. Mary, 12:29.55 3. Bonnie Olsen, Bellevue, 12:42.50 4. Melissa Fryer, Lexington Catholic, 12:43.37 5. Aubrey Durbin, St. Mary, 12:46.60 6. Loob Changen Dravides 155 45

 - 6. Leah Chapman, Providence, 12:55.45

PROVIDENCE LADY BULLDOG



Front Row: (L-R) Asst. Deborah Starks, Valarie Martin, Deana Martin, Terica Hathaway, Tamela H Second Row: Teresa Powell, Asst. Marilyn Hathaway, Melissa Gaither, Leah Chapman, Asst. Gr Hathaway, Celeste Hutcherson, Chequitta Brooks, Coach Darrell Hayes, Faith Curry, Wen-Hopson, Kenyatta Starks.

Girls' Class A Team Totals

Newport Central Catholic

Providence

Walton-Verona

Williamsburg

Bishop Brossart

St. Henry Campbellsville

Menifee County

Nicholas County

Hickman County

Lexington Catholic

Harrodsburg Lexington Christian

Ballard Memorial

Fleming-Neon

Trigg County

Bardstown

St. Camillus

Bethlehem

Bath County

Cordia

Murray

Evarts

Harlan

Pikeville

Caverna

Frankfort

Mayfield

Kentucky Country Day

Dayton

Bellevue

Danville

St. Mary Russellville 74 00

63.00

48.00

32.00

31.00

28.00 26.00

20.00

19.00

18.00 16.00

16.00

13.00

12.00 10.00

10.00

8.00

6.00

6.00

5.00

5.00

4.00

4.00

4.00

4.00

3.00

2.00

2.00

2.00

1.00

1.00

1.00

1.00

1.00

- Girls' 1600 Meter Relay 1. Dayton, 4:14.31 2. Newport Central Catholic, 4:15.78
- 3. Russellville, 4:18.35
- 4. Williamsburg, 4:20.38
- 5. Kentucky Country Day, 4:21.52 6. Providence, 4:23.92
- Girls' 3200 Meter Relay 1. Walton-Verona, 10:07.45
- 2. Kentucky Country Day, 10:08.82 3. St. Henry, 10:33.54 4. Bethlehem, 10:36.12

- 5. St. Mary, 10:40.19 6. Lexington Catholic, 10:44.15
- Girls' Shot Put
 - 1. Teresa Powell, Providence, 35'6.5
 - 2. Michelle Hopkins, Nicholas County, 33'.75
 - 3. Amanda Combs, Cordia, 32'8.75
 - 4 Candi Downs, Dayton, 31'6.25
 - 5. Kelli Napier, Harrodsburg, 31'.5
 - 6. Michelle Hamblin, Williamsburg, 30'10.75

Girls' Discus

3.

1. Michelle Hopkins, Nicholas County, 123'6

Girls' Long Jump 1. Jenni Nicholson, Williamsburg, 16'09.5 2. Tori Tillman, Darville, 16'09.25 Development 15'7

Kenyatta Starks, Providence, 16'6 Melissa McGowan, Bath County, 16'03.5

Gwen Crowe, Bardstown, 16'7

Girls' High Jump 1. Stacey Wikle, Bellevue, 5'4 2. Amy Baker, Dayton, 5'2 3. Jenni Nicholson, Williamsburg, 5'2 4. Kim Moses, Williamsburg, 4'10 5. Sarah Baird, Pikeville, 4'10

6. Melissa McGowan, Bath County, 4'10

1994 KHSAA FINAL RESULTS

6. Amy Baker, Dayton, 16'0.75

- Teresa Powell, Providence, 112'0 2
- Candi Downs, Dayton, 108'10 Jennifer Kiefer, Bellevue, 108'7
- 4 5. Susan Chandler, Menifee County, 103'1 6. Kelli Napier, Harrodsburg, 92'10

TRACK & FIELD

CLASS A BOYS

Boys' 110 Meter High Hurdles 1. Nathan Holbrook, Fairview, 15.60

- 2. Tony Randoll, Dayton, 15.64

- 3. Chris Rebholtz, Bishop Brossart, 16.11 4. Shante Baker, Harrodsburg, 16.21 5. Chris Allison, Nicholas County, 16.24 6. Jake Daniels, Lexington Catholic, 16.35

- Boys' 100 Meter Dash 1. Saliem Sanchez, Murray, 11.34 2. Craig Yeast, Harrodsburg, 11.40 3. Cedric Woolridge, Danville, 11.41 4. Lance Carr, Carroll County, 11.45
- 5. Derrick Russell, Trigg County, 11.61 6. Stephen Railley, Bardstown, 11.67

- 30ys' 1600 Meter Run 1. Houston Barber, Frankfort, 4:14.83* 2. Phil Robinson, Lexington Catholic, 4:24.51 3. Mike Stakelman, Bishop Brossart, 4:32.92
- Keith Combs, Cordia, 4:35.85
- 5. Russell Huffman, Danville, 4:39.06 6. David Hill, West Hopkins, 4:42.29
- Boys' 400 Meter Relay
- 1. Harrodsburg, 44.39 2. Danville, 44.64
- 3. Murray, 44.70
- 4. Bardstown, 44.77 5. Russellville, 45.14 6. Bellevue, 45.40

- Boys' 400 Meter Dash 1. Craig Yeast, Harrodsburg, 50.76
- 2. Reggie Boggs, Bardstown, 51.49 3. Shalman Radford, Trigg County, 51.56 4. Chris Crouch, Bath County, 51.66 5. Octavian Todd, Russellville, 51.86
- 6. Chris Cowger, Mayfield, 52.53

Boys' 300 Meter Int. Hurdles

- 1. Nathan Holbrook, Fairview, 40.66 2. Jerry Gore, Mayfield, 41.29 3. Shante Baker, Harrodsburg, 41.93 4. Tony Randoll, Dayton, 41.96

- 5. Chris Rebholtz, Bishop Brossart, 42.10
- 6. Jake Daniels, Lexington Catholic, 42.96

Boys' 800 Meter Run

- 1. Houston Barber, Frankfort, 1:59.30
- 2. Phil Robinson, Lexington Catholic, 2:01.91
- 3. Shawn Egan, St. Henry, 2:03.21 4. Dennis McDowell, Oneida Baptist, 2:06.81 5. B.J. Edgar, Dayton, 2:06.88

- 6. Sam Domergue, Trigg County, 2:07.55

Boys' 200 Meter Dash

- 1. Saliem Sanchez, Murray, 22.96
- 2. Craig Yeast, Harrodsburg, 23.16
- Tiant Ewing, Danville, 23, 19
 Derrick Russell, Trigg County, 23,36
 Reggie Boggs, Bardstown, 23,38
 Justin Brown, Paris, 23,69

- Boys' 3200 Meter Run
- 1. Houston Barber, Frankfort, 9:57.02 2. Ryan Smith, Walton-Verona, 10:15.64

- Shannon Menning, Dayton, 10:13.04
 Brent Willett, St. Mary, 10:33.23
 Bo Alexander, Hickman County, 10:36.46
 James Addison, Lee County, 10:41.07

Boys' 1600 Meter Relay

- 1. Danville, 3:27.91
- 2. Trigg County, 3:28.67 3. Dayton, 3:30.81 4. Russellville, 3:32.58 5. Frankfort, 3:33.75 6. Bellevue, 3:33.51

HARRODSBURG PIONEERS



Photo by David Coyle

Front Row: (L-R) Jeff Weldon, Craig Yeast, Jay Parks, Corey Smith, Derek Johnson. Standing: Coach Alvis Johnson, Andy Wilhite, Remont Mays, Lamont Owens, Dennis Johnson, Shawntae Baker, Asst. Terry Yeast.

Boys' High Jump 1. Andy Wilhite, Harrodsburg, 6'2 2. Justin West, Bellevue, 6'2

3. Aaron Jones, Bellevue, 6'2

Boys' Class A Team Totals Harrodsburg

Lexington Catholic

Bellevue

Danville

Dayton

Fairview

Murray Russellville

Bardstown

Mayfield

Trigg County

Bishop Brossart

Crittenden County

Walton-Verona

Carroll County

Providence

Ludlow

Cordia

St. Henry

Red Bird

Caverna

Paris West Hopkins

Lee County

Bath County

Garrard County Harlan

Oneida Baptist

St. Mary Fulton City Fulton County

Hickman County

Nicholas County

Menifee County

Frankfort

3. David Caldwell, Fairview, 6'2

Keith Morris, Russellville, 6'0

92 00

65.00 38.00

38.00

34.00

32.00

28.00

28.00 25.00 22.00

15.00

14.00

13.00

10.00

8.00

7.00

6.00 6.00 6.00

4.00

4.00

4.00

4.00

4.00 4.00 4.00

2.00 2.00 2.00

2.00 1.00

1.00

1.00

1.00

6. Ryan Woodford, Caverna, 6'0

- Boys' 3200 Meter Relay
- 1. Bellevue, 8:23.90 2. Dayton, 8:26.09 2
- 3 Danville, 8:30.70
- Lexington Catholic, 8:43.84
- 5. Murray, 8:43.92
- 6. Russellville, 8:46.75

Boys' Shot Put

- 1. Phil Stevenson, Bellevue, 50'5 2. Dennis Johnson, Harrodsburg, 48'6 3. Demetrius Powell, Providence, 48'05.75

- 4. Noal Asher, Harlan, 48;02.5 5. Kirk Barnett, Fulton County, 48'1.75
- 6. Greg Sons, Menifee County, 46'08.25

Boys' Discus

- 1. Phil Stevenson, Bellevue, 153'9
- 2. Brett Richardson, Lexington Catholic, 137'9 3
- Mike Caudill, Ludlow, 132'3 Gordon Crow, Garrard County, 131'3
- Nat Norris, Fairview, 129'4
- 6. Demetrius Powell, Providence, 128'8

Boys' Pole Vault

- 1. Aaron Jones, Bellevue, 13'6
- 2. Tony Pabst, Bellevue, 13' 3. Mike Stany, Frankfort, 12'6
- 4. Remont Mays, Harrodsburg, 11'6 5. Jeff Cull, Carroll County, 11'0
- 6. Ben Davis, Trigg County, 11'0

Boys' Triple Jump

- 1. Andy Wilhite, Harrodsburg, 45'6.75
- Shante Baker, Harrodsburg, 44'1.25 Octavian Todd, Russellville, 42'10.5 Jerry Gore, Mayfield, 42'6.5 Richard Clark, Lexington Catholic, 42'6 2

- 6. Aaron Jones, Bellevue, 42'2

1994 KHSAA FINAL RESULTS

6. Pat Hissong, Bellevue, 20'3.5

Boys' Long Jump 1. Jeremy Croft, Crittenden County, 22'10.75 2. Kenny Hunt, Russellville, 22'5 3. Andy Wilhite, Harrodsburg, 22'2.75 4. Jamas Messer, Red Bird, 21'2.75 5. Mancel Elam, Fulton County, 21'0.25 2. Pottier county, 21'0.25

40 [#] ATHLETE

TRACK & FIELD

RUSSELL RED DEVIL

40

Girls' Class AA Team Totals

44.00

41.00

34.00

32.00

26.00

24.00 24.00

22.00 21.00 20.00 15.00 14.00

14.00

12.00 11.00

11.00

10.00

10.00

10.00

10.00

10.00

10.00 9.00

8.00

8.00

7.00

6.00

6.00

4.00

4.00 4.00 3.00

3.00

2.00

2.00

.00

1.00

1.00

1.00

Russell

Fort Campbell Paducah Tilghman

Western Hills

Bourbon County

Powell County

Marion County

Caldwell County

Franklin-Simpson

Fleming County

LLoyd Memorial

Larue County Lloyd Memorial

McLean County Russell County

Edmonson County

Glasgow Morgan County Logan County Owensboro Catholic

Webster County

Hancock County

Mason County

Calloway County Harrison County

South Hopkins

East Carter

Betsy Layne

Newport

Belfry Monroe County

Lone Oak

West Carter

Hart County Mercer County

Warren East

Highlands

Ryle

Fort Knox

Front Row: (L-R) Karie Burch, Amy Galer, AMy Lauer, Mindy Asbury, Cari Campbell, Aimee Boh

Erin Back. Second Row: Amy Lochow, Coach Alice Leigh, Allison Wadkins, Melissa Gale, Ashle

CLASS AA GIRLS

Girls' 100 Meter High Hurdles

- 1. Aimee Bohn, Russell, 16.29 2. Amanda Bastin, Russell County, 16.32

- Tara Montgomery, Marion County, 16.32
 Tara Montgomery, Marion County, 16.39
 Holly May, Morgan County, 16.65
 Leslie Ford, Monroe County, 17.01
 Katie Boarman, Owensboro Catholic, 17.22

Girls' 100 Meter Dash

- 1. Jennifer Kimbrough, Franklin-Simpson, 13.05
- 2. Alicia Seabrooks, Marion County, 13.06
- 3. Nikki Bugg, Mercer County, 13.22

- 4. Kelly Cecil, Larue County, 13.23 5. Adrienne Setters, Ryle, 13.36 6. Rebecca Collinsworth, West Carter, 13.38

Girls' 800 Meter Relay

- 1. McLean County, 1:49.27

- 2. Fort Knox, 1:50.29 3. Caldwell County, 1:51.52 4. Harrison County, 1:51.55
- 5. Russell, 1:52.28 6. Mason County, 1:57.49

Girls' 1600 Meter Run

- 1. Jenny Koch, Western Hills, 5:19.68
- 2. Lauren Edwards, Warren East, 5:19.75
- 3. Marie Perry, Western Hills, 5:24.89
- 4. Christibeth Johnston, Hart County, 5:28.42
- 5 Karen Lutes, Harrison County, 5:43.38
- 6. Brandy Cecil, Hancock County, 5:43.89

- Girls' 400 Meter Relay 1. Paducah Tilghman, 51.38
- 2. Ryle, 52.33
- 3. Newport, 52.36
- 4. Fort Knox, 53.26
- 5. Marion County, 53.33
- 6. Russell, 54.39

Girls' 400 Meter Dash

- 1. Shekera Weston, Fort Campbell, 0:57.08

- 2. Chernale Pinner, Paducah Tilghman, 1:00.15 3. Katie Ticknor, East Carter, 1:00.69 4. Nikki Reed, Betsy Layne, 1:02.46 5. Rhonda Smith, Franklin-Simpson, 1:02.66
- 6. Amy Lochow, Russell, 1:02.86

Girls' 300 Meter Low Hurdles

- 1. Amanda Collinsworth, West Carter, 47.60

- Courtney McCoy, Calloway County, 48.37
 Marcisha Brazley, Fort Campbell, 48.63
 Jackie Ackman, Highlands, 49.34
 Amanda Bastin, Russell County, 49.35 6. Aimee Bohn, Russell, 49.44

Girls' 800 Meter Run

- 1. Ilene Kelly, LLoyd Memorial, 2:24.28

- 2. Marie Perry, Western Hills, 2:27.56 3. Tara Foltz, Caldwell County, 2:29.92 4. Tammy Southworth, Powell County, 2:30.85
- 5. Erin Fields, Fort Knox, 2:31.12
- 6. Amy Lauer, Russell, 2:31.22

Girls' 200 Meter Dash

- 1. Shekera Weston, Fort Campbell, 25.99
- 2. Ebony Gray, Caldwell County, 26.96 3. Nikki Bugg, Mercer County, 27.02
- 4. Alicia Seabrooks, Marion County, 27.29
- 5. Kelly Taylor, Mercer County, 27.43
- 6. Adrienne Setters, Ryle, 27.46

Girls' 3200 Meter Run

- 1. Christibeth Johnston, Hart County, 11:41.12 2. Jenny Koch, Western Hills, 12:03.54 3. Tammy Southworth, Powel! County, 12:20.36 4. Lauren Edwards, Warren East, 12:23.19
- 5
- Karen Lutes, Harrison County, 12:25.26
- 6. Carmen Patrick, Fort Campbell, 12:30.80

Girls' 1600 Meter Relay

1. Fort Campbell, 4:07.06 2. Paducah Tilghman, 4:07.93 3. Russell, 4:12.20

Mantle, Kat Lenfert, Asst. Anna Chaffin.

- 4. Lloyd Memorial, 4:14.10 5. Owensboro Catholic, 4:18.57
- 6. Highlands, 4:19.54

Girls' 3200 Meter Relay

- 1. Russell, 10:12.20
- 2. Fort Knox, 10:23.40
- 3. Lloyd Memorial, 10:28.61 4. Fort Campbell, 10:31.18 5. Warren East, 10:40.56 6. Hart County, 10:44.05

Girls' Shot Put

- 1. Malena Hall, Powell County, 35'11'
- 2. Robin Fryman, Bourbon County, 35'10.5"
 - Stephanie Eastwood, South Hopkins, 35'9.25"
- 3. 4.
- Patricia Parham, Fort Knox, 34'1.5' Sally Phillips, Logan County, 33'2" 5
- 6. Stephanie Dennison, Edmonson County, 33'.5"

Girls' Discus

Girls' Long Jump

4

- 1. Robin Fryman, Bourbon County, 125'4
- Stephanie Dennison, Edmonson County, 114'4 2.
- Shelby Whitaker, Bourbon County, 103'7
- 4. Malena Hall, Powell County, 101'7
- 5. Martina Martin, Marion County, 100'6

Ashley Mantle, Russell, 16'2.25

5. Tiffany Runyon, Belfry, 15'11 6. Shae Houser, Lone Oak, 15'8.75

Girls' High Jump 1. Janet Crawford, Fleming County, 5'3

3. Beth Broering, Highlands, 5'0 4. Melanie Croley, Glasgow, 4'10 5. Laura Ralston, Webster County, 4'10

1994 KHSAA FINAL RESULTS

Karie Burch, Russell, 5'0

6. Amy Blake, Logan County, 4'10

6. Stephanie Eastwood, South Hopkins, 95'10

Rebecca Collinsworth, West Carter, 17'10.25
 Miranda Martin, Paducah Tilghman, 16'8.25
 Kelly Cecil, Larue County, 16'7.5

TRACK & FIELD

CLASS AA BOYS

Boys' 110 Meter High Hurdles

- 1. Jeremy Lewis, Fleming County, 15.25 2. Dwight Holder, Franklin-Simpson, 15.52
- Sam Anderson, Fort Campbell, 15.55
 Tony Salvange, Covington Catholic, 16.02
 Ryan Meyer, Highlands, 16.48
 John Wooten, Leslie County, 16.62

Boys' 100 Meter Dash

- 1. Terrell English, Paducah Tilghman, 11.23 2. Sam Anderson, Fort Campbell, 11.32
- 3. Dell McPeake, Elizabethtown, 11.42 4. Jason Bradley, Elizabethtown, 11.46 5. Jason Stacy, Belfry, 11.49 6. Augie Marks, Lloyd Memorial, 11.54

- Boys' 1600 Meter Run
- 1. Thomas Murley, Elizabethtown, 4:22.67
- 2. Robbie Hartman, Ryle, 4:33.44
- 3. Will Hodges, Green County, 4:35.85
- 4. Danny Wright, Morgan County, 4:36.12 5. Joey Tucker, Fort Campbell, 4:37.26 6. John Cales, Easl Carter, 4:40.69

Boys' 400 Meter Relay

- 1. Fort Knox, 43.62
- 2. Elizabethtown, 44.49
- 3. Russell, 45.29
- 4. Harrison County, 45.32 5. Franklin County, 46.17

Boys' 400 Meter Dash

- 1. Terrell English, Paducah Tilghman, 49.95 2. Thomas Brown, Fort Knox, 50.19
- 3. Augie Marks, Lloyd Memorial, 51.19
- 4. Michael Glaze, Fort Campbell, 51.49
- 5. Jonathan Whitlock, Boyle County, 51.62
- 6. William Grate, Fort Knox, 51.63

Boys' 300 Meter Int, Hurdles

- 1. Keoka Jackson, Paducah Tilghman, 39.37
- Dwight Holder, Franklin-Simpson, 39.71 2.
- 3. Bill Swimm, Russell, 40.57
- 4. Tony Salvange, Covington Catholic, 40.78 5. Ryan Meyer, Highlands, 41.21
- 6. Rudy Renfrow, Green County, 42.13

- Boys' 800 Meter Run 1. Wes Freeland, Elizabethtown, 1:56.95 2. Brennan Calvert, Covington Catholic, 1:58.79 50.000 Sector Sec
 - Jamie Southerland, Butler County, 2:00.50 Robbie Hartman, Ryle, 2:02.73 3.
 - 4.
 - Ricky Steele, Anderson County, 2:02.80
 - 6. Kevin Stumbo, Allen Central, 2:04.23

Boys' 200 Meter Dash

- 1. Joshua Ellis, Paducah Tilghman, 22.28 2. Augie Marks, Lloyd Memorial, 22.36 3. Jason Bradley, Elizabethtown, 22.71

- 4. Tiant Young, Paducah Tilghman, 22.91 5. Carl Bunce, Bourbon County, 23.06
- 6. Scoll Slockton, Elizabethtown, 23.26
- Boys' 3200 Meter Run
- 1. Thomas Murley, Elizabethtown, 9:39.53 2. Pete Lockwood, Pendleton County, 9:51.64 3. Joey Tucker, Fort Campbell, 10:00.28 4. Danny Wright, Morgan County, 10:00.35 5. Adam Cross, Allen Co.-Scottsville, 10:05.79
- 6. Will Hodges, Green County, 10:13.76

- Boys' 1600 Meter Relay 1. Paducah Tilghman, 3:26.45
 - Fort Campbell, 3:29.92
 - 3. Covington Catholic, 3:30.15 4. Highlands, 3:31.69 5. Elizabethlown, 3:34.79

 - 6. Fort Knox, 3:36.09

ELIZABETHTOWN PANTHERS



Front Row: (L-R) Todd Felker, LaSteven Cleaver, Justin Whalen, Joey Hurley, Scott Stockton, Jason Bradely. Second Row: Asst. Tim Hinkle, Coach James Haire, Wes Freeland, Luke Padgett, Thomas Murley, Noppy Nofsinger, Nathan McCurry, Dell McPeake, Asst. Adam Lindsey.

Boys' High Jump

1. Gabe Bostic, Fort Knox, 6'6

Boys' Class AA Team Totals

Élizabethtown

Fort Campbell

Harrison County

Covington Catholic

Anderson County

Franklin-Simpson

Marion County

Webster County

Lloyd Memorial

Fleming County

Madison Southern

Bourbon County Pendleton County

Green County

Morgan County

Butler County

Mercer County

Russell County

Franklin County

Mason County

Shelby Valley Allen Central

Leslie County

East Carter

Belfry Boyle County

Allen County-Scottsville Breathitt County

Highlands

Fort Knox

Russell

Ryle

Paducah Tilghman

Jute Belle, Marion County, 6'4

4. Andrew Amicarelli, Russell, 6'2

5. Chris Roberts, Shelby Valley, 6'0

3. Eddie Perdue, Webster County, 6'2

6. Brian Alderman, Fleming County, 5'10

6. Rob Bradshaw, Anderson County, 5'10

85.00

66.00

47.00

42.00

38.00

26.00 22.50 22.00

16.00

16.00

16.00

15.00

14.50 12.00

10.00

9.00

9.00

8.00

8.00

8.00

6.00

6.00

4.00 4.00

3.00 2.00

2.00

2.00

2.00

1.00

1.00

1.00

- Boys' 3200 Meter Relay
- 1. Elizabethtown, 8:16.28
- Paducah Tilghman, 8:21.47
- 3. Fort Knox, 8:25.49
- 4. Fort Campbell, 8:26.65
- 5. Allen County-Scottsville, 8:35.73
- 6. Pendleton County, 8:38.93

Boys' Shot Put

- 1. Jerry Ingram, Harrison County, 55'8.75 2. Jonas Hill, Madison Southern, 48'0.5
- Chris Stone, Harrison County, 45'5 3
- Nathan Mayes, Fort Knox, 45'4.5
- Chris Causey, Madison Southern, 45'1.5
- 6. Henry Trammel, Mason County, 43'1.5

Boys' Discus

- 1. Ryan Hill, Webster County, 157'4
- Jerry Ingram, Harrison County, 157'3
- Billy Moore, Mercer County, 149'10

- 4. Robbie Miller, Fleming County, 134'10 5. Mike Lutz, Covington Catholic, 133'6 6. Harold Stanelle, Russell County, 131'4

Boys' Pole Vault

Boys' Long Jump

- 1. Kevin Case, Harrison County, 12'6 2. Steven Wade, Bourbon County, 12'
- 2
- Tim O'Hare, Marion County, 12
- Greg Taylor, Anderson County, 11'6 David Wieber, Fort Knox, 11'6 5 6. Frank Jackson, Fort Campbell, 11'0

Boys' Triple Jump 1. Dell McPeake, Elizabethlown, 44'4 2. Derrick Tate, Fort Campbell, 44'3.75 3. Rob Bradshaw, Anderson County, 43'7 400

6. Quiton Jackson, Mason County, 41'6

3. Andrew Amicarelli, Russell, 20'8.5 Matt Sharp, Breathitt County, 20'4.75

5. Dale Slusser, Russell County, 19'11 6. Corey Crume, Marion County, 19'8.5

Tim Harmon, Paducah Tilghman, 43'2

1. Rob Bradshaw, Anderson County, 21'4.25 2. Dell McPeake, Elizabethtown, 21'4.25

1994 KHSAA FINAL RESULTS


Matt Hollenkamp, Covington Catholic, 41'7

42 ≝ ATHLETE

TRACK & FIELD

CLASS AAA GIRLS

VALLEY LADY VIKING



Girls' 100 Meter High Hurdles

- 1. Teneska Blakey, Valley, 14.75
- 2. Shonna Johnson, Valley, 15.12 3. Molisa Morgan, Henry Clay, 15.15 4. Michelle Williams, Paul Dunbar, 15.32
- 5. Angela Mula, Eastern, 15.89
- 6. Marna Moore, North Hardin, 15.99

Girls' 100 Meter Dash

- 1. Teneska Blakey, Valley, 12.44
- 2. Zanae Humphries, Hopkinsville, 12.58
- 3. Tamika Townsend, Eastern, 12.75
- Maeghen Ramser, Assumption, 12.83 Rokania Downing, Henry Clay, 12.96
- 6. D.J. Wicks, Central, 13.08

Girls' 800 Meter Relay

- 1. Henry Clay, 1:44.37 2. Paul Dunbar, 1:45.73
- 3. Valley, 1:46.17
- 4. Eastern, 1:46.30
- 5. Henderson County, 1:50.21
- 6. Daviess County, 1:50.41

Girls' 1600 Meter Run

- 1. Catoyia Brown, Owensboro, 5:20.64
- 2. Collen Guy, Sacred Heart, 5:25.91 3. Anna Ryan, Scott, 5:26.18
- 4. Brookley Longworth, Henderson Co., 5:26.92
- 5. Kim Shoemaker, G.R. Clark, 5:28.62
- 6. Pam Barnes, Greenwood, 5:32.35

Girls' 400 Meter Relay

- 1. Valley, 50.45 2. Male, 50.58
- 3. Southern, 50.85
- 4. Paul Dunbar, 51.07
- 5. Lafayette, 51.51
- 6. Bowling Green, 52.71

Girls' 400 Meter Dash

- 1. Tamika Townsend, Eastern, 0:57.49
- 2. Kyra Elzy, Oldham County, 0:58.49
- 3. Anna Adams, Daviess County, 0:58.96
- Rebecca Gronolle, Assumption, 1:00.13
 Holly Wilder, South Laurel, 1:01.83
- 6. Patty Hughes, Woodford County, 1:02.10

Girls' 300 Meter Low Hurdles

- 1. Teneska Blakey, Valley, 43.96
- 2. Molisa Morgan, Henry Clay, 44.97
- 3. Rebecca White, Scott County, 46.73
- 4. Michelle Yeager, Waggener, 46.93
- 5. Angela Mula, Eastern, 47.70
- 6. Erica Hodges, Bell County, 48.94

Girls' 800 Meter Run

- 1. Anna Adams, Daviess County, 2:20.81 2. Della Watson, Greenwood, 2:24.54

- Dena Watson, Greenwood, 2:24.54
 Angie Glass, Barren County, 2:24.91
 Laura DeMaria, Boone County, 2:25.34
 Mandy Jones, Pulaski County, 2:26.91
 Ginny Webb, Greenup County, 2:28.75

Girls' 200 Meter Dash

- 1. Teneska Blakey, Valley, 25.26

- 2. Sumayya Rashid, Henry Clay, 25.52 3. Tamika Townsend, Eastern, 25.83 4. Zanae Humphries, Hopkinsville, 26.00 5. Michelle Williams, Paul Dunbar, 26.53
- 6. Whyndii Burke, Valley, 26.73

Girls' 3200 Meter Run

- 1. Anna Ryan, Scott, 11:56.69
- 2. Kim Shoemaker, G.R. Clark, 12:05.07
- 3. Nicole Yosmali, Lafayette, 12:10.94 4. Amy Fraze, Sacred Heart, 12:14.01
- 5. Magan Hunter, Henderson County, 12:15.48 6. Christy Helton, Campbell County, 12:21.89



Tiya Thomas, Shavonda Johnson, Elsia Clay, Tamara Dues, Principal Terry Shinkle. Back Rov Coach Chico Underwood, Asst. Bianca Graves, Asst. Desaintus McClain, Gina Leach, Laresh Logan, Jamila Underwood, Weyndii Burke.

Girls' Class AAA Team Totals

83.00

52.00

40.00

28.00

26.00

20.00

19.00 18.00

17.00

16.00

14.00

10.00

10.00

10.00

10.00

9.00

9.00

9.00

8.00

8.00

8.00

7.00

7.00 6.00 6.00

6.00

6.00

4.00 4.00

4.00

4.00 4.00 3.00 2.00 2.00

2.00

2.00

1.00

1.00

1.00

Valley Henry Clay

Paul Dunbar

Bryan Station

Hopkinsville

Assumption

Barren County

Owensboro Pulaski County

Greenwood

Oldham County

Woodford County

Henderson County

Jessamine County

Greenup County Boone County

Scott County

Central Hardin

North Hardin

South Oldham Waggener Campbell County

Grayson County Notre Dame

Paul Blazer South Laurel

Bell County

Bowling Green

Knox Central

Southern Boyd County

Madisonville-N. Hopkins

George Rogers Clark

Scott

Male

Central

Lafayette

Daviess County

Eastern Sacred Heart

Girls' 1600 Meter Relay

- 1. Valley, 4:06.26
 - 2. Woodford County, 4:07.69
 - 3. Lafayette, 4:09.66
 - 4. Central Hardin, 4:13.10
 - 5. Daviess County, 4:13.15 6. Assumption, 4:13.60

Girls' 3200 Meter Relay

- 1. Sacred Heart, 9:55.65
- 2. Pulaski County, 9:58.09
- Central, 10:06.63 з
- 4. Boyd County, 10:10.07 5. Notre Dame, 10:12.80
- 6. Oldham County, 10:12.79

Girls' Shot Put

- 1. Carla Prewitt, Bryan Station, 43'7.25
- 2. Renee Taylor, Jessamine County, 37'5.5 3. Kristen Davis, Sacred Heart, 35'9.25
- Jennifer Gross, Barren County, 35'2.25
- Kim Marsh, Paul Blazer, 34'4.75
- 6. Ruth Murphy, Boone County, 32'3

Girls' Discus

Girls' Long Jump

Girls' High Jump

- 1. Carla Prewitt, Bryan Station, 129'2
- Shelly Fister, Paul Dunbar, 126'0
 Kari Easter, Greenup County, 116'4
 Elame Russell, Assumption, 102'10
 DeShea Brock, Grayson County, 101'4
- 6. Katie Rawlings, North Hardin, 98'9

1. Sumayya Rashid, Henry Clay, 18'3.75

Maeghen Ramsey, Assumption, 15'11
 Takiah Cooper, North Hardin, 15'10.5

6. Robin Pugh, Boone County, 15'5.25

1. Jaynetta Saunders, Eastern, 5'2

2. Molisa Morgan, Henry Clay, 5'0 3. Zanae Humphries, Hopkinsville, 5'0 4. Laura Webb, South Oldham, 4'10 5. Julie Neace, Campbell County, 4'10

6. Nola Jackson, Knox Central, 4'10

1994 KHSAA FINAL RESULTS

2. Shonna Johnson, Valley, 17'5 3. Michelle Fell, Madisonville-N. Hopkins, 16'8

TRACK & FIELD

CLASS AAA BOYS

- Bays' 110 Meter High Hurdles 1. Joey Stockton, North Hardin, 14.32 2. Tony Esters, Bryan Station, 14.59 3. Josh Smith, Pulaski Southwestern, 15.36
- 4. Mitch Randle, Eastern, 15.39 5. Jeff Sholly, Henderson County, 15.52
- 6. Calvin Gordon, North Hardin, 15.69

- Soys' 100 Meter Dash 1. Brian Raspberry, Male, 10.70 2. Rondel Menendez, Eastern, 10.99 3. Charlie Boggs, Scott County, 11.18 4. Chris Pointer, Male, 11.25 5. Reggie Bethel, Fairdale, 11.26 6. Speur Bedmend, Hense (Jey, 11.21)

- 6. Shawn Redmond, Henry Clay, 11.28

Boys' 1600 Meter Run

- Ryan Knight, Male, 4:19.83
 Josh Buffolino, Shelby County, 4:20.73
 Charlie Moore, Daviess County, 4:21.23
 Jim Garnett, Christian County, 4:24.33
 Aaron Harbolt, DeSales, 4:30.11
- 6. Andy Dobelstein, Atherton, 4:31.47

Boys' 400 Meter Relay 1. Male, 42.92

- 2. Henderson County, 43.75
- 3. Henry Clay, 44.15 4. Shawnee, 44.16 5. Eastern, 44.45

- 6. Campbell County, 44.65

Boys' 400 Meter Dash

- 1. Mark Miller, Male, 48.11
- 2. Wendill Childs, Bryan Station, 48.98
- 3. Parrish Snardon, Iroquois, 49.18
- Rondel Menendez, Eastern, 49.45
 Mike Northington, Henderson County, 50.88
 Jacob Keown, Mad.-N. Hopkins, 51.01

Boys' 300 Meter Int. Hurdles

- 1. Joey Stockton, North Hardin, 38.72
- 2. Tony Esters, Bryan Station, 39.76

- 3. Robin Handley, Owensboro, 40.06 4. Jeff Sholly, Henderson County, 41.15 5. Jack Jacobs, DuPont Manual, 41.42
- 6. Josh Smith, Pulaski Southwestern, 42.10

Boys' 800 Meter Run

- 1. Jim Hahn, Meade County, 1:58.20 2. Shaka Davis, Atherton, 1:58.46

- Aaron Harbolt, DeSales, 1:58.50
 Tormy Noel, Male, 1:59.20
 Josh Buffolino, Shelby County, 2:00.06
 Chris Preston, Paul Dunbar, 2:00.53

- Boys' 200 Meter Dash 1. Brian Raspberry, Male, 21.81 2. Rondel Menendez, Eastern, 21.94 3. Wendill Childs, Bryan Station, 21.98 4. Parrish Snardon, Iroquois, 22.02 5. Physical Research (1999) (2005)
- 5. Shawn Redmond, Henry Clay, 22.55
- 6. Chris Pointer, Male, 22.68

- Boys' 3200 Meter Run 1. Ryan Knight, Male, 9:36.27 2. Charlie Moore, Daviess County, 9:36.84 3. Bryan Purvis, Buller, 9:49.08

- 4. Jon Erikson, Daviess County, 9:55.06 5. Mike Luke, Trinity (Louisville), 9:56.19 6. Brian Lilly, Holy Cross (Louisville), 10:01.16

- Soys' 1600 Meter Relay 1. Male, 3:24,37 2. Henderson County, 3:27.51 3. Lafayette, 3:28,28 4. Seneca, 3:28,68 5. Compted County, 3:29,01

- 5. Campbell County, 3:29.01
- 6. Dixie Heights, 3:33.65

MALE BULLDOGS



Front Row: (L-R) Jason Bigg, Aaron High, Ryan Knight, Mark Miller, Ryan Bigg, Mike Newman, Ben Meggett. Second Row: Asst. Harold Hill, Michael Hambreck, Coach Jim Bartman, Brian Rasberry, Chris Pointer, Antonio Brewer, Thomas Marshall, Thomas Noel, Tony Driver.

Boys' High Jump

Male

Eastern

Atherton

Apollo

Iroquois Meade County

Seneca Henry Clay

DeSales

Butler

Scott

Fairdale Greenup County

Valley Grayson County

Lafayette Owensboro

Scott County

Boone County

Dixie Heights

Simon Kenton Trinity (Louisville)

Holy Cross (Louisville)

Christian County Shawnee

Campbell County

DuPont Manual

Marshall County

Warren Central

Pulaski Southwestern

Jessamine County

Greenwood

1. Pat Farnan, SI Xavier, 6'11 *

4. Robert Hall, Boone County, 6'4 5. Mike Kemper, Valley, 6'2 6. Josh Long, Dixie Heights, 6'2

89.00

44.00

42.00

36.00

32.00

30.00 24.00

19.00

17.00

13.00

12.00

11.00

10.00

10.00

10.00

9.00

8.00

8.00

8.00

8.00

8.00

7.00

6.00

6.00 6.00

6.00 4.00

4.00 4.00 3.00

3.00 2.00

2.00

2.00 2.00 2.00 2.00

1.00

2. Shaka Davis, Atherton, 6'6

3. Teryl Means, Eastern, 6'6

Boys' Class AAA Team Totals

Henderson County

North Hardin

Bryan Station St Xavier

Shelby County

Paul Dunbar

Tates Creek

Madisonville-N. Hopkins

Daviess County

Boys' 3200 Meter Relay

- 1. Male, 8:03.54
- 2. Marshall County, 8:04.21
- 3. Daviess County, 8:09.75
- 4. Shelby County, 8:12.05
- 5. St Xavier, 8:16.39 6. North Hardin, 8:16.55

Boys' Shot Put

- 1. Derrick Wells, Mad.-N. Hopkins, 50'2.75
- Cornelius Allen, Greenwood, 49'4
- 3. Dan Ebelen, Tates Creek, 47'11.5
- 4. Parvin Greene, Henderson County, 47'9 5. Jason Taylor, Shelby County, 47'8.5 6. Shad Wilson, Paul Dunbar, 46'9.75

Boys' Discus

- 1. Tallie Adams, Paul Dunbar, 147'5
- 2. Mark Book, Henderson County, 145'3
- 3. Derrick Jackson, DuPont Manual, 141'4
- 4. Tyrone Hopson, Daviess County, 139'11 5. David Funke, Simon Kenton, 137'1
- 6. Jason Hundley, Shelby County, 131'7

Boys' Pole Vault

- 1. Andy Knight, Apollo, 14'6
- 2. Jason Wilgus, Daviess County, 14
- 3. Jimmy McKinney, Jessamine County, 14'6

. Cortez Metcalfe, Warren Central, 44'0.5 . Demario Jones, Tates Creek, 43'9

4. Derrick White, Henderson County, 43'2.5

Julian Beaumont, Atherton, 43'0.75

Boys' Long Jump 1. Joey Stockton, North Hardin, 23'6 2. Tony Woods, St Xavier, 23'3 3. Jerold Borden, Seneca, 22'4.5 4. Derrick White, Henderson County, 22'.5 5. Los Jourth, 24'.5 75

5. Lee Troxler, Greenup County, 21'6.75

1994 KHSAA FINAL RESULTS

6. Charlie Boggs, Scott, 21'3.25

6. Brannon Long, Paul Dunbar, 43'0

4. Kevin Murphy, St Xavier, 13' 5. Tim Ransom, Scott, 12'

6. Chad Gibson, Grayson County, 12'

Boys' Triple Jump 1. Joey Stockton, North Hardin, 45'9

44 #ATHLETE

VOLLEYBALL

October 29-30, 1993 • Fairdale High School

ASSUMPTION ROCKETS



Photo by Tim Porce

Front Row: (L-R) Kelley Cecil, Ann Marie Gary, Jennifer Grubbs, Stacey Sullivan, Chrissy Preston. Second Row: Kathleen Flynn, Mgr. Kathy Bauer, Jessica Rothgerber, Melissa Starck, Amy Haury. Third Row: Katie Graham, Anne Kordes, Lauren Carney, Annie Filley, Carrie Urton. Back Row:Asst. Dan Palmer, Asst. Rick Nold, Coach Ron Kordes.

1993 VOLLEYBALL TOURNAMENT RESULTS

First Round

Lou. Holy Cross def. St. Henry (15-12, 15-10) Presentation def. Boone Co. (15-10, 15-7) Notre Dame def. Butler (15-8, 15-10) Sacred Heart def. Scott Co. (15-1, 15-3)

Quarterfinals

Holy Cross def. Woodford Co. (15-7, 15-10) Assumption def. Presentation (15-2, 15-3) Notre Dame def. Mercy (15-8, 18-16) Sacred Heart def. Highlands (15-11, 10-15, 15-12)

Semifinals

Assumption def. HolyCross (15-11, 15-8) Sacred Heart def. Notre Dame (15-6, 15-8)

Championship

Assumption def. Sacred Heart (15-9, 15-5)

1993 ALL-TOURNAMENT TEAM

Anne Kordes(MVP)) Assumption
Annie Filley	Assumption
Lindsey Tucker	Holy Cross
Nicole Grimes	Holy Cross
Lauren Mackey	Sacred Heart
Kim Carpenter	Sacred Heart
Becky Tenkman	Notre Dame
Molly Donovan	Notre Dame
Marisa Brickley	Mercy
Megan Arnzen	Highlands
Becky Wahl	Presentation
Stephanie Powers	Woodford Co.

WRESTLING

February 18-19, 1994 • Atherton High School • Louisville, Kentucky

SHELDON CLARK CARDINALS



Photo by Tim Porco

Front Row: (L-R) Jason Denkins, Bruce Stepp, Steve Jude, Coach Jim Matney. Second Row: Anthony Preece, Dax Harris, Matt Stepp, Jason Smith. Third Row: Principal A.J. Haney, Toney Bowen, Eric Jewell, McKinnley Stepp, Archie Stepp, Coach Simpkins, Jason Stepp, Coach Trado.

1994 TEAM RESULTS

174.5 132.0 125.0 88.0 88.0 85.0 79.0

68.0 67.5 54.0 53.5 50.0 39.0 39.0 39.0 39.0 32.0 27.0 26.5 26.0 24.0 24.0 17.5 17.0

16.5 14.0 11.0


10.0

8.0 7.0 6.0 5.0 5.0

4.0 3.0 3.0 2.0 2.0 2.0 2.0 2.0

1.0

1	Sheldon Clark
	Woodford County
2 3 4 5 6 7	Christian County
3	
4	Hopkinsville
5	St. Xavier
6	Union County
7	Simon Kenton
8	Campbell County
g	Eastern
10	Henry Clay
11	Louisville Collegiate
12	Scott
13	Conner
14	Trinity
15	Central Hardin
16	Tates Creek
17	Fern Creek
18	South Oldham
19	
20	Oldham County
	Danville
21	Western
22	Seneca
23	Valley
24	Harrison County
25	Dixie Heights
26	Fairdale
27	Oneida Baptist
28	Franklin County
29	Fort Knox
30	Ryle
31	Paul Blazer
32	Pleasure Ridge Park
33	Wayne County
34	Holmes
35	Jeffersontown
36	Waggener
37	Boone County
38	Lafayette
39	LaRue County
40	North Hardin
41	Southern
42	Fort Campbell
72	ron campuen



1994 OUTSTANDING WRESTLER

Sheldon Clark's Bruce Stepp accepts congratulations from tournament official Jack Cline after winning the award. Stepp won the heavyweight class in 1994 after winning the 189-class in 1993.

46 # ATHLETE

WRESTLING



Tim Porco Photo by

1994 INDIVIDUAL CHAMPIONS

Front Row: (L-R) Brandon Wilkens (130 - Campbell Co.), Mike Lee (140 - Simon Kenton), Tom Cibull (125 - Tates Creek), Greg Woodring (119 - Union Co.), Grady Peterson (112 - Christian Co.), Jason Talbott (103 - Oldham Co.). Back Row: Steve Kaiser (145 - Simon Kenton), Don Blevins (152 - Fern Creek), Tim Lawson (135 - Henry Clay), Desmond Wildford (171 - Christian Co.), Bruce Stepp (275 -Sheldon Clark). Not pictured: Jody Burke, Tendai Charasika.

103 Weight Class

- Jason Talbott Oldham County
- 2 Shaun Smith Christian County3 Tony Bowen Sheldon Clark
- 4 Josh White Campbell County
- 5 Ryan Schwartz Dixie Heights
- 6 Chris Valentine Woodford County

112 Weight Class

- 1 Grady Peterson Christian County
- 2 Erik Nohalty St. Xavier
- 3 Travis Culver Eastern
- Greg Cecil Caldwell County
- Jim Brady Western 5
- 6 Ryan McGuffin South Oldham

119 Weight Class

- 1 Greg Woodring Union County
- Joe Carr Woodford County 2
- 3 Kevin Delk - Conner
- 4 Conrad Wilmoski South Oldham
- 5 Billy Crooker Scott
- 6 Cedric Tisby Eastern

- <u>125 Weight Class</u> 1 Tom Cibull Tates Creek
- 2 Dax Harris Sheldon Clark
- 3 Brad Ervin Union County
- 4 Andrew Tinsley Caldwell County
 5 Kevin Murphy St. Xavier
 6 Donte Jordan Valley

130 Weight Class

- 1 Brandon Wilkens Campbell County
- 2 Kenny VonRoenn St. Xavier
- 3 Morgan Chapman Woodford County
- 4 Tim Russleburg Union County
- 5 Chris Howard Trinity
- 6 Chris Kenny Harrison County

135 Weight Class

- Tim Lawson Henry Clay
- No Medal Winner DQ
- 3 Cody Stewart Woodford County
- 4 Roy Kempf Central Hardin
- 5 Matt Lee Simon Kenton
- 6 William Lanier Seneca

140 Weight Class

- 1 Mike Lee Simon Kenton
- Jason Deskin Sheldon Clark 2
- 3 Darrell Smallwood - Central Hardin
- John Haubner Scott
- 5 Ian Horn - Woodford County
- 6 Matt French Trinity

145 Weight Class

- 1 Steve Kaiser Simon Kenton
- Rodney Hawkins Christian County
- Ronzale Piersey Eastern
- 4 Eric Jewell Sheldon Clark
- 5 Brian Perry Woodford County 6 Mike Butler Trinity

152 Weight Class

- 1 Don Blevins Fern Creek
- Frank Adams Christian County 2
- 3 Wesley Gray Caldwell County
- Matt Stepp Sheldon Clark 4
- 5 Hans Hagen Campbell County
- 6 Cardell Merritt Hopkinsville

160 Weight Class

- Tendai Charasika St. Xavier
- Archie Stepp Sheldon Clark
- T.J. Iverson Hopkinsville
- Tony Gerald Eastern 4
- Jeremy Arnold Woodford County 5
- Rick McLain Franklin County 6

1994 KHSAA FINAL RESULTS

171 Weight Class

- Desmond Wilford Christian County
- George Birk Henry Clay 2
- 3 Miguel Merritt Hopkinsville
- 4 David Costello Woodford County
- 5 Steve Jude Sheldon Clark
- 6 Brad King Trinity

189 Weight Class

- Jody Burke Christian County
- 2 McKinley Stepp Sheldon Clark
- 3 Livingston Merritt Hopkinsville
- Junior Brown Union County
- 5 David Ketcham Scott
- 6 Tony Staats Oneida Baptist


- 275 Weight Class 1 Bruce Stepp Sheldon Clark 2 Eric Grubbs Hopkinsville
- 3 David Morris Conner
- 4 Josh Campbell Woodford County
- 5 Steve Tharp Simon Kenton 6 Chad Alvey Fairdale



SHAKE UP A FEVE EARHWORMS.

Land Shark.

Land Shark High.



RM Style Gym Mat Our most popular model. Constructed in, and folds in, two foot panels; one and three eights inch filled of prime Cross-Link polyethylene; uses 1 1/2" velcro attached at each end. These mats can be shipped UPS at once in Blue color, other color available but at extra charge.

472121 RM 4' X 6' \$107.00 472221 RM 4' X 8' \$133.00 (Most popular size). 472321 RM 5' X 10' \$199.00

233 WEST MAIN STREET GLASGOW, KY 42141-0498 WATS 1-800-274-4373 FAX (502) 651-5287 PHONE (502) 651-5143

EASTERN KENTUCKY UNIV

RICHMOND, KY 40475

CRABBE LIBRARY CENTRAL SERIALS



Kentucky High School Athletic Association 2280 Executive Drive Lexington, Kentucky 40505

)

Non-Profit Org US Postage PAID Richmond KY Permit No. 108